Arizona Department Of Insurance

2010/2011 Annual Report



Janice K. Brewer Governor

Christina Urias Director of Insurance

Printed copies of this report are restricted in accordance with A.R.S. § 41-4153. This report is available on the Department of Insurance website (www.azinsurance.gov).

Please contact our Americans with Disabilities Act (ADA) Coordinator at (602) 364-3100 if you need reasonable accommodations due to a disability or handicap with regard to this publication or other services of this Department. Requests should be made as early as possible to allow reasonable time to make necessary arrangements or procure materials in an alternate format.

Arizona Department of Insurance 2010/2011^{*} Annual Report

Christina Urias Director of Insurance

to

Janice K. Brewer Governor and

Members of the Arizona Legislature

Arizona Department of Insurance 2910 North 44th Street, Suite 210 Phoenix, Arizona 85018 (602) 364-3100

The information in this report is in the public domain and may be reprinted without permission.

* To provide the public with the most up-to-date information about the Department of Insurance and the domestic insurance industry, this report contains the most current, complete data available, which in some cases is for Calendar Year 2010 and in others is for Fiscal Year 2011 (7/01/10 through 6/30/11). Generally, data concerning the Department's licensees is reported for Calendar Year 2010, while data relating to the Department's operations is reported for Fiscal Year 2011. Exceptions are noted.

TABLE OF CONTENTS

Directory1
Message from the Director of Insurance2
Strategic Plan Summary
Division Reports/Organization Chart4
Director's Office6
Consumer Affairs7
Health Care Appeals9
Licensing11
Business Services14
Financial Affairs15
Property and Casualty17
Life and Health20
Investigations Division22
Fraud Unit/AES Statistics
Market Oversight Division
Guaranty Funds25
Receivership
Captive Insurance
Public Information Resources
Internet Resources
Laws and Policy
2009 and 2010 Legislation
2009 Regulatory Bulletins37
Fiscal Reports
General Fund Revenues40
Operating Expenditures41
Insurance Professionals and Insurers Authorized in Arizona42
Summary of Insurance Professionals44
Synopsis of Annual Statements45
Insurers Authorized in Arizona47
Top 25 Authorized Premium Writers for Select Lines of Business
Insurers That Ceased Arizona Business Activity116
Receivership Activity120
Qualified Surplus Lines Insurers

DIRECTORY

Arizona Department of Insurance 2910 North 44th Street, Suite 210 ~ Phoenix, Arizona 85018 www.azinsurance.gov

Divisions	Sections	Phone Numbers	Facsimile Numbers
Director's Office		(602) 364-3471	(602) 364-3470
Administrative Services	Business Services Accounting, Taxes, Human Resources, and Purchasing	(602) 364-3100	(602) 364-2400
	Licensing licensing@azinsurance.gov	(602) 364-4457 (877) 660-0964	(602) 364-4460
Arizona Guaranty Funds 1110 W. Washington, Ste. 270 Phoenix, AZ 85007		(602) 364–3863	(602) 364-3872
Captive Insurance	captive@azinsurance.gov	(602) 364-4490	(602) 364-3989
Consumer Affairs	Consumer Services consumers @azinsurance.gov	(602) 364-2499 (800) 325-2548	(602) 364-2505
	Consumer Services—Spanish ayuda@azinsurance.gov	(602) 364-2977	(602) 364-2505
	Health Care Appeals	(602) 364-2399	(602) 364-2398
	Market Assistance consumers@azinsurance.gov	(602) 364-2496 (800) 544-9208	(602) 364-2505
	Market Oversight marketconduct@azinsurance.gov	(602) 364-4994	(602) 364-2505
Financial Affairs	Financial Examination, Financial Surveillance, and Special Insurance Markets	(602) 364-3999	(602) 364-3989
	Financial Compliance (Records, Trust Deposits)	(602) 364-3998	(602) 364-3989
Investigations	Fraud Unit and Administrative Enforcement investigations @azinsurance.gov	(602) 364-2140	(602) 912-8419
Life and Health	Rates and Forms, Utilization Review Agents, and Third Party Administrators lifehealth@azinsurance.gov	(602) 364-2393	(602) 364-2175
	Managed Care and Prepaid Dental Oversight, Provider Timely Pay providerinfo@azinsurance.gov	(602) 364-2394	(602) 364-2175
Property and Casualty	Rates and Forms, and Registration propcas @azinsurance.gov	(602) 364-3453	(602) 364-3989
Receivership		(602) 364-4495	(602) 364-4494

A Message from the **Director of Insurance**

Governor Brewer and Members of the Arizona Legislature:

I am pleased to provide this 2010/2011 Annual Report of

the Arizona Department of Insurance (ADOI). Financial solvency and consumer protection are the hallmark responsibilities of the Department of In calendar year 2010, the ADOI responded to over 6,000 Insurance. insurance complaints and helped Arizona consumers resolve insurance company disputes and recover over \$5 million in claim settlements and insurance transaction refunds.

The insurance industry is a large and integral part of Arizona's economy that provides thousands of jobs, generates hundreds of millions in premium taxes, contributes to research that improves the safety of our citizens, and delivers valuable services that keep businesses operating when a loss occurs. ADOI monitors the financial health of this vital industry to ensure that our insurance companies remain viable and financially solvent.

In 2010, the 1,828 insurance companies licensed in Arizona collectively wrote nearly \$24 *billion* in premium. ADOI regulates this industry with an increasingly modest budget that translates to approximately \$.55 cents per \$1,000 in premium written in Arizona. ADOI supports the economic development of the Arizona insurance industry by ensuring "speed to market" access of new insurance products and encouraging competition among insurers.

ADOI collects insurer fee and assessment revenues that reimburse the General Fund for the amount of its appropriation. In calendar year 2010, the ADOI collected and remitted over \$413 million in insurance premium tax revenues to the General Fund, and over \$28 million to fire fighter and public safety retirement funds.

A balanced approach to insurance regulation compels all insurance market stakeholders to work together to further our mutual goals: protect the interests of Arizona insurance consumers, while fostering the ethical and economic success of the insurance businesses in our state.

My sincere gratitude goes to Department staff for another year of commendable service to Arizona's insurance community.

Sincerely,

11-

Christina Urias **Director of Insurance**

2

Strategic Plan Summary

The mission of the Department of Insurance is to faithfully execute the state insurance laws in a manner that protects insurance consumers and encourages economic development.

The Department achieves its overall mission through accomplishing the missions of the following programs and subprograms.

PROGRAM / SUBPROGRAM	MISSION STATEMENT
Policy and Administration	To provide leadership, direction, coordination and support, enabling the agency to achieve its mission.
Solvency Regulation	To oversee and promote the ability of authorized insurers to perform their financial obligations under insurance policies.
Financial Condition and Soundness Oversight	To detect and deter insurer financial deficiencies and unsound practices as early as possible.
Insolvency Administration	To minimize the impact of insurer insolvencies on Arizona residents.
Consumer Support	To inform, assist and protect Arizona insurance consumers.
Consumer Information and Assistance	To make available and promote insurance-related information and assistance to enable Arizona consumers to make informed decisions, and to facilitate their receipt of benefits to which they are entitled.
Market Practices Oversight	To protect Arizona insurance consumers from unfair and illegal market practices and to oversee insurer compliance with Arizona laws that promote effective health service delivery systems.
Fraud Investigation and Deterrence	To deter, investigate, and facilitate conviction for insurance fraud.
Licensing	To render efficient, effective and quality insurance licensing services and to restrict license issuance and renewal to qualified candidates.
Professional Service Licensing	To render efficient, effective and quality licensing services to insurance producers and other insurance-related service providers and to restrict license issuance and renewal to qualified applicants.
Insurer Licensing	To render efficient, effective and quality licensing services to insurers and other insurance risk bearing entities and to restrict license issuance to qualified applicants.
Premium Tax Collections and Analysis	To fully collect, efficiently deposit and accurately forecast insurance premium tax revenues.
Captive Insurance	To provide a regulatory environment that enables development of the domestic captive insurance industry, and to oversee the soundness of domestic captive insurers.

Department of Insurance Division Reports



Director of Insurance

Financial Affairs Division

- Compliance Section
- Examination Section
- Surveillance Section
- Special Insurance Markets Section

Receivership Division

Insurance Guaranty Funds

- Life and Disability Insurance Guaranty Fund Board
- Property and Casualty Insurance Guaranty Fund Board

Captive Insurance Division

Administrative Services Division

- Accounting Section
- Insurance Tax Unit
- Business Services Section
- Licensing Section
 - Continuing Education Review Committee

Consumer Affairs Division

- Consumer Assistance Section
- Health Care Appeals Section
- Market Oversight
 - Market Analysis Section
 - Market Conduct Examination Section

Investigations Division

- Administrative Enforcement Section
- Insurance Fraud Unit

Property and Casualty Division

- Rates and Forms Section
 - Workers' Compensation Appeals Board
 - Insurance Consumer Advisory Board
- Registration Section

Life and Health Division

- Managed Care Section
- Forms Review Section
- Utilization Review / TPA Section

Information Services Division

OFFICE OF THE DIRECTOR

Christina Urias Director Gerrie Marks Deputy Director Scott Greenberg...... Chief Operating Officer Erin H. Klug Public Information Officer Mary Kosinski...... Executive Asst. Regulatory Affairs Margaret McClelland...... Rules Analyst Karlene Wenz Executive Asst. Policy Affairs

The mission of the Director's Office is to provide leadership, direction, coordination and support, enabling the Department to achieve its overall mission. The Director's Office:

- As a Cabinet level agency, advises and supports the Governor's Office
- Develops, recommends and implements insurance-related legislation
- Develops and promulgates appropriate rules, conducts five year rule reviews, and submits annual reports and substantive policy statements to the Governor's Regulatory Review Council
- Develops the agency's operational policies and coordinates and directs the activities of the agency's divisions
- Provides technical support and advice to state legislators and the U.S. Congressional delegation
- Participates as a member of the National Association of Insurance Commissioners
- Coordinates interaction with the agency's major constituencies, including consumers, licensees, industry, elected officials and the media
- Coordinates the agency's interaction with other state and federal agencies
- Coordinates and participates in task forces and advisory groups
- Oversees the administration of boards and other public bodies within the agency
- Oversees the preparation, publication and distribution of educational information to the public, including consumer oriented literature, statutorily required reports, and the agency web site
- Makes appearances and speeches before interested groups and participates in consumer outreach events
- Coordinates legal representation of the agency by the Attorney General's Office

Director's Office Highlights Fiscal Year 2011

- Coordinated the Department's activities in response to the federal The Patient Protection and Affordable Care Act passed on March 23, 2010.
- Participated in significant committee and task force activities at the National Association of Insurance Commissioners.
- Budget cuts continue to limit our consumer outreach efforts.
- Director's office staff assisted with operations in other Divisions, as time permitted.
- Renders ultimate decisions in administrative proceedings necessary to enforce and administer the Insurance Code
- Develops the Agency Operational Plan, Budget Request, Information Technology Plan, Business Continuity Plan, and Disaster Preparedness Plan
- Provides agency accounting, budgeting, payroll, personnel, facilities management, and risk management.

CONSUMER AFFAIRS DIVISION

Mary Butterfield	Assistant Director
Catherine O'Neil	Ombudsperson
Mary Kitterman	Market Assistance Manager
Susana Lesmeister	Health Care Appeals Manager

The mission of the Consumer Affairs Division is to assist, inform and protect Arizona insurance consumers. The Division is comprised of the Consumer Services and Health Care Appeals Sections. The Division provides a full range of consumer information and assistance in response to written, telephonic and walk-in requests, ranging from one-on-one assistance to individuals and businesses, to providing informative publications such as premium comparisons and insurer complaint ratios. The Division also assists with insurance-related education and outreach and helps Arizona businesses locate difficult to find liability insurance.

The Division received, investigated and responded to phone requests, e-mails and formal complaints from the Governor on behalf of her constituents on a wide range of insurance issues. Among other things, constituents needed assistance in getting immediate access to health care, staving off collections of unpaid medical bills that should have been paid by their health insurer, and resolving home and auto insurance claims. In other cases, constituents needed explanations of various insurance laws including the new federal Patient Protection and Affordable Care Act (PPACA). Many inquires relate to laws applicable to long-term care

insurance, insurers' ability to use credit in rating and underwriting auto and home insurance, and requirements governing insurers' investigation and settlement of insurance claims.

Enactment of the PPACA requires us to monitor federal laws and conduct research to provide training to our staff to enable them to respond to the many additional calls and inquiries from consumers and other interested parties. Training is ongoing because while some of the new laws were effective March 23, 2010, other laws, regulations and requirements are effective at various times over the next several years.

The Division also assisted federal and state elected officials with responses to

Consumer Affairs Highlights for Fiscal Year 2011

- Assisted in settlements and recoveries for Arizona consumers totaling \$5,296,024.57
- Answered 28,213 telephone inquiries
- Processed 6,157 written complaints
- Assisted 424 consumers in person at the Department
- Assisted 174 consumers in finding difficult-to-place commercial liability insurance coverage.

insurance questions from their constituents. The level of assistance provided depends upon the nature of the request. Our range of responses included verbal explanations to the elected official or staff on general insurance issues with a specific response to the consumer's questions, review of the regulatory and statutory issues with a written explanations of our findings, and full blown investigations with written responses to the elected officials and/or their constituents.

Consumer Services Section

The Consumer Services Section is the insurance consumer's main point of contact with the Department. Consumer Services personnel provide critical assistance to Arizona's insurance

consumers. They receive, investigate and resolve complaints and must be well versed in every kind of insurance including all state and federal programs such as AHCCCS (Medicaid) and Medicare. Complaints and inquiries may be about life insurance, annuities and disability as well as health insurance provided by HMOs and PPOs and various types of dental and vision plans. Complaints about automobile, homeowners, title insurance, property, worker's compensation, surplus lines and various types of commercial and liability insurance are also handled by the staff. Division personnel responded to over 28,213 phone calls, personally met with 424 members of the public, and handled 6,157 written complaints and requests for information and assistance regarding insurance-related problems. In fiscal year 2011, the Division assisted consumers in recovering more than \$5 million from insurance companies.

The Division continues to feel the effects of the budget reductions of 2009 when we eliminated 10 positions in the Consumer Affairs Division, which included closing our Tucson office. We had to reduce our phone service hours to increase the time staff has to work on complaint files. Each staff person now has an average caseload of nearly 300 complaints and this necessarily increases complaint processing time. Regrettably, this means Arizona consumers must wait longer to receive their complaint resolution (an average of 5 to 6 months for written complaints), which may include premium refunds, claim payments or reinstatement of essential insurance policies.

A severe hail storm in October 2010 generated an increase in calls and complaints as many businesses, autos and homes in the Phoenix area were damaged. Insurance companies reported more than 106,000 hail related homeowner claims as a result of the storm. The Wallow and Monument wildfires in May and June 2011, and the subsequent flooding, also increased the Division's workload.

The Division receives complaints from individuals covered by various Medicare programs and Medicare related insurance products. We must consider both federal and state laws when we resolve these complaints. The ADOI, along with the insurance departments of most other states, has a Memorandum of Understanding (MOU) with the federal Centers for Medicare & Medicaid Services (CMS). The MOU permits information sharing related to the financial status and complaints about health insurers that contract with CMS as well as the individuals who solicit and market health plans to Medicare beneficiaries in Arizona. ADOI forwarded CMS information about 67 complaints against Medicare health plans during FY 2011. CMS sends the Department information they receive about agents and sales representatives who market Medicare related products to Arizona residents.

The Health Care Appeals Section administers Arizona's health care appeals law which requires all health insurers to have a multi-tiered process in place through which consumers may appeal insurer claim denials or denials of services, either on an expedited or standard basis including the right to an external independent review. The new federal laws (PPACA) include a requirement that all health insurers provide the right to request an external independent review of denied claims or services. Certain provisions of PPACA conflict with existing Arizona laws that have been in place since 1997. The Division worked with the US Dept of Health & Human Services (HHS) to assure that the State of Arizona maintains it authority to oversee the External Independent Review Program. On July 29, 2011 HHS notified the Department that it will permit the State of Arizona to continue to administer this program for the benefit of Arizona insurance consumers until at least 2014 as long as the State does not reduce the consumer protections in its external review process below the level applicable as of July 29, 2011.

Health Care Appeals Section

The Health Care Appeals Section administers the 1997 legislation which created a uniform process for Arizona health insurance consumers to appeal insurer claim denials¹ or requests for services². The appeal process affords the insured an unbiased, independent, external level of review administered by the Department.

In general, the health care appeals law³ provides a three-tiered process for insured members to contest denied claims or requests for service. Most appeals follow the standard appeals track, although the law provides an expedited track mirroring the standard

Exemptions to Arizona's Health Care Appeals Law

- Federal plans
- Workers' Compensation policies
- Self-funded employee benefit plans
- Fixed benefit plans (when benefit is based on the "health status of the insured")
- Long Term Care policies
- Medicare Supplement policies

process except for significantly reduced time frames at each level. To be eligible for an

	Standard Process	Expedited Process
Level 1	Informal Reconsideration	Expedited Medical Review
Level 2	Formal Appeal	Expedited Appeal
Level 3	External Independent Review	Expedited External Independent Review

at each level. To be eligible for an expedited appeal, the insured member's treating provider must submit a written certification and supporting medical documentation indicating that the time required for the standard process "is likely to cause a significant negative

change" in the medical condition at issue in the appeal.

The insured member must exhaust the insurer's internal appeal steps (usually both levels one and two) before requesting external independent review; however, an insurer may choose to accelerate a case to external review at any of the internal levels. The last level of this process allows for a review that is external and independent of the health insurer. Once again, there are two distinct tracks that an external review can follow. If the case concerns a denial arising from a coverage or contractual issue,

Who can request an appeal?

- The insured member
- The member's treating provider
- Parent, if a minor
- Legal guardian
- Person authorized to make decisions by a power of attorney

the Department makes the independent determination. The non-prevailing party may then appeal to the Office of Administrative Hearings, although the Department is not a participant at the hearing.

If the case involves a medical necessity issue, an independent medical review organization makes the final determination. The Department contracts with several independent review organizations (IROs) through the state procurement process. For each medical case, the Department selects a reviewer from its list of IROs, sends the case to the selected IRO who completes its medical review and sends its recommended decision back to the Department for final written determination. The health care insurer

³ A.R.S. §§20-2530 through 20-2541.

¹ A denied "claim" occurs when a person has already received care, submitted a claim for payment, and the insurer refuses to pay all or any portion of the claim.

 $^{^{2}}$ A denial of "service" occurs when a person has requested a health care service or a referral to a specialist and the insurer refuses to pre-authorize the service. Thus, the desired service has not yet been rendered at the time of the appeal.

has no direct relationship or contact with the IRO at any time during the independent review process. The Department bills the insurer for the cost of the medical review and maintains a revolving fund to pay the IRO fees on a case by case basis. This final medical determination is subject to judicial review, and cannot be appealed to the Office of Administrative Hearings.

Only appeals taken to the third level come to the Department for external review. The external review component of this mandated process provides Arizona health insurance consumers with a valuable, user friendly dispute resolution mechanism that is expeditious and inexpensive. A significant number of appeals are overturned by the insurer during the first two levels of appeal.

	Health Care Appeals Statistics Fiscal Year 2011				
	Total number of health care appeals subject to External Review Process: 234				
>	Number of cases withdrawn as exempt from appeal process or settled by insurer: 20				
>	Number of cases decided by the Department as coverage issues: 86				
	 86 standard appeals 0 expedited appeal 82 upheld in favor of the health insurer 4 overturned or partially overturned in favor of the consumer 2 remain pending at fiscal year end 				
>	Number of cases decided by an independent medical review organization: 75				
	 73 standard appeals 2 expedited appeals 54 upheld in favor of the health insurer 21 overturned or partially overturned in favor of the consumer 0 remain pending at fiscal year end 				
>	Number of cases reviewed by the Department but referred to an independent medical review organization for medical decision: 53				
	 53 standard appeals 0 expedited appeal 39 upheld in favor of the health insurer 14 overturned or partially overturned in favor of the consumer 				

1 remained pending at year end

10

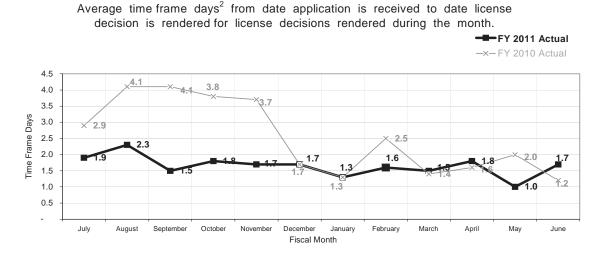
Licensing

Our mission in the Licensing Section is to provide efficient, effective and quality insurance licensing services to producers and other insurance-related service providers. We ensure that insurance license candidates meet all qualifications before issuing or renewing a license. We review and analyze applications for professional-services licensure, maintain and access agency-specific and national licensing databases, obtain criminal history information on certain applicants, maintain electronic and physical license files, and administer contracts for pre-license examination services and for continuing education provider and course certification.

Licensing Section Performance

Although the professional services licensing population grew by 4.1% during Fiscal Year 2011¹, we continued to operate efficiently, reviewing license and renewal applications in an average of only 1.6 licensing time frame days².

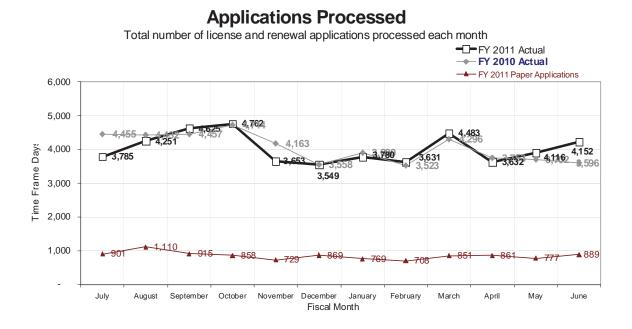
The following charts illustrate our licensing cycle time and application processing workload during the last two fiscal years on a monthly basis.



License Application Cycle Time

¹ From 163,199 at June 30, 2010, to 169,875 at June 30, 2011.

² "Licensing time frame days" are the "overall time frame" days, as defined in A.R.S. §41-1072(2), minus the days that the overall time frame is suspended in accordance with A.R.S. § 41-1074(B).



Electronic Licensing

During FY 2011, we implemented "**Renewal Preview**" on the PRODUCERS page of our Internet web site (http://www.azinsurance.gov), which allows an individual who holds an Arizona insurance license to see the status of requirements that need to be satisfied (such as continuing education) before the individual is eligible to renew the license.

IPLUS, the Insurance Professional License Update System, continues to be extremely successful and it processed 80% of individual license renewals during FY 2011. IPLUS allows us to focus on more substantive responsibilities and has dramatically helped reduce the impact of reduced staffing amidst statewide budget **IPLUS** Web economic and concerns. From the site (http://iplus.azinsurance.gov), individual insurance professionals can update address and telephone number information and, in many cases, can renew licenses. IPLUS automatically updates the Department's database information and immediately reflects all changes on the insurance professional's license record over the Internet.

IPLUS customers are overwhelmingly satisfied. In customer responses to IPLUS satisfaction surveys administered during FY 2010...

97.0% say that IPLUS is easy to use. *97.1%* say they would recommend IPLUS to others.

90.6% say they are very satisfied with IPLUS.

For insurance professionals, IPLUS is faster and easier than submitting paper documents to us. Insurance companies and the public benefit from information that is immediately updated, without delays that might otherwise occur because of workload backlogs here at the Department. IPLUS is not able to process license renewals for business entities.

In addition to renewal applications from IPLUS, we receive license applications electronically from the National Insurance Producer Registry (NIPR). NIPR functionality will expand in FY 2012 to include license renewals, and NIPR will be able to renew licenses for both individuals and business entities.

NIPR's Electronic Non-resident Licensing ("ENRL") system allows virtually all applicants who are residents of other states to immediately obtain an Arizona non-resident license if they are licensed in good standing in their home state and in the absence of administrative or criminal background on which we would deny a license. During FY 2011, the ENRL system automatically processed 21,028 license applications in minutes.

NIPR's Electronic Resident Licensing ("ERL") system expedites the licensing process for Arizona-resident individuals who pass required insurance examinations to apply and pay for insurance licenses online. Residents usually must also submit fingerprints, supply evidence of license eligibility and meet other requirements that cannot be satisfied online. The ERL system processes an applicant's license fees and licensee data automatically. We match the applicant's physical documents to the electronic application and promptly issue a license. During FY 2011, ERL helped us process 1,498 license applications in an average of less than one day from the date we received the applicant's physical documents.

Licensing Highlights for Fiscal Year 2011

- Processed 27,758 new license applications, a 13.8% increase from the prior fiscal year.
- Received 22,528 new applications electronically, 81.2% of all new applications received during Fiscal Year 2011.
- Processed 20,510 license renewal applications, a 15.1% decrease from the prior fiscal year.
- Received 15,496 license renewal applications electronically, 75.6% of all renewal applications received during Fiscal Year 2011.
- Reviewed license and renewal applications in an overall average of 1.6 licensing time frame days².

BUSINESS SERVICES

Barbara A. Beltran.	Business Services Supervisor
Mary E. Jordan	Accounting Manager
Tamika Walton	Tax Unit Supervisor

The mission of our Business Services Section is to procure, provide and pay for the goods and services needed to support efficient and effective agency operations, and to assess and fully collect taxes, fees, assessments and other revenues prescribed by Arizona law. We oversee employment and benefits issues; coordinate employee recruitment and orientation; purchase supplies, equipment and services; pay contractors, vendors and employees; collect, audit and deposit over \$400 million in taxes, fees and assessments annually; maintain and reconcile accounting records, and plan expenditures and cash flows for eleven different funds; distribute and post mail; coordinate office space planning and facilities issues; and, oversee the Department's loss control program.

Business Services Highlights for Fiscal Year 2011

- We deposited over \$424.7 million in revenue into the State General Fund -almost 78 times the Department's \$5.4-million ending General Fund appropriation for FY 2011.
- We processed 99.5% of payments to vendors in 30 days or less.

FINANCIAL AFFAIRS

Steve Ferguson...... Assistant Director Kurt Regner...... Chief Financial Analyst Stephanie Lefkowskl...... Captive Chief Analyst David Lee..... Chief Financial Examiner Kelly Stephens....... Compliance Section Manager

The mission of the Financial Affairs Division is to identify licensed insurers engaged in unsound financial practices and to require those companies to take corrective actions that bring them into compliance with regulatory standards. License applications are reviewed by the Division to ensure that certificates of authority are issued only to those insurers in sound financial condition. In fulfilling this mission, the Division analyzes periodic financial filings for quantitative and qualitative information, obtains data from other regulatory and public sources and conducts formal on-site financial examinations. Required filings include annual and quarterly financial statements, annual holding company registration statements and audited financial reports. If the Division identifies deficiencies from analysis of available information, the insurer may be required to prepare and implement corrective action plans and/or appropriate enforcement action may be taken. The Division also reviews and must approve the acquisition, merger or withdrawal of an insurer and certain transactions between an insurer and affiliated entities.

In conducting the financial oversight of insurers, the Division is subject to standards for effective financial regulation promulgated through the National Association of Insurance Commissioners (NAIC). The NAIC accredited the Department as compliant with NAIC standards in 2008 and requires annual interim accreditation reports in addition to a full accreditation review every five (5) years. Assistant Director, Steve Ferguson, leads the Division, organized into four sections, the (1) Financial Surveillance Section, (2) Examinations Section, (3) Captive Insurer Analysis Section and (4) Compliance Section.

Financial Surveillance Section

The Financial Surveillance Section conducts ongoing analysis of mandatory financial filings by traditional domestic and foreign insurers. The Section's continuous insurer surveillance results in early detection of financial deficiencies and other operating difficulties which could potentially lead to insolvencies. Financial analysts utilize sophisticated analysis tools to extract and review financial data from NAIC databases. When analysts detect financial deficiencies, they recommend appropriate corrective actions and assist Division management in its enforcement activities. The Division must report the most serious insurer financial conditions to other state insurance departments and the NAIC.

Financial Surveillance staff must also review traditional domestic and foreign insurer applications for new and amended certificates of authority and provide recommendations for approval on certain domestic insurer transactions.

Captive Insurer Analysis Section

The Captive Insurer Analysis Section is responsible for the ongoing analysis of financial filings of domestic captive insurers. Responsibilities and procedures are similar to those of the Financial Surveillance Section and provide early detection of financial deficiencies and operating difficulties.

Examinations Section

The Examinations Section is responsible for the performance of periodic on-site full-scope financial examinations of domestic traditional and captive insurers. The Examination Section also performs limited scope examinations when the Financial Surveillance Section identifies concerns regarding specific financial conditions or operations of an insurer. The purpose of an examination is to confirm the financial position of a licensed company and its compliance

with statutory financial solvency requirements. The information obtained through the examination assists the Financial Surveillance Section and Division management in its ongoing oversight and enforcement responsibilities. The Department may initiate an examination any time a significant weakness or deficiency is identified. Arizona law requires the Department to conduct a financial examination of each domestic company at least once every five (5) years.

Compliance Section

The Compliance Section is responsible for statutory deposit administration, maintenance of public records and general administrative support to the Division. The Section is also responsible for insurer customer support services, such as maintenance and dissemination of forms and processing of annual statutory filings.

The *Trust Deposits Unit* monitors and enforces compliance with trust deposit requirements comprising a \$3.2 billion portfolio of securities held by the Arizona State Treasurer. The unit also monitors trust deposits held in other jurisdictions that the Division relies upon for an insurer's authority to transact insurance business in Arizona.

Financial Affairs Highlights For Fiscal Year 2011

- Licensed 25 new insurers into the Arizona insurance market.
- Oversight and direction of Tax Unit operations transferred to the Chief Operating Officer for integration with Business Services accounting systems, enhanced revenue forecasting, and improvements to automated tax reporting, collection and auditing processes.
- Electronic financial statement filings expanded to include registered foreign Risk Retention Groups and Accredited Reinsurers.
- Furloughs of Financial and Examination Section staff coupled with increased financial stress on regulated insurance entities had a substantial negative impact on the Division's ability to meet NAIC timeliness standards for regulatory review and action.

PROPERTY AND CASUALTY DIVISION

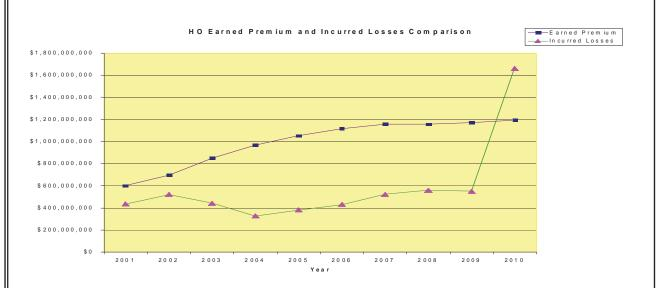
Dean Ehler Assistant Director Jack Sneathen Analyst Supervisor

The Division reviews various property and casualty insurance policies, contracts and related forms to ensure that they comply with the law and are not ambiguous, misleading or deceptive. We also review certain property and casualty rate filings for compliance. The Division monitors the market for specific selected lines of insurance by reviewing material information and by conducting surveys of insurers. We compile surveys, analyze the responses, and evaluate the results to determine the level of competition and the health of the market. The Division is comprised of the Rates & Forms Section and the Registration Section.

The Rates & Forms Section

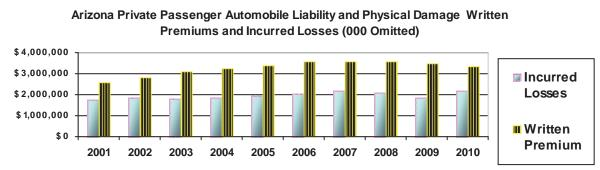
This Section is primarily responsible for administering property and casualty insurance rate and form laws. Although all major lines of insurance are closely monitored in similar fashion, information on lines of insurance highly vested with the public interest such as the homeowners ("HO") and private passenger automobile ("PPA") follows.

Homeowners Insurance Market: The following graph compares Arizona HO earned premium to incurred losses for the past ten years. The HO market remains profitable over the long term; however, hail storms resulted in extensive losses in 2010.



- Competition is intense as 118 insurers wrote \$100,000 or more in premium in 2010.
- The 2010 market is concentrated in the Top 25, with a market share of 78.29%. The Top Five insurers control 45.63% of the market.
- Most insurers (95 out of 121) will maintain their current underwriting stance in 2011.
- The incurred loss ratio increased (139.18%, 2010; 47.08%, 2009), as a result of hail storm losses.
- The market remains soft; however, rates trended upward as the weighted average rate change was 2.92% in 2010.

Private Passenger Automobile Insurance Market: The following graph demonstrates the dollar amount of Arizona PPA premiums written and insurers' incurred losses since 2001. Written premiums decreased, while incurred losses increased in 2010. This is the third decrease in PPA written premiums in the past 15 years.



- The market is highly competitive.
- The market is concentrated in the Top 25 insurers that have a 75.28% market share.
- The average policy premium in 2010 was \$1,081, down from \$1,149 in 2009.
- In 2010, only 19 insurers wrote more than 1% of the market.
- Accident frequency and severity increased in 2010.
- Mergers and acquisitions continue in the PPA market resulting in a few large groups dominating the market and with smaller non-group affiliated insurers having difficulty competing with them.

During Fiscal Year 2011, the Rates and Forms Section:

- Qualified 162 surplus line insurers to transact business in Arizona.
- Produced five major consumer-information publications: two semi-annual Automobile Premium Comparisons, the Homeowners' Premium Comparison, the Mobile Homeowners' Premium Comparison, and the Renters' Premium Comparison.
- Conducted surveys of insurers to monitor marketplace competition for the following lines or types of insurance: businessowners, homeowners, medical malpractice, nursing home liability, other liability, personal automobile, and surety.

Registration Section

This Section is responsible for issuing permits to service companies that contract with consumers to repair appliances or the electrical, plumbing, heating, cooling or air conditioning systems of residential property and for approving motor vehicle service contract programs to include contracts sold by an automobile dealer to service vehicles. The Section also reviews applications and registers foreign Risk Retention Groups and Risk Purchasing Groups organized in accordance with the Federal Risk Retention Act and issues licenses to Rating Organizations and Rate Service Organizations. Due to budget cuts in fiscal year 2009, personnel from the Rates and Forms Section continued to assume the responsibilities of this Section.

During Fiscal Year 2011, the Registration Section:

• Issued eight new Service Company permits.

- Registered 15 new Risk Purchasing Groups, increasing the total number of active registered Risk Purchasing Groups to 428.
- Registered five new Foreign Risk Retention Groups, bringing the total number of active registered Foreign Risk Retention Groups to 96.

Property and Casualty Highlights For Fiscal Year 2011				
 Reviewed 464 rate filings and 3,792 form filings. 				
 Monitored marketplace competition by conducting and analyzing surveys for seven lines of insurance. 				
 Surpassed all goals related to form and rate filing review: 				
 Within the prescribed substantive review period, reviewed 100% of forms received instead of the expected 95%. 				
 Used 5 calendar days on average to review P&C products instead of the expected 20 days. 				
 Within 90 days, reviewed 100% of targeted "use and file" rate filings instead of the expected 95%. 				
 Reviewed 100% of "file and use" rate filings by the effective date of the filing, instead of the expected 95%. 				
 Used 5 calendar days on average for the substantive review of "file and use" rate filings instead of the expected 15 days. 				
• Received 98.6% of form filings electronically instead of the 83% expected.				
• Received 92% of rate filings electronically instead of the 80% expected.				

LIFE AND HEALTH DIVISION

Alexandra Shafer Assistant Director Linda Beguin, DDS..... Dental Plan Manager Ken Schwark.....Managed Care Compliance Manager

Health Care Reform Activities

In fiscal year 2011, the Life & Health Division organized much of ADOI's participation in Arizona's implementation of federal health care reform. In August 2011, ADOI received a \$500,000 federal grant to assess and improve the effectiveness of its rate review as well as increase the transparency of rate regulation to consumers and other stakeholders. ADOI also entered into an Interagency Service Agreement with the Governor's Office of Economic Recovery to assist the Governor's Office with preliminary planning for the development of a Health Insurance Exchange (HIX). ADOI analyzed the gap between ADOI's current functions and the functions required of an HIX, and assessed areas of ADOI expertise that an HIX could leverage rather than duplicate.

On-going Rates and Forms Review

In fiscal year 2011, the Division received and reviewed 3,650 form, advertising and rate revision filings submitted by life and health insurers, health care services organizations (HMOs), non-profit service corporations and prepaid dental plans. This was an increase from the 3,372 filings received in FY 2010. These filings contained 24,714 forms and documents compared to 23,580 forms and documents in FY 2010. The Rates and Forms Supervisor position was vacant for the fourth year in a row, due to budget cuts. As a result, the Division continues to rely on assistance from other ADOI divisions to complete the statutorily required review.

Type of Filing	Position Assisting
All annuity filings	Dental Plan Manager (Life & Health)
Non-profit service corporation filings	Managed Care Health Insurance Analyst (Life and Health)
Life insurance filings	Rules Analyst (Director's Office)
Life insurance application filings	Admin. Services Assistant II (Business Services Division)

Insurers submitted 85% of filings electronically through the System for Electronic Rate and Form Filing (SERFF), the NAIC system used nationwide by insurance departments and insurers. SERFF accounted for 96% of form filings overall, 100% of annuity form filings, 98% of rate review filings, and 85% of advertisement filings.

Health Care Insurance Oversight

Although the Managed Care Program Manager position has been vacant since February 2009, the Division continues its oversight of medical and dental service delivery by HMOs and prepaid dental plans, as well as administration of Arizona's provider timely pay and grievance law. Oversight activities include provider education, complaint resolution, corrective action enforcement, and compliance examinations in the areas of timely pay, HMO service delivery, and previous examination orders.

The Division also reviews statutory reports that insurers file semi-annually and copies of provider grievances to target enforcement activities, as well as educate insurers and providers. In FY 2011, the Division received and analyzed 3,617 copies of provider grievances (compared to 4,155 copies in FY 2010). These grievances reflected claims disputes worth \$2,065, 687.

Non-Insurer Licensing

The Division licenses third party administrators (TPAs) and utilization review agents (URAs). In FY 2011, the Division issued or renewed five URA licenses issued 22 new TPA license and renewed 233 TPA licenses. As part of its regulation of Arizona TPAs, the Division collected \$49,725 in 2011 annual filing fees.

Administrative Services

The primary administrative function in Life and Health is the administrative completeness review of filings. Two administrative staff also: handle public record requests; assist public record reviewers for other divisions; direct telephone and e-mail questions; track filing status, filed rates, rate revisions, active companies and record retention; and monitor annual insurer reports, such as HIPPA reports.

Life and Health Highlights for Fiscal Year 2011

- Completed provider timely pay compliance examinations of one HMO and one insurer, assessing a total of \$535,000.00 in penalties.
- Assisted the Governor's office, stakeholders and other state agencies with technical advice on Arizona's approach to implementation of federal health insurance reforms, including planning for the development of a Health Insurance Exchange in Arizona.
- Carried out ADOI's federal rate review grant and worked under Governor's Office federal grant for developing healthcare insurance exchange (HIX)
- Retained Mercer Health & Benefits, LLC as an actuarial consultant for ADOI's federal rate review grant activities and development activities.
- Conducted a total of eight public meetings in Phoenix, Flagstaff, Tucson, Glendale, Yuma, and Prescott, between to gather consumer comment on health insurance rate regulation.
- Timely reviewed 94% of all administratively complete form, rate and advertisng filings.
- Processed 41 requests for public records in an average of six days per request.

INVESTIGATIONS DIVISION

Significant staff reductions in the Division's Fraud Unit and Administrative Enforcement Section (AES) in FY2009 continue to impact productivity in FY2011. Even though we were able to re-hire one full-time investigator in June 2010 and another in March 2011, the Fraud Unit could only investigate 87 of the 2,290 referrals from insurers. Referrals continue to outpace the Division's current resources, so we apply strict investigation guidelines to prioritize cases with the most egregious allegations and/or the highest probability of successful resolution. While some cases occasionally attract publicity, we cannot afford to dedicate any investigative staff time to public awareness and deterrence activities.

FRAUD UNIT

The mission of the Fraud Unit is to deter, investigate and facilitate conviction for insurance fraud. Arizona statutes require insurers to refer cases to the Fraud Unit when they suspect "...a fraudulent claim has been or is being made."¹ These statutes also aid in monitoring insurer attempts to apply overly broad fraud deterrence measures that could adversely affect honest claimants.

Reporting Categories	FY2008	FY2009	FY2010	FY2011
Total Fraud Referrals ² Received	2,163	2,659	2,496	2,290
a. Referrals for Information Only ³	1,848	2,474	2,407	2,203
b. Number of Cases Investigated	315	185	89	87
Cases Closed Without Referral for Prosecution	293	244	30	35
Cases Referred to Prosecutors	107	53	59	52
Indictments	177	44	15	65
Prosecutions	123	100	36	49
Convictions	123	100	36	49
Restitution Resulting from Unit Operations	2,250,469	682,026	291,745	728,569
Value of Property Recovered	8,910	108,000	51,833	148,566
Fines Resulting from Unit Operations	44,225	56,011	81,595	177,455
Amount Saved by Insurers	650,274	391,222	305,919	409,551

The following table summarizes the **Fraud Unit's** performance measures for FY 2008 through FY 2011:

¹ A.R.S. § 20-466(F)

² The Fraud Unit receives referrals from insurers about claims that may be fraudulent and from reports by the public.

³ Some of these referrals are submitted for "information only" for which the insurer is not requesting that the referral be investigated. Data also includes referrals that are reviewed and found not to indicate a violation of Arizona law or do not meet our investigations guidelines at this time, due to limited resources.

ADMINISTRATIVE ENFORCEMENT SECTION (AES)

The AES investigates allegations of unauthorized insurance activity and insurance code violations by insurers, agents and other professional service licensees. AES refers apparent violations to the Arizona Attorney General's Office for appropriate enforcement action or, in some cases, enters into Consent Orders with respondents. AES shares investigative activity information with the Market Oversight Division to facilitate coordinated agency efforts.

AES opened 160 investigations, referred 10 cases for administrative action, obtained in 17 license revocations, 12 license suspensions, 5 Cease & Desist orders, \$12,500 in civil penalties, and \$201,014.00 in restitution.

Reporting Categories	FY2009	FY2010	FY2011
Investigations Opened	191	133	160
Investigations Closed	154	168	155
Cases Referred for Administrative Action	25	19	10
License Revocations	33	37	17
License Suspensions	13		12
Cease & Desist Orders	2	13	5
Restitution Resulting from Unit Operations	\$491,297	\$1,206,915	\$201,014
Fines Resulting from Unit Operations	\$13,500	\$55,750	\$12,500

The following highlights successes of the **Administrative Enforcement Section**:

MARKET OVERSIGHT DIVISION

To protect Arizona insurance consumers, the Market Oversight Division (MOD) gathers and analyzes market information and examines possible violations of the insurance code by regulated entities. The Division uses a broad range of research, analysis and examination tools to evaluate insurer conduct in the market place and to determine the most efficient response to that conduct. The coordinated use of technology, interstate cooperation and intra-agency communication enhances the effectiveness of the Division's examination efforts.

The Division often assists the Department in various industry surveys or information gathering for data that is not readily available on various topics.

Market Analysis Section

The Market Analysis Section performs analytical assessment of market information, including but not limited to, data collected from various reporting mechanisms, multiple NAIC tools, websites, and other regulatory sources. This analysis permits the Department to identify insurers with potential market conduct problems as early as possible and to take the appropriate regulatory intervention to eliminate or reduce harm to consumers. The Market Analysis Section also helps prioritize and coordinate the various examination activities.

Market Examinations Section

The Market Examinations Section executes targeted, comprehensive and issuespecific examinations of insurers' practices based on research from the Market Analysis Section. Examinations determine insurer compliance with Departmental filings and applicable law, including the Unfair Claims Settlement Practices Act. Examinations may result in the imposition of corrective action plans, restitution and/or civil penalties. The Section also monitors compliance with

plans corrective action follow-up and performs examinations. The Division cooperates and participates in multi-state examinations which can result in the imposition of fines. corrective action plans and a process for re-adjudication of claims previously denied by a company.

Market Oversight Highlights for Fiscal Year 2011

- Initiated 12 market conduct examinations.
- Filed 13 market conduct examination reports.
- Assessed \$310,000 in civil penalties
- Recovered \$30,409 in restitution, including interest, for Arizona policyholders and claimants.

Michael E. Surguine..... Executive Director

ARIZONA INSURANCE GUARANTY FUNDS

The Arizona Insurance Guaranty Funds serve as a safety net to protect insurance consumers from financial loss in the event that an authorized insurance company becomes insolvent. There are two separate guaranty funds. The Arizona Life and Disability Insurance Guaranty Fund (ALDIGF) covers life insurance, disability insurance (includes health insurance written on an indemnity basis and long term care), and individual annuities. The Arizona Property and Casualty Insurance Guaranty Fund (APCIGF) covers most traditional property and casualty lines. Each guaranty fund is comprised of the insurers authorized in Arizona to write the lines of business that guaranty fund covers. Each guaranty fund is overseen by a Board of Directors. Department staff administer the guaranty funds.

The Property and Casualty Guaranty Fund investigates, adjudicates and pays the claims of Arizona insureds and claimants and provides a defense to the insured where appropriate. The Life and Disability Guaranty Fund pays the claims of Arizona residents or provides for continued coverage under life, disability and annuity contracts. The coverage provided by each guaranty fund is subject to statutory limitations and exclusions. Each guaranty fund levies assessments on its member insurers to generate the necessary funds to meet its obligations. Upon paying a guaranty fund assessment, a member insurer receives a certificate of contribution, which entitles the insurer to a credit against its premium tax obligation to the State.

Since its inception in 1970, the Arizona Property and Casualty Insurance Guaranty Fund has paid out over \$132 million in claims.¹ Since its creation in 1977, the Arizona Life and Disability Insurance Guaranty Fund has paid out approximately \$256 million in benefits to policyholders.

Guaranty Funds Highlights for Fiscal Year 2011

- APCIGF was activated for Atlantic Mutual Insurance Company (NY), Centennial Insurance Company (NY), and The Insurance Corporation of New York (NY)
- ALDIGF was activated for National States Insurance Company
 (MO)

¹ This amount does not include defense costs paid and loss adjustment expenses incurred by the Guaranty Fund.

Leslie Hess..... Deputy Receiver

RECEIVERSHIP DIVISION

The mission of the Receivership Division is to maximize the ability of insolvent insurance companies to pay valid creditor claims. The Division executes the Director's duties and powers as statutory Receiver of insolvent insurers and oversees their rehabilitation or liquidation, subject to court oversight. Special deputy receivers, attorneys, accountants and other professionals administer the day-to-day affairs of the insolvent insurers' estates, including collection and liquidation of assets and distribution of assets to claimants and creditors. In addition, the Division works closely with the Guaranty Funds to satisfy insolvent insurers' claim obligations to Arizonans and assists Arizonans affected by insurance receiverships domiciled in other states.

During FY 2011, the Division continued the administration of four domestic insurers in liquidation receivership and one foreign insurer in ancillary receivership: Premier Healthcare of Arizona, Inc., Transurance Risk Retention Group, Inc., Astraea Risk Retention Group, Inc., Thureus Insurance Group, Inc. and Reliance Insurance Company.

Receivership Highlights for Fiscal Year 2011

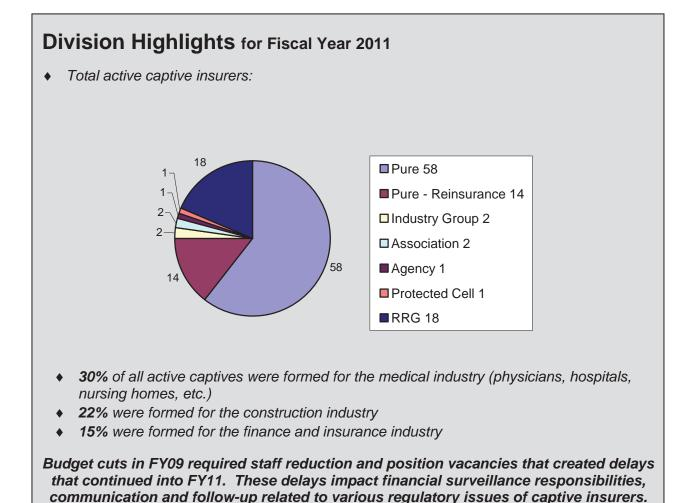
- The Receivership Division substantially completed the proof of claim process for Transurance Risk Retention Group, Inc.
- The Division implemented the proof of claim process for Astraea Risk Retention Group, Inc. and Thureus Insurance Group, Inc. All timely proofs of claim were filed with the receiverships and are in the process of being adjudicated.

CAPTIVE INSURANCE DIVISION

The Department established the Captive Insurance Division in response to legislation in 2002 to create an alternative mechanism to traditional insurance that enables companies to control and customize their costs and coverages in a manner that is more responsive to their financial objectives. The Division is responsible for the regulatory oversight of these captive entities, including all processes related to licensing, business plan changes, financial surveillance and examination.

CAPTIVE FEES REPORT:¹

Total fiscal year 2011 licensing fees collected: \$524,000				
Initial Licenses: Total applicants:	7	Renewals: Licenses renewed:	94	
Fees collected: \$7	7,000	Fees collected:	\$517,000	



¹ Reported pursuant to A.R.S. §20-1098.17. Fees prescribed by A.A.C. R20-6-2002.

PUBLIC INFORMATION RESOURCES

Internet Resources

The Department's website was updated with a new look and layout. It is a primary means for the public and industry to obtain information about the Department's activities, reports, publications, new laws, etc.

An important service on our website allows visitors to "look up" any insurance company, producer and other licensees, to verify licensure and obtain basic financial and licensing data. The *Look Up* feature enhances the public's access to information about licensed insurance companies operating in Arizona. Before an insurance consumer opts to do to business with a particular agent or insurance company, they can verify on-line that they are licensed by the Department of Insurance. In addition, they can now view complaint data for insurers.

The Department has several webpage features to increase agency transparency, including a Public Records Request page, a Public Meeting Notice page, and a Regulatory Activity page which links visitors to our hearing calendar and a list of agency enforcement actions. This year we added a page that details our administration of a grant received from the U.S. Department of Health and Human Services (HHS) to increase public awareness of ADOI's regulation of health insurance rates. In addition, the ADOI continues to post all of its Regulatory Bulletins, including its annual summary of insurance related legislation.

The Department still offers free email subscriptions to various mailing lists. Subscribers can receive immediate copies of Department Press Releases and Regulatory Bulletins. This service allows us to communicate directly and promptly with our constituents.

Consumer Resources

The Department's website layout still categorizes information by visitor and by type of insurance, but we've added a section entitled "I Want Information about..." to help visitors navigate according to their questions. We continually add links to various external and internal resources, including a myriad of publications. We have educational literature on a wide range of insurance topics, such as auto and homeowner premium comparisons and complaint ratios, guides to health insurance and the Health Care Appeals process, and title insurance resources.

Anyone wishing to file a complaint with the Department can print our complaint form (in English or Spanish) and then fax, mail, email or bring it to the Department. There is also a special email address visitors can use to submit questions or request literature.

Insurer and Producer Resources

The Department's website offers current and prospective insurance professionals

fast service, 24 hours a day, 7 days a week. Dozens of official Department forms and instructions for financial filings, and rate and form filings are posted. In addition, surveys and other reporting forms are available on-line for quicker access and completion. And, the ADOI accepts tax reports and tax payments electronically from insurance companies through the **OPTins** system.

There is an extensive page dedicated to producer licensing which contains license applications, forms, an up-to-date fee schedule, a summary of law changes, and "frequently asked questions". There is also continuing education information, including forms, approved courses and course providers.

Insurance producers will find the page dedicated to them is continually updated and expanded. *iPlus* is an on-line service that allows eligible resident and nonresident insurance professionals to quickly renew licenses, and update their address and telephone information: <u>iplus.azinsurance.gov</u>.

Consumer Publications

The Department publishes numerous consumer literature resources, available on the Department's website at <u>www.azinsurance.gov</u> or by calling or visiting the Department. In addition, the Department distributes several key insurance-related publications from other federal and state regulatory agencies which can be obtained by calling (602) 364-2499 or (800) 325-2548.

Department Publications

- Consumer Guide to Health Care Appeals
- Premium Comparison & Complaint Ratio for Automobile
 Insurance
- Teen Drivers Guide to Auto Insurance
- Consumer Guide to Automobile Insurance
- Consumer Guide & Premium Comparison for Homeowners Insurance
- Consumer Guide & Premium Comparison for Renters
 Insurance
- Consumer Guide to Understanding How Insurers Use Credit Information
- Medicare Supplement Insurance Premium Comparison
- Homeowners Insurance Check-Up Checklist
- Home Replacement Cost Estimators
- Mobile Homeowners' Premium Comparison
- Is a fire-related loss covered by insurance?
- Tips for Disaster Victims
- Ways to Avoid Being a Victim of Phony Insurance
- Consumer Guide: Annuities for Seniors
- Report on Arizona Health Insurers
- Guide to Group Health Insurance In Arizona
- Guide to Individual Health Insurance in Arizona
- Answers to Questions about Title Insurance
- Fighting Insurance Fraud in Arizona
- Types of Insurance Fraud and What You Can Do About Them
- List of Individual Health Insurers
- List of Long Term Care Insurers
- List of Medicare Supplement/Medicare Advantage Plans

Literature from Other Sources Available from the Department

- Why You Need Flood Insurance (FEMA/NFIP)
- A Shoppers' Guide to Long Term Care Insurance (NAIC)
- Buyer's Guide To Fixed Deferred Annuities (NAIC)
- Variable Annuities (SEC)
- Life Insurance Buyer's Guide (NAIC)
- Life Insurance Information for Military Personnel (NAIC)
- Settling Claims After A Disaster (Insurance Information Institute)
- Guide to Health Insurance for People with Medicare, Choosing a Medigap Policy (CMS)
- Medicare & You (CMS)
- Protecting your Health Insurance Coverage (US Dept of Labor)

Publications created for victims of recent hail and snow storms, wildfires and floods:

- Insurance Tips for Evacuees
- Insurance Tips for those Returning Home
- Tips for Buying
 Flood Insurance
- Insurance Tips After A Storm

LAWS AND POLICY

2010/2011 Legislative Review

Insurance-related legislation enacted in 2010 and 2011 is identified below. Regulatory Bulletin 2011-04, available at <u>www.azinsurance.gov</u>, describes the 2011 insurance legislation in more detail. In addition, the laws amended by these bills can be viewed on the Legislature's web site (<u>www.azleg.gov</u>).

<u>2010</u>

- HB 2071 life insurance (Ch. 251)
- HB 2072 department of insurance; continuation (Ch. 13)
- HB 2073 mortgage guaranty insurers (Ch. 31)
- HB 2168 auto insurance; trade secrets; disclosure (Ch. 124)
- HB 2308 insurance information; transfer of business (Ch. 38)
- HB 2463 auto glass repair; fraudulent practices (Ch. 180)
- HB 2579 insurance; continuing education; continuation (Ch. 21)
- SB 1045 state compensation fund; successor (Ch. 268)
- SB 1419 dentists; dental hygienists (Ch. 170)

<u>2011</u>

- HB 2109 bail bond agents; civil; licensing (Ch. 171)
- HB 2110 insurance; risk retention groups (Ch. 135)
- HB 2112 insurance; surplus lines (Ch. 136)
- HB 2113 qualified financial contracts; receivership (Ch. 46)
- SB 1102 state compensation fund; conforming changes (Ch. 157)
- SB 1122 insurance; health care sharing ministries (Ch. 184)
- SB 1184 rate services organizations; examinations (Ch. 45)
- SB 1238 auto glass repair (Ch. 161)
- SB 1400 insurance adjusters; licensure; examination (Ch. 237)
- SB 1461 life settlements (Ch. 297)
- SB 1567 insurance; notice of change; nonrenewal (Ch. 327)

2010 Regulatory Bulletins

Throughout the year, the Director issues regulatory bulletins to explain the Department's interpretation and application of insurance related laws or rules, to provide information regarding regulatory compliance issues or the insurance markets. The following bulletins were issued in 2010. The entire text of each Bulletin is on the Department of Insurance web site at <u>www.azinsurance.gov</u>.

Date Issued	Title	Number
Feb 12, 2010	Revision of Private Passenger Automobile Property Damage Threshold For Purposes Of A.R.S. § 20-1631(E)	2010-1
May 25, 2010	2010 Arizona Insurance Laws	2010-2
Dec 2, 2010	NAIC Accreditation Requirements for Risk Retention Group Captives	2010-3

DEPARTMENT OF INSURANCE FISCAL REPORTS

GENERAL FUND REVENUES

INSURANCE PREMIUM TAX RECEIPTS	FY 2011	FY 2010	FY 2009	FY 2008	FY 2007
FIRE	\$ 14,683,529	\$ 15,329,611	\$ 14,810,773	\$ 15,715,663	\$ 14,833,638
VEHICLE	15,978,057	16,691,230	17,511,295	17,569,437	17,884,322
SURPLUS LINES & INDUSTRIAL	9,735,100	10,154,498	11,310,896	14,942,928	17,198,213
RETALIATORY	8,027,224	7,131,017	6,618,624	6,542,492	4,452,108
AHCCCS MEDICAID CONTRACTORS ¹	157,416,608	157,416,608	144,113,782	123,267,499	111,977,666
ALL OTHER RISKS	236,417,782	229,077,819	247,124,157	259,935,874	263,988,350
TOTAL INSURANCE PREMIUM TAX					

RECEIPTS (see chart, below)

\$442,258,300 **\$435,800,783 \$441,489,527 \$437,973,893 \$430,334,297**

\$400,000,000				
\$300,000,000		-3333338-		
		<u>-</u> ?????[
\$200,000,000				
¢100 000 000		-::::::::::::::::::::::::::::::::::::::		
\$100,000,000				
\$0	/ / / /	//_/_/_/_////////////////////////	/	
ΨŪ				

LESS DISBURSEMENTS TO OTHER FUN	IDS				
FIRE DISTRICTS FOR PENSION FUNDS ²	(12,514,392)	(13,492,670)	(12,480,006)	(13,361,461)	(12,707,019)
PUBLIC SAFETY RETIREMENT SYSTEM ³	(15,978,058)	(16,696,764)	(17,507,607)	(17,569,437)	(17,862,230)
DEPOSITED TO GENERAL FUND ⁴	\$413,765,850	\$405,611,349	\$411,501,914	\$407,042,995	\$399,765,048
OTHER GENERAL FUND REVENUES	FY 2011	FY 2010	FY 2009	FY 2008	FY 2007
PRODUCER LICENSE FEES ⁵	\$ 6,541,842	\$ 6,822,802	\$ 6,638,002	\$ 6,296,976	\$ 7,206,894
INSURER CERTIFICATE OF AUTHORITY FEES	800,415	767,415	833,880	1,185,902	997,092
OTHER LICENSING AND REGISTRATION FEES	126,175	101,600	103,030	98,820	97,435
INSURER FILING FEES	535,430	529,527	537,965	557,785	560,654
FINES AND PENALTIES	1,741,073	1,366,559	1,261,000	1,109,775	1,360,560
PUBLICATIONS, PHOTOCOPIES, MISC.	62,515	109,747	76,599	120,590	161,961
FRAUD UNIT ASSESSMENTS	1,113,700	1,117,900	1,113,700	1,106,000	1,103,200
SUBTOTAL: OTHER GENERAL FUND REVENUES	\$10,921,150	\$10,815,550	\$10,564,176	\$10,475,848	\$11,487,796
TOTAL GENERAL FUND REVENUES ⁴	\$424,687,000	\$416,426,899	\$422,066,090	\$417,518,843	\$411,252,844

¹Per A.R.S. §§ 36-2905 and 36-2944.01 as added by Laws 2003, Ch. 136.

²Per A.R.S. §§ 20-224(C), 9-951 and 9-952.

³Per A.R.S. § 20-224.01.

⁴Includes revenue to be transferred to other funds during the subsequent fiscal year.

⁵Net of web portal credit card transaction fees and processing fees.

OPERATING EXPENDITURES

GENERAL FUND SOURCES		FY 2011		FY 2010	FY 2009			FY 2008	FY 2007		
GENERAL FUND	\$	5,426,005	\$	5,563,194	\$	6,402,901	\$	7,233,099	\$ 7,109,669		
NON-GENERAL FUND SOURCES			-								
TOBACCO TAX AND HEALTH CARE FUND MEDICALLY NEEDY ACCOUNT - HEALTH CARE GROUP AUDIT [LAWS 2007, CH. 263]	\$		\$	-	\$	-	\$	102,116	\$ -		
FEDERAL GRANT: AFFORDABLE CARE ACT HEALTH INSURANCE PREMIUM REVIEW - CYCLE I		245,282		-		-		-	-		
FEDERAL GRANT: AFFORDABLE CARE ACT HEALTH INSURANCE EXCHANGE STATE PLANNING AND ESTABLISHMENT GRANTS				-		-		-	-		
INSURANCE EXAMINERS' REVOLVING FUND [ARS § 20-159] ¹		5,024,001		4,256,782		4,299,028		4,542,805	4,991,175		
ASSESSMENTS FUND FOR VOLUNTARY PLANS [ARS § 20-2201(E)]		141,191		157,208		198,002		196,551	176,855		
ARIZONA PROPERTY AND CASUALTY INSURANCE GUARANTY FUND [ARS § 20-661 et seq.] ²		574,753		620,928		587,252		516,026	651,097		
ARIZONA LIFE AND DISABILITY INSURANCE GUARANTY FUND [ARS § 20-681 <i>et seq.</i>] ²		728,350		659,661		665,638		571,606	630,318		
CAPTIVE INSURANCE REGULATORY AND SUPERVISION FUND [ARS § 20-1098.18] ¹		144,759		151,082		141,631		341,635	283,099		
RECEIVERSHIP LIQUIDATION FUND [ARS § 20- 648]		44,257		44,164		54,911		64,550	98,536		
HEALTH CARE APPEALS FUND [ARS § 20-2540] ¹		229,598		245,448		219,566		136,395	138,131		
FINANCIAL SURVEILLANCE FUND [ARS § 20- 156(F)] ¹		372,165		405,143		364,822		312,649	299,862		
TOTAL NON-GENERAL FUND SOURCES	\$	7,504,356	\$	6,540,416	\$	6,530,850	\$	6,784,333	\$ 7,269,073		
TOTAL OPERATING EXPENDITURES, ALL FUNDING SOURCES	\$	12,930,361	\$	12,103,610	\$	12,933,751	\$	14,017,432	\$ 14,378,742		

¹Excludes legislated transfers to the State General Fund.

²Amounts shown exclude claim payments and related expenses.

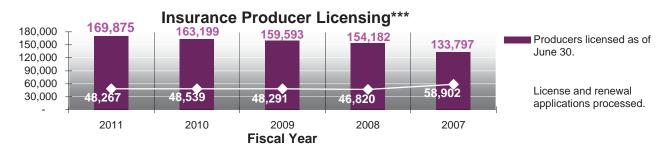
INSURANCE PROFESSIONALS AND INSURERS AUTHORIZED IN ARIZONA

SUMMARY OF INSURANCE PROFESSI	ONALS
-------------------------------	-------

	RESID	ENT	NON-RE	SIDENT	
TYPE OF PROFESSIONAL	12/31/2010	12/31/2009	12/31/2010	12/31/2009	
Insurance Producers*					
PROPERTY	19,380	19,690	40,455	40,109	
CASUALTY	19,401	19,744	40,581	40,229	
PERSONAL LINES	2,578	2,355	6,450	5,835	
LIFE	36,043	36,149	65,487	62,911	
ACCIDENT AND HEALTH OR SICKNESS	30,977	31,045	61,179	57,453	
VARIABLE CONTRACTS	10,723	10,910	31,319	30,447	
CREDIT	1,578	2,143	133	148	
TRAVEL ACCIDENT TICKET AND BAGGAGE	621	658	422	294	
TITLE	82	103	63	70	
OTHER (NON-RESIDENT RECIPROCITY)	0	0	2,004	1,515	
Managing General Agent					
PROPERTY AND CASUALTY	4	5	40	45	
LIFE	0	0	1	1	
ACCIDENT AND HEALTH OR SICKNESS	1	1	4	4	
Insurance Broker					
SURPLUS LINES BROKER	272	276	1,904	1,797	
MEXICAN INSURANCE SURPLUS LINES BROKER	34	40	13	13	
Insurance Claims and Administration Professionals					
INSURANCE ADJUSTER	2,018	2,075	2,277	1,821	
THIRD PARTY (LIFE/HEALTH) ADMINISTRATOR	24	26	230	238	
UTILIZATION REVIEW AGENT**	8	10	29	26	
Insurance Ratemaking Professionals					
RATING ORGANIZATION	0	0	2	2	
RATE SERVICE ORGANIZATION	0	0	7	7	
Other Insurance Professionals					
BAIL BOND AGENT	280	246	12	10	
RENTAL CAR AGENT	28	26	20	18	
RISK MANAGEMENT CONSULTANT	11	12	0	0	
SELF-SERVICE STORAGE AGENT	50	25	10	10	
REINSURANCE INTERMEDIARY	0	0	1	1	

*Indicates the number authorized for each line of authority. An insurance producer may hold more than one line of authority on a license.

** Excludes licensing-exempt nationally accredited utilization review agents.



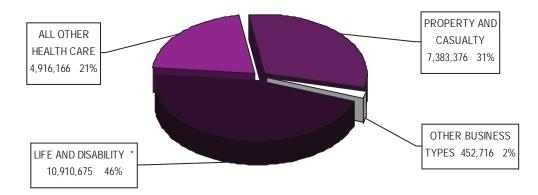
***Excludes third-party administrators, utilization review agents, ratemaking professionals and reinsurance intermediaries.

SYNOPSIS OF 2010 ANNUAL STATEMENTS

INSURER TYPE	NUMBER OF INSURERS	ASSETS	LIABILITIES	CAPITAL & SURPLUS	ARIZONA PREMIUMS	
			(\$000 Omitte		I ILLINIONIO	
DOMESTIC COMPANIES						
Life And Disability						
LIFE AND DISABILITY INSURER *	39	101,905,545	94,420,157	7,485,389	367,352	
LIFE AND DISABILITY REINSURER	54	1,207,282	892,428	314,853	n/a	
UNAFFILIATED CREDIT LIFE & DISABILITY REINSURER	† 47	n/a	n/a	n/a	n/a	
All Other Health Care						
HEALTH CARE SERVICES ORGANIZATION	8	746,843	361,811	385,033	2,769,003	
HOSPITAL, MEDICAL, DENTAL & OPTOMETRIC SERVICE	3	1,222,378	379,508	842,871	1,600,392	
PREPAID DENTAL PLAN ORGANIZATION	6	14,626	5,568	9,059	40,263	
Property And Casualty						
PROPERTY AND CASUALTY INSURER	41	8,822,466	5,693,173	3,129,293	756,909	
RISK RETENTION GROUP	18	275,661	180,367	95,295	23,840	
MECHANICAL REIMBURSEMENT REINSURER	3	3,942	1,818	2,124	n/a	
Other Business Types ‡						
MORTGAGE GUARANTY INSURER	7	3,695,826	2,852,943	842,883	12,173	
LIFE CARE PROVIDER	10	771,018	780,397	-9,379	n/a	
TOTAL FOR DOMESTIC COMPANIES	236	118,665,584	105,568,162	13,097,415	5,569,931	
FOREIGN AND ALIEN COMPANIES						
Life And Disability						
LIFE AND DISABILITY INSURER *	505	4,930,432,056	4,585,309,981	345,122,075	10,378,818	
FRATERNAL BENEFIT SOCIETY *	26	106,956,382	97,922,872	9,033,509	148,727	
CERTIFICATE OF EXEMPTION ARS 20-401.05	2	75,420	5,943	69,477	15,778	
All Other Health Care		· · ·		·		
HEALTH CARE SERVICES ORGANIZATION	4	1,412,654	684,226	728,428	506,507	
Property And Casualty						
PROPERTY AND CASUALTY INSURER	915	1,336,867,921	782,210,870	554,657,051	6,568,699	
RISK RETENTION GROUP	98	4,586,828	2,702,223	1,884,605	33,928	
Other Business Types						
TITLE INSURER	18	8,046,914	5,330,312	2,716,602	349,483	
MORTGAGE GUARANTY INSURER	19	21,413,258	14,871,921	6,541,338	80,271	
PREPAID LEGAL INSURER	2	76,629	18,738	57,892	10,790	
LIFE CARE PROVIDER	3	4,806,374	3,656,137	1,150,237	n/a	
TOTAL FOR FOREIGN AND ALIEN COMPANIES	1.592	6,414,674,431	5,492,713,218	921,961,209	18,092,995	

Total 2010 Arizona Premiums

(\$000 Omitted)



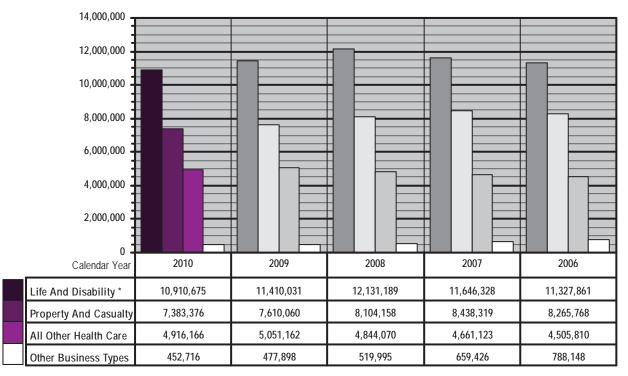
* Deposit-Type Funds have been omitted from total Arizona Life and Disability Premiums. Annuity and Other Considerations are included. † Credit Life and Disability Reinsurance fiscal year financial information is due August 1 or November 1 pursuant to A.R.S. § 20-1082. ‡ Excludes Captive Insurers.

n/a = Not Applicable or Not Available

SYNOPSIS OF 2	2010 ANNUAL	STATEMENTS -	(continued)
---------------	-------------	--------------	-------------

	JMBER OF	ASSETS	LIABILITIES	CAPITAL & SURPLUS	ARIZONA PREMIUMS
	NJONENJ		(\$000 Omitte		TICEMIONIS
TOTAL ARIZONA PREMIUMS BY INSURER TYPE					
Life And Disability					
LIFE AND DISABILITY INSURER *	544	5,032,337,601	4,679,730,137	352,607,464	10,746,170
FRATERNAL BENEFIT SOCIETY *	26	106,956,382	97,922,872	9,033,509	148,727
CERTIFICATE OF EXEMPTION ARS 20-401.05	2	75,420	5,943	69,477	15,778
LIFE AND DISABILITY REINSURER	54	1,207,282	892,428	314,853	n/a
UNAFFILIATED CREDIT LIFE & DISABILITY REINSURER †	47	n/a	n/a	n/a	n/a
All Other Health Care					
HEALTH CARE SERVICES ORGANIZATION	12	2,159,498	1,046,037	1,113,461	3,275,510
HOSPITAL, MEDICAL, DENTAL & OPTOMETRIC SERVICE	3	1,222,378	379,508	842,871	1,600,392
PREPAID DENTAL PLAN ORGANIZATION	6	14,626	5,568	9,059	40,263
Property And Casualty					
PROPERTY AND CASUALTY INSURER	956	1,345,690,388	787,904,043	557,786,344	7,325,608
RISK RETENTION GROUP	116	4,862,489	2,882,589	1,979,900	57,768
MECHANICAL REIMBURSEMENT REINSURER	3	3,942	1,818	2,124	n/a
Other Business Types ‡					
TITLE INSURER	18	8,046,914	5,330,312	2,716,602	349,483
MORTGAGE GUARANTY INSURER	26	25,109,084	17,724,864	7,384,220	92,443
PREPAID LEGAL INSURER	2	76,629	18,738	57,892	10,790
LIFE CARE PROVIDER	13	5,577,392	4,436,534	1,140,859	n/a
GRAND TOTAL:	1,828	6,533,340,024	5,598,281,389	935,058,634	23,662,933

Total Arizona Premiums



(\$000 Omitted)

^{*} Deposit-Type Funds have been omitted from total Arizona Life and Disability Premiums. Annuity and Other Considerations are included.

⁺ Credit Life and Disablity Reinsurance fiscal year financial information is due August 1 or November 1 pursuant to A.R.S. § 20-1082.

[‡] Excludes Captive Insurers.

n/a = Not Applicable or Not Available

INSURERS AUTHORIZED IN ARIZONA

AS OF DECEMBER 31, 2010

NAME	DOMICILE	NAIC #	TELEPHONE	ASSETS	LIABILITIES	CAPITAL & SURPLUS	Arizona Premiums	AUTHORIZED LINES
AAA FIRE & CASUALTY INS CO *	IN	10921	(925) 279-2300	57,973,346	42,286,566	15,686,780	32,107,889	CI MT PI VE
AAA LIFE INS CO	MI	71854	(734) 779-2600	437,929,085	354,208,880	83,720,205	4,649,132	DI LI
AAA MEMBERS INS CO *	IN	37770	(925) 279-2468	156,412,544	53,467,200	102,945,344	71,327,059	CI MT PI VE
ABILITY INS CO	NE	71471	(402) 218-4069	214,112,790	181,150,340	32,962,450	2,467,545	DI LI
ABRAZO ADVANTAGE HEALTH PLAN, INC.	AZ	10160	(602) 824-3700	38,006,035	18,457,570	19,548,465	33,713,929	HC
ACA FINANCIAL GUARANTY CORP	MD	22896	(212) 375-2000	464,795,669	357,594,553	107,201,116	0	SU
ACACIA LIFE INS CO	DC	60038	(301) 280-1000	1,534,906,376	1,201,935,588	332,970,787	1,844,117	DI LI VA VL
ACADIA INS CO	NH	31325	(207) 772-4300	122,265,001	71,383,303	50,881,699	5,706,251	CW MT PI SU VE
ACCC INS CO	TX	10807	(281) 875-8363	154,157,408	100,055,919	54,101,489	0	MT PI VE
ACCENDO INS CO	UT	63444	(801) 961-6000	110,958,013	43,602,373	67,355,640	1,113,846	DI LI
ACCEPTANCE INS CO	NE	37958	(712) 329-3600	30,926,605	37,625,294	(6,698,689)	0	REHABILITATION
ACCESS INS CO	TX	11711	(770) 234-3600	115,965,745	89,224,963	26,740,780	2,875,139	VE
ACCIDENT FUND GENERAL INS CO	MI	12304	(517) 342-4200	119,516,918	85,180,042	34,336,876	262,570	CW
ACCIDENT FUND INS CO OF AMERICA	MI	10166	(517) 342-4200	2,198,999,096	1,550,779,835	648,219,261	432,472	CW
ACCIDENT FUND NATIONAL INS CO	MI	12305	(517) 342-4200	194,897,313	142,354,329	52,542,984	265,354	CW
ACCIDENT INS CO, INC.	SC	11573	(803) 754-2942	35,207,322	22,109,418	13,097,904	422,913	CW PI VE
ACCREDITED SURETY AND CASUALTY CO, INC.	FL	26379	(407) 629-2131	23,403,242	6,235,817	17,167,426	19,469	CI SU
ACE AMERICAN INS CO	PA	22667	(215) 640-1000	10,033,274,749	8,061,772,539	1,971,502,210	45,839,226	CW DI MT PI SU VE
ACE FIRE UNDERWRITERS INS CO	PA	20702	(215) 640-1000	98,578,317	32,419,928	66,158,389	642,921	CW DI MT PI SU VE
ACE INDEMNITY INS CO	PA	10030	(215) 640-1000	57,135,046	20,118,240	37,016,806	0	CW MT PI SU VE
ACE LIFE INS CO	CT	60348	(203) 352-6003	38,909,351	23,395,575	15,513,776	0	DI LI VA VL
ACE PROPERTY AND CASUALTY INS CO	PA	20699	(215) 640-1000	6,082,919,926	4,299,874,119	1,783,045,807	4,939,009	CW DI MT PI SU VE
ACIG INS CO	IL	19984	(972) 702-9004	325,813,822	238,477,448	87,336,376	41,011	CW MT PI SU VE
ACME LIFE INS CO	AZ		(847) 572-6864	Fir	nancial Informatio	n Not Available	†	UR
ACSTAR INS CO	IL	22950	(860) 224-2000	78,365,651	48,199,835	30,165,816	2,690	CI MT PI SU VE
ACUITY, A MUTUAL INS CO	WI	14184	(920) 458-9131	2,125,991,841	1,300,206,075	825,785,766	31,538,066	CW DI MT PI SU VE
ADMIRAL INDEMNITY CO	DE	44318	(201) 518-2500	71,701,734	42,673,608	29,028,126	0	CI MT PI VE
ADMIRAL LIFE INS CO OF AMERICA	AZ	71390	(800) 987-1593	11,992,072	2,737,019	9,255,053	397,006	DI LI
ADVANCED PHYSICIANS INS RRG,INC.	AZ	12166	(602) 200-6900	1,363,740	11,744	1,351,996	0	RG
ADVANTA INS CO	AZ	33987	(802) 264-4711	20,431,061	11,776	20,419,285	0	CI DI MT PI SU VE
ADVANTA LIFE INS CO	AZ	80055	Name changed	1 11/22/10, now kr	nown as UNITED I	PROSPERITY L	IFE INS CO	
ADVANTAGE WORKERS COMPENSATION INS CO	IN	40517	(888) 595-8750	132,689,055	65,844,653	66,844,402	2,560,937	CW SU
AEGIS SECURITY INS CO	PA	33898	(717) 657-9671	77,392,008	35,244,808	42,147,200	1,483,676	CI MT PI SU VE
AETNA HEALTH AND LIFE INS CO	CT	78700	(860) 273-0123	1,906,085,708	1,654,339,670	251,746,038	0	DI LI
AETNA HEALTH INC.	PA	95109	(800) 872-3862	806,839,937	406,291,181	400,548,756	264,132,936	HC
AETNA HEALTH INS CO	PA	72052	(800) 872-3862	52,194,632	26,122,000	26,072,632	4,627,133	DI LI
AETNA INS CO OF CONNECTICUT	CT	36153	(860) 273-0123	30,877,245	13,332,947	17,544,298	1,148,684	CI MT VE

Company Names: Authorized Lines:

 CO = COMPANY
 CORP = CORPORATION
 INS = INSURANCE
 RRG = RISK RETENTION GROUP

 CE = CERTIFICATE OF EXEMPTION (WITH LINES OF AUTHORITY)
 CI = CASUALTY
 CP = CAPTIVE INSURER
 CW = CASUALTY WITH WORKERS' COMPENSATION
 DI = DISABILITY
 DS = DENTAL SERVICE

 HC = HEALTH CARE SERVICES ORGANIZATION
 HS = HOSPITAL SERVICE
 LC = LIFE CARE PROVIDER
 LP = LIFE CARE PROVIDER PROVISIONAL PERMIT

 LI = LIFE
 LR = LIFE AND DISABILITY REINSURANCE
 MG = MORTGAGE GUARANTY
 MR = MECHANICAL REIMBURSEMENT REINSURANCE
 MS = MEDICAL SERVICE

 MT = MARINE AND TRANSPORTATION
 OS = OPTOMETRIC SERVICE
 PO = PREPAID DENTAL PLAN
 PI = PROPERTY
 PL = PREPAID LEGAL

 RG = DOMESTIC RISK RETENTION GROUP
 SU = SURETY
 TI = TITLE
 UR = UNAFFILIATED CREDIT LIFE AND DISABILITY REINSURANCE
 VA = VARIABLE ANNUITY

 VE = VEHICLE
 VL = VARIABLE LIFE
 UR = UNAFFILIATED CREDIT LIFE AND DISABILITY REINSURANCE
 VA = VARIABLE ANNUITY

Financial information is as of 12/31/2010 unless alternative fiscal year end is indicated. † Fiscal year financial information due August 1 or November 1, 2011 pursuant to A.R.S. § 20-1083. ‡ Financial information was not required during this period or is not available due to regulatory action or notification of merger or withdrawal.

NAME	DOMICILE	NAIC #	TELEPHONE	ASSETS	LIABILITIES	CAPITAL & SURPLUS	ARIZONA PREMIUMS	AUTHORIZED LINES
AETNA LIFE INS CO	CT	60054	(860) 273-0123	21,237,425,146	17,055,047,213	4,182,377,933	393,558,438	DI LI
AFFILIATED FM INS CO	RI	10014	(401) 275-3000	1,915,425,380	982,063,530	933,361,850	5,913,220	CI MT PI SU VE
AFFILIATES INS RECIPROCAL, A RRG	VT	13677	(802) 864-5599	2,627,956	690,972	1,936,984	42,010	CI
AFFIRMATIVE INS CO	IL	42609	(972) 728-6300	380,173,858	295,054,477	85,119,377	76,432	CI PI
AGCS MARINE INS CO	IL	22837	(312) 224-3300	749,568,487	628,791,888	120,776,599	3,170,217	CI MT PI VE
AGL LIFE ASSURANCE CO	PA	60232	Name changed	l 9/22/10, now kno	wn as PHILADEL	PHIA FINANCIA	L LIFE ASSUR	ANCE CO
AGRI GENERAL INS CO	IA	42757	(515) 559-1000	938,183,662	163,482,829	774,700,833	5,324,838	CI MT PI VE
AIG ADVANTAGE INS CO	MN	25232	Name changed	1 4/1/10, now know	vn as 21ST CENT	URY ADVANTA	GE INS CO	
AIG CENTENNIAL INS CO	PA	34789	Name changed	4/1/10, now know	vn as 21ST CENT	URY CENTENN	IIAL INS CO	
AIG INDEMNITY INS CO	PA	43974	Name changed	1 4/1/10, now know	n as 21ST CENT	URY INDEMNIT	Y INS CO	
AIG NATIONAL INS CO, INC.	NY	36587	Name changed	1 4/1/10, now know	vn as 21ST CENT	URY NATIONAL	INS CO	
AIG PREFERRED INS CO	PA	22225	Name changed	1 4/1/10, now know	vn as 21ST CENT	URY PREFERR	ED INS CO	
AIG PREMIER INS CO	PA	20796	Name changed	1 4/1/10, now know	vn as 21ST CENT	URY PREMIER	INS CO	
AIU INS CO	NY	19399	(212) 458-2212	2,830,367,828	2,024,412,567	805,955,261	0	CW DI MT PI SU VE
ALAMANCE INS CO	IL	10957	(336) 586-2500	440,910,462	126,753,275	314,157,187	0	CI MT PI SU VE
ALASKA NATIONAL INS CO	AK	38733	(907) 248-2642	677,515,727	405,889,853	271,625,874	862,285	CW MT PI SU VE
ALEA NORTH AMERICA INS CO	NY	24899	(860) 513-4180	211,837,330	108,097,795	103,739,535	0	CW MT PI SU VE
ALL AMERICA INS CO	OH	20222	(419) 238-1010	243,090,616	145,398,714	97,691,902	1,867,123	CW MT PI SU VE
ALL SAVERS INS CO	IN	82406	(317) 290-8100	7,822,501	3,266,580	4,555,922	27,237	DI LI
ALLEGHENY CASUALTY CO	PA	13285	(814) 336-2521	29,820,622	12,180,051	17,640,572	167,936	SU
ALLEGIANCE LIFE INS CO	IL	62790	Name changed	l 9/21/10, now kno	wn as EDUCATO	RS LIFE INS CO	O OF AMERICA	
ALLEGIANT INS CO, INC. RRG	HI	11965	(808) 585-3528	11,633,953	7,600,471	4,033,482	743,816	CI
ALLEGIANT INS CO, INC., A RISK RETENTION GRP	HI	11965	Name changed	l 10/25/10, now kn	iown as ALLEGIA	NT INS CO, INC	. RRG	
ALLIANCE INTERNATIONAL INS, INC.	AZ		(301) 881-8300	Fin	ancial Informatio	n Not Available	†	UR
ALLIANCE OF NONPROFITS FOR INS, RISK RETENTION GR	VT	10023	(802) 229-5042	48,064,628	24,283,842	23,780,786	0	CI
ALLIANT NATIONAL TITLE INS CO, INC.	CO	12309	(303) 682-9800	9,648,390	5,064,372	4,584,018	1,983,044	TI
ALLIANZ GLOBAL RISKS US INS CO	CA	35300	(312) 224-3469	5,483,790,879	1,846,766,242	3,637,024,637	13,784,271	CW MT PI SU VE
ALLIANZ LIFE AND ANNUITY CO	MN	69604	(763) 765-6500	16,701,048	5,332,158	11,368,890	0	LI
ALLIANZ LIFE INS CO OF NORTH AMERICA	MN	90611	(763) 765-6500	84,464,206,882	79,869,019,158	4,595,187,724	237,876,944	DI LI VA VL
ALLIED PROFESSIONALS INS CO, RRG	AZ	11710	(480) 607-1602	22,114,702	13,071,838	9,042,864	318,389	RG
ALLIED PROPERTY AND CASUALTY INS CO	IA	42579	(614) 249-7111	127,196,188	64,665,663	62,530,525	3,704,412	CW MT PI SU VE
ALLIED WORLD NATIONAL ASSURANCE CO	NH	10690	(857) 288-6000	252,973,571	137,295,039	115,678,532	4,317,059	CI DI MT PI SU VE
ALLIED WORLD REINSURANCE CO	NH	22730	(212) 635-5300	949,826,084	183,776,676	766,049,408	0	CW DI MT PI SU VE
ALLMERICA FINANCIAL BENEFIT INS CO	MI	41840	(508) 853-7200	26,324,054	42,732	26,281,322	457,435	CW DI MT PI SU VE
ALLSTATE ASSURANCE CO	IL	70866	(847) 402-5000	11,228,640	1,526,931	9,701,708	0	LI
ALLSTATE FIRE AND CASUALTY INS CO	IL	29688	(847) 402-5000	91,625,053	992,359	90,632,694	151,917,232	CI DI MT PI SU VE
ALLSTATE INDEMNITY CO	IL	19240	(847) 402-5000	146,290,450	3,438,992	142,851,459	87,286,687	CW DI MT PI SU VE
ALLSTATE INS CO	IL	19232	(847) 402-5000	40,786,140,291	25,402,325,178	15,383,815,113	100,272,454	CW DI MT PI SU VE
ALLSTATE LIFE INS CO	IL	60186	(847) 402-5000	58,763,010,092	55,423,872,993	3,339,137,098	14,303,301	DI LI VA VL

Company Names: Authorized Lines:

 CO = COMPANY
 CORP = CORPORATION
 INS = INSURANCE
 RRG = RISK RETENTION GROUP

 CE = CERTIFICATE OF EXEMPTION (WITH LINES OF AUTHORITY)
 CI = CASUALTY
 CP = CAPTIVE INSURER
 CW = CASUALTY WITH WORKERS' COMPENSATION
 DI = DISABILITY
 DS = DENTAL SERVICE

 HC = HEALTH CARE SERVICES ORGANIZATION
 HS = HOSPITAL SERVICE
 LC = LIFE CARE PROVIDER
 LP = LIFE CARE PROVIDER PROVISIONAL PERMIT

 LI = LIFE LAND DISABILITY REINSURANCE
 MG = MORTGAGE GUARANTY
 MR = MECHANICAL REIMBURSEMENT REINSURANCE
 MS = MEDICAL SERVICE

 MT = MARINE AND TRANSPORTATION
 OS = OPTOMETRIC SERVICE
 PD = PREPAID DENTAL PLAN
 PI = PROPERTY
 PL = PREPAID LEGAL

 RG = DOMESTIC RISK RETENTION GROUP
 SU = SURETY
 TI = TITLE
 UR = UNAFFILIATED CREDIT LIFE AND DISABILITY REINSURANCE
 VA = VARIABLE ANNUITY

 VE = VEHICLE
 VL = VARIABLE LIFE
 UR = UNAFFILIATED CREDIT LIFE AND DISABILITY REINSURANCE
 VA = VARIABLE ANNUITY

Financial information is as of 12/31/2010 unless alternative fiscal year end is indicated. † Fiscal year financial information due August 1 or November 1, 2011 pursuant to A.R.S. § 20-1083. ‡ Financial information was not required during this period or is not available due to regulatory action or notification of merger or withdrawal.

			TELEPHONE	DECEMBER ASSETS	LIABILITIES	CAPITAL & SURPLUS	Arizona <i>A</i> Premiums	AUTHORIZED LINES
ALLSTATE PROPERTY AND CASUALTY INS CO	IL	17230	(847) 402-5000	167,605,601	3,162,179	164,443,422	120,598,924	CI DI MT PI SU VE
ALPHA DENTAL OF ARIZONA, INC.	AZ	95366	(415) 974-8578	365,032	179,064	185,968	690,823	PD
ALPHA PROPERTY & CASUALTY INS CO	WI	38156	(972) 690-5500	35,012,375	22,398,159	12,614,216	8,084,857	CI PI VE
ALTA HEALTH & LIFE INS CO	CT	67369	Name changed	1 3/5/10, now know	vn as CIGNA HEA	LTH AND LIFE I	INS CO	
ALTERRA AMERICA INS CO	DE	21296	(804) 287-6900	126,686,255	14,915,745	111,770,510	429,919	CI DI MT PI SU VE
AMALGAMATED LIFE INS CO	NY	60216	(914) 367-5000	72,159,601	35,869,411	36,290,190	63,515	DI LI
AMBAC ASSURANCE CORP	WI	18708	(212) 668-0340	7,940,034,635	6,913,114,454	1,026,920,181	39,469	SU
AMCO INS CO	IA	19100	(614) 249-7111	1,764,824,476	1,305,315,405	459,509,071	42,222,002	CW MT PI SU VE
AMERICAN ACCESS CASUALTY CO	IL	10730	(630) 645-7750	147,966,966	104,596,465	43,370,502	4,697,862	VE
AMERICAN AGRI-BUSINESS INS CO	TX	12548	(806) 473-0333	631,566,353	611,500,902	20,065,451	428,601	PI
AMERICAN AGRICULTURAL INS CO	IN	10103	(847) 969-2900	1,132,444,251	638,440,162	494,004,089	0	CI MT PI SU VE
AMERICAN ALTERNATIVE INS CORP	DE	19720	(609) 243-4200	404,034,063	257,805,793	146,228,270	9,463,944	CW DI MT PI SU VE
AMERICAN ASSOCIATION OF ORTHODONTISTS INS. CO. (A RRG	i) AZ	10232	(480) 563-2315	32,361,057	24,217,713	8,143,344	372,045	RG
AMERICAN AUTOMOBILE INS CO	МО	21849	(415) 899-2000	378,569,837	226,479,591	152,090,246	7,849,932	CW DI MT PI SU VE
AMERICAN BANKERS INS CO OF FLORIDA	FL	10111	(305) 253-2244	1,251,344,626	849,711,006	401,633,620	11,766,225	CI DI MT PI SU VE
AMERICAN BANKERS LIFE ASSURANCE CO OF FLORIDA	FL	60275	(305) 253-2244	626,532,264	538,462,927	88,069,337	1,809,577	DI LI
AMERICAN BENEFIT LIFE INS CO	OK	66001	(469) 522-4400	65,258,806	52,747,588	12,511,218	0	REHABILITATION
AMERICAN BUILDERS INS CO RRG, INC.	MT	12631	(202) 471-5944	1,569,264	817,700	751,564	0	CI
AMERICAN BUSINESS & PERSONAL INS MUTUAL, INC.	DE	40789	(312) 346-8100	53,044,791	21,950,325	31,094,466	17,143	CW MT PI
AMERICAN CAPITOL INS CO	TX	60291	(207) 240-6300	72,222,752	61,288,304	10,934,448	9,378	DI LI
AMERICAN CASUALTY CO OF READING, PENNSYLVANIA	PA	20427	(312) 822-5000	125,092,360	36,995	125,055,365	8,283,791	CW DI MT PI SU VE
AMERICAN CENTENNIAL INS CO	DE	10391	(302) 479-2100	28,103,389	9,862,164	18,241,225	0	CI DI MT PI SU VE
AMERICAN CLASSIC REINSURANCE CO	AZ	69595	(602) 648-4040	1,101,685	267,896	833,791	0	LR
AMERICAN COMMERCE INS CO	OH	19941	(508) 922-8276	360,787,857	224,626,825	136,161,032	8,722,793	CI DI MT PI SU VE
AMERICAN COMMUNITY MUTUAL INS CO	MI	60305	(734) 591-4645	46,647,188	28,721,109	17,926,079	12,121,292	REHABILITATION
AMERICAN CONCEPT INS CO	RI	31909	(401) 453-7163	6,764,413	2,573,689	4,190,724	0	CI MT PI VE
AMERICAN CONTINENTAL INS CO	TN	12321	(615) 377-1300	61,338,959	22,693,477	38,645,482	233,616	DI LI
AMERICAN CONTRACTORS INDEMNITY CO	CA	10216	(310) 649-0990	347,555,007	279,400,665	68,154,342	1,923,905	SU
AMERICAN CONTRACTORS INS. CO., RRG	ТХ	12300	(972) 702-9004	16,808,989	10,419,621	6,389,368	(143,801)	CI
AMERICAN CONTRACTORS INS. CO., RISK RETENTION GRP.	TX	12300	Name changed	1 10/25/10, now kn	own as AMERICA	N CONTRACTO	DRS INS. CO., F	RG
AMERICAN ECONOMY INS CO	IN	19690	(617) 357-9500	1,256,663,965	1,020,377,724	236,286,241	2,109,858	CW MT PI SU VE
AMERICAN EMPIRE INS CO	OH	37990	(800) 972-3008	38,005,944	13,777,195	24,228,749	0	CI MT PI VE
AMERICAN EQUITY INS CO	AZ	43117	(651) 688-4100	104,422,432	836,148	103,586,284	0	CI MT PI SU VE
AMERICAN EQUITY INVESTMENT LIFE INS CO	IA	92738	(515) 221-0002	21,125,501,127	19,724,816,152	1,400,684,975	203,480,234	LI VA VL
AMERICAN EXCESS INS EXCHANGE	VT	10903	(802) 863-4400	418,027,625	203,830,693	214,196,932	1,156,000	CI
AMERICAN EXCESS INS EXCHANGE, RISK RETENTION GP.	VT	10903	Name changed	1 10/25/10, now kn	own as AMERICA	N EXCESS INS	EXCHANGE	
AMERICAN FAMILY HOME INS CO	FL	23450	(513) 943-7200	502,086,867	333,895,478	168,191,390	2,618,219	CI MT PI SU VE
AMERICAN FAMILY LIFE ASSURANCE CO OF COLUMBUS	NE	60380	(706) 660-7081	89,723,267,205	82,983,481,502	6,739,785,703	59,862,629	DI LI
AMERICAN FAMILY LIFE INS CO	WI	60399	(608) 249-2111	4,432,070,669	3,795,063,049	637,007,620	21,173,602	DI LI VA VL

Company Names: Authorized Lines:

 CO = COMPANY
 CORP = CORPORATION
 INS = INSURANCE
 RRG = RISK RETENTION GROUP

 CE = CERTIFICATE OF EXEMPTION (WITH LINES OF AUTHORITY)
 CI = CASUALTY
 CP = CAPTIVE INSURER
 CW = CASUALTY WITH WORKERS' COMPENSATION
 DI = DISABILITY
 DS = DENTAL SERVICE

 HC = HEALTH CARE SERVICES ORGANIZATION
 HS = HOSPITAL SERVICE
 LC = LIFE CARE PROVIDER
 LP = LIFE CARE PROVIDER PROVISIONAL PERMIT

 LI = LIFE
 LR = LIFE AND DISABILITY REINSURANCE
 MG = MORTGAGE GUARANTY
 MR = MECHANICAL REIMBURSEMENT REINSURANCE
 MS = MEDICAL SERVICE

 MT = MARINE AND TRANSPORTATION OS = OPTOMETRIC SERVICE
 PD = PREPAID DENTAL PLAN
 PI = PROPERTY
 PL = PREPAID LEGAL

 RG = DOMESTIC RISK RETENTION GROUP
 SU = SURETY
 TI = TITLE
 UR = UNAFFILIATED CREDIT LIFE AND DISABILITY REINSURANCE
 VA = VARIABLE ANNUITY

 VE = VEHICLE
 VL = VARIABLE LIFE
 UR = UNAFFILIATED CREDIT LIFE AND DISABILITY REINSURANCE
 VA = VARIABLE ANNUITY

Financial information is as of 12/31/2010 unless alternative fiscal year end is indicated. † Fiscal year financial information due August 1 or November 1, 2011 pursuant to A.R.S. § 20-1083. ‡ Financial information was not required during this period or is not available due to regulatory action or notification of merger or withdrawal.

INSURERS	AUTHORIZED IN	ARIZO	NA AS OF	DECEMBER	31, 2010 - (c	ontinued)		
NAME	DOMICILE	NAIC #	TELEPHONE	ASSETS	LIABILITIES	CAPITAL & SURPLUS	ARIZONA PREMIUMS	AUTHORIZED LINES
AMERICAN FAMILY MUTUAL INS CO	WI	19275	(608) 249-2111	11,577,046,970	7,006,244,931	4,570,802,039	327,979,944	CW DI MT PI SU VE
AMERICAN FARMERS & RANCHERS INS CO	OK	37931	(405) 218-5400	9,526,882	2,922,245	6,604,637	0	CI DI PI SU VE
AMERICAN FEDERATION INS CO	MI	43699	(616) 942-3000	16,992,367	1,116,856	15,875,511	491,474	CI MT PI VE
AMERICAN FIDELITY ASSURANCE CO	OK	60410	(405) 523-2000	3,780,923,579	3,493,702,682	287,220,897	11,582,676	DI LI VA
AMERICAN FIDELITY LIFE INS CO	FL	60429	(850) 456-7401	460,658,456	389,967,906	70,690,550	349,671	DI LI
AMERICAN FINANCIAL SECURITY LIFE INS CO	МО	69337	(913) 341-1190	3,258,408	84,522	3,173,886	489	SUSPENDED
AMERICAN FIRE AND CASUALTY CO	ОН	24066	(617) 357-9500	173,018,676	128,662,689	44,355,987	1,397,069	CW MT PI SU VE
AMERICAN FUJI FIRE AND MARINE INS CO	IL	40398	(877) 514-3542	96,940,523	25,030,499	71,910,024	0	CW DI MT PI SU VE
AMERICAN GENERAL ASSURANCE CO	IL	68373	(713) 831-1922	190,306,648	84,254,067	106,052,581	1,094,359	DI LI
AMERICAN GENERAL INDEMNITY CO	IL	24376	(732) 922-7000	8,721,567	210,618	8,510,949	0	CI DI MT PI VE
AMERICAN GENERAL LIFE AND ACCIDENT INS CO	TN	66672	(615) 749-1000	9,636,966,660	8,796,214,533	840,752,127	793,485	DI LI
AMERICAN GENERAL LIFE INS CO	TX	60488	(713) 522-1111	41,582,692,391	34,970,607,351	6,612,085,040	47,256,796	DI LI VA VL
AMERICAN GENERAL LIFE INS CO OF DELAWARE	DE	66842	(713) 522-1111	9,399,343,910	8,746,661,230	652,682,680	3,146,282	DI LI VA VL
AMERICAN GENERAL PROPERTY INS CO	TN	31208	(615) 749-1000	36,806,803	16,023,615	20,783,188	0	DI PI
AMERICAN GUARANTEE AND LIABILITY INS CO	NY	26247	(847) 605-6000	236,754,135	68,987,620	167,766,514	11,053,759	CW DI MT PI SU VE
AMERICAN GUARANTY TITLE INS CO	OK	51411	(405) 942-4848	16,035,610	3,967,047	12,068,563	0	TI
AMERICAN HALLMARK INS CO OF TEXAS	TX	43494	(817) 348-1600	289,881,637	180,180,913	109,700,724	414,004	CI MT PI SU VE
AMERICAN HARDWARE MUTUAL INS CO	ОН	13331	(614) 225-8211	363,732,270	239,598,046	124,134,224	2,591,543	CW DI MT PI SU VE
AMERICAN HEALTH AND LIFE INS CO	TX	60518	(817) 348-7500	1,129,273,545	850,862,643	278,410,902	972,861	DI LI
AMERICAN HEALTHCARE INDEMNITY CO	DE	39152	(310) 551-5900	218,717,604	103,523,289	115,194,316	0	CI PI SU
AMERICAN HERITAGE LIFE INS CO	FL	60534	(904) 992-1776	1,518,380,626	1,263,358,531	255,022,095	9,115,338	DI LI
AMERICAN HOME ASSURANCE CO	NY	19380	(212) 770-7000	26,416,595,410	19,743,496,608	6,673,098,802	(3,127,401)	CW DI MT PI SU VE
AMERICAN HOME LIFE INS CO	KS	60542	(785) 235-6276	198,785,678	183,185,343	15,600,335	700,296	DI LI
AMERICAN HONDA INS CORP	FY Ending 03/31/2010 AZ		(808) 521-1121	Fi	inancial Informati	on Not Available	e	CP
AMERICAN INCOME LIFE INS CO	IN	60577	(254) 751-8600	2,136,407,531	1,936,335,115	200,072,416	7,879,370	DI LI
AMERICAN INS CO, THE	ОН	21857	(415) 899-2000	1,254,926,443	944,852,739	310,073,704	16,804,137	CW MT PI SU VE
AMERICAN INTERNATIONAL INS CO	NY	32220	Name changed	d 4/1/10, now knov	vn as 21ST CENT	URY NORTH A	MERICA INS C	:0
AMERICAN INTERSTATE INS CO	LA	31895	(337) 463-9052	915,425,720	595,037,659	320,388,061	7,448	CW PI
AMERICAN LABOR LIFE INS CO	AZ	89427	(717) 872-8576	6,669,847	2,055,472	4,614,375	19,865	DI LI
AMERICAN LIBERTY INS CO, INC.	UT	12200	(801) 226-8008	7,184,733	3,474,755	3,709,977	935,763	CW
AMERICAN MANUFACTURERS MUTUAL INS CO	IL	30562	(847) 320-2000	10,353,320	63,147	10,290,173	5,057	CW DI MT PI SU VE
AMERICAN MATURITY LIFE INS CO	CT	81213	(860) 843-3978	62,002,925	15,111,356	46,891,569	0	DI LI VA
AMERICAN MEDICAL AND LIFE INS CO	NY	81418	(646) 223-9300	21,548,456	12,032,202	9,516,254	1,820,000	DI LI
AMERICAN MEDICAL SECURITY LIFE INS CO	WI	97179	(920) 661-6020	69,961,613	28,057,440	41,904,173	7,852,881	DI LI
AMERICAN MEMORIAL LIFE INS CO	SD	67989	(605) 399-3643	2,107,922,905	1,999,602,183	108,320,722	9,059,328	DI LI
AMERICAN MERCURY INS CO	OK	16810	(405) 621-6585	322,069,548	214,781,960	107,287,588	404,717	CI MT PI SU VE
AMERICAN MINING INS CO, INC.	AL	15911	(205) 823-4496	29,952,730	5,831,894	24,120,836	486,833	CW MT PI VE
AMERICAN MODERN HOME INS CO	ОН	23469	(800) 543-2644	1,067,238,802	716,813,135	350,425,667	9,365,582	CW DI MT PI SU VE
AMERICAN MODERN LIFE INS CO	ОН	65811	(513) 943-7200	62,645,477	41,502,847	21,142,630	123,791	DI LI

Company Names: Authorized Lines:

 CO = COMPANY
 CORP = CORPORATION
 INS = INSURANCE
 RRG = RISK RETENTION GROUP

 CE = CERTIFICATE OF EXEMPTION (WITH LINES OF AUTHORITY)
 CI = CASUALTY
 CP = CAPTIVE INSURER
 CW = CASUALTY WITH WORKERS' COMPENSATION
 DI = DISABILITY
 DS = DENTAL SERVICE

 HC = HEALTH CARE SERVICES ORGANIZATION
 HS = HOSPITAL SERVICE
 LC = LIFE CARE PROVIDER
 LP = LIFE CARE PROVIDER PROVISIONAL PERMIT

 LI = LIFE
 LR = LIFE AND DISABILITY REINSURANCE
 MG = MORTGAGE GUARANTY
 MR = MECHANICAL REIMBURSEMENT REINSURANCE
 MS = MEDICAL SERVICE

 MT = MARINE AND TRANSPORTATION OS = OPTOMETRIC SERVICE
 PD = PREPAID DENTAL PLAN
 PI = PROPERTY
 PL = PREPAID LEGAL

 RG = DOMESTIC RISK RETENTION GROUP
 SU = SURETY
 TI = TITLE
 UR = UNAFFILIATED CREDIT LIFE AND DISABILITY REINSURANCE
 VA = VARIABLE ANNUITY

 VE = VEHICLE
 VL = VARIABLE LIFE
 UR = UNAFFILIATED CREDIT LIFE AND DISABILITY REINSURANCE
 VA = VARIABLE ANNUITY

Financial information is as of 12/31/2010 unless alternative fiscal year end is indicated. † Fiscal year financial information due August 1 or November 1, 2011 pursuant to A.R.S. § 20-1083. ‡ Financial information was not required during this period or is not available due to regulatory action or notification of merger or withdrawal.

INSURERS AUTHORIZ			TELEPHONE	ASSETS	31, 2010 - (c LIABILITIES	CAPITAL &		AUTHORIZED LINES
	JOINICILE	NAIC #	TELEPHONE	ASSETS	LIADILITIES	SURPLUS	PREMIUMS	AUTHORIZED LINES
AMERICAN MODERN SELECT INS CO	OH	38652	(800) 759-9008	157,951,333	129,488,564	28,462,769	8,050,711	CI MT PI VE
AMERICAN MOTORISTS INS CO	IL	22918	(847) 320-2000	20,574,521	1,800	20,572,721	11,898	CW DI MT PI SU VE
AMERICAN NATIONAL GENERAL INS CO	MO	39942	(417) 887-0220	115,577,766	53,795,767	61,781,999	3,686,832	CI MT PI VE
AMERICAN NATIONAL INS CO	TX	60739	(409) 766-4661	16,438,191,243	14,484,042,187	1,954,149,056	43,978,977	DI LI VA VL
AMERICAN NATIONAL LIFE INS CO OF TEXAS	TX	71773	(409) 763-4661	124,515,244	95,974,065	28,541,179	1,295,418	DI LI
AMERICAN NATIONAL PROPERTY AND CASUALTY CO	MO	28401	(417) 887-4990	1,068,882,523	686,504,364	382,378,159	16,533,861	CW DI MT PI SU VE
AMERICAN NETWORK INS CO	PA	81078	(610) 965-2222	Fin	ancial Informatio	n Not Available	ŧ	REHABILITATION
AMERICAN PET INS CO	NY	12190	(888) 738-7478	11,219,872	1,691,591	9,528,281	167,000	MT
AMERICAN PHOENIX LIFE AND REASSURANCE CO	CT	91785	(860) 403-5000	19,632,716	4,844,192	14,788,524	0	DI LI
AMERICAN PIONEER LIFE INS CO	FL	60763	(407) 995-8000	78,124,352	58,283,898	19,840,454	736,190	DI LI
AMERICAN PRIDE CAPTIVE INS CO FY Ending 06/30	D/2010 AZ		(480) 563-2315	Fi	nancial Information	on Not Available		CP
AMERICAN PUBLIC LIFE INS CO	OK	60801	(601) 936-6600	77,968,553	59,477,520	18,491,033	530,531	DI LI
AMERICAN RELIABLE INS CO	AZ	19615	(480) 483-8666	303,152,194	202,564,178	100,588,016	13,332,204	CW DI MT PI SU VE
AMERICAN REPUBLIC CORP INS CO	NE	67679	(402) 496-8000	19,441,242	12,304,195	7,137,047	1,005,631	DI LI
AMERICAN REPUBLIC INS CO	IA	60836	(515) 245-2155	537,807,917	272,926,908	264,881,009	17,889,826	DI LI
AMERICAN RETIREMENT LIFE INS CO	OH	88366	(512) 451-2224	6,375,253	847,638	5,527,615	0	DI LI
AMERICAN ROAD INS CO, THE	MI	19631	(313) 337-1102	528,549,413	254,131,328	274,418,084	676,076	CI MT PI SU VE
AMERICAN SAFETY CASUALTY INS CO	OK	39969	(770) 916-1908	187,193,563	108,056,161	79,137,402	366,090	CW MT PI SU
AMERICAN SAFETY RRG, INC.	VT	25448	(770) 916-1908	16,505,436	11,299,005	5,206,430	134,742	CI
AMERICAN SAVINGS LIFE INS CO	AZ	91910	(480) 835-5000	34,724,215	22,546,278	12,177,937	1,882,638	DI LI
AMERICAN SECURITY INS CO	DE	42978	(770) 763-1000	1,738,063,572	1,064,056,331	674,007,241	30,021,484	CI DI MT PI SU VE
AMERICAN SENTINEL INS CO	PA	17965	(717) 540-0600	23,876,746	11,208,898	12,667,848	1,023	CW DI MT PI VE
AMERICAN SERVICE INS CO, INC.	IL	42897	(847) 472-6700	152,460,845	116,631,668	35,829,177	(20,876)	CI MT PI SU VE
AMERICAN SOUTHERN HOME INS CO	FL	41998	(800) 543-2644	120,234,452	88,075,220	32,159,233	528,229	CI MT PI SU VE
AMERICAN SOUTHERN INS CO	KS	10235	(404) 266-9599	98,106,892	59,390,364	38,716,528	881,839	CI PI SU VE
AMERICAN SPECIALTY HEALTH INS CO	IL	84697	(619) 578-2000	8,366,731	708,095	7,658,636	0	DI LI
AMERICAN STANDARD INS CO OF WISCONSIN	WI	19283	(608) 249-2111	358,875,307	70,551,713	288,323,594	22,641,137	CI MT PI VE
AMERICAN STATES INS CO	IN	19704	(617) 357-9500	1,734,629,076	1,404,604,957	330,024,119	2,630,535	CW DI MT PI SU VE
AMERICAN STATES INS CO OF TEXAS	TX	19712	(617) 357-9500	26,517,476	3,686,578	22,830,898	0	CW DI MT PI VE
AMERICAN STATES PREFERRED INS CO	IN	37214	(617) 357-9500	187,098,362	151,958,812	35,139,550	0	CI MT PI SU VE
AMERICAN STERLING INS CO	CA	40800	(949) 545-6408	15,892,800	2,427,631	13,465,169	301,391	CI MT PI SU VE
AMERICAN STRATEGIC INS CORP.	FL	10872	(727) 821-8765	393,096,699	230,231,018	162,865,681	5,930,713	CI MT PI
AMERICAN SUMMIT INS CO	TX	19623	(254) 399-0626	37,801,375	12,585,331	25,216,044	11,628,902	CI DI MT PI SU VE
AMERICAN SURETY CO	IN	31380	(317) 875-8700	13,504,931	2,655,048	10,849,883	72,646	SU
AMERICAN TRUCKING AND TRANSPORTATION INS. CO., A RRG	MT	11534	(406) 523-3934	13,854,256	9,636,891	4,217,365	0	CI VE
AMERICAN UNDERWRITERS LIFE INS CO	AZ	92649	(316) 794-2200	81,089,699	67,845,721	13,243,977	490,195	DI LI
AMERICAN UNITED LIFE INS CO	IN	60895	(317) 285-1877	16,537,474,423	15,725,259,540	812,214,883	20,311,432	DI LI VA VL
AMERICAN ZURICH INS CO	IL	40142	(847) 605-6000	227,310,189	79,547,480	147,762,709	13,634,046	CW DI MT PI SU VE

Company Names: Authorized Lines:

 CO = COMPANY
 CORP = CORPORATION
 INS = INSURANCE
 RRG = RISK RETENTION GROUP

 CE = CERTIFICATE OF EXEMPTION (WITH LINES OF AUTHORITY)
 CI = CASUALTY
 CP = CAPTIVE INSURER
 CW = CASUALTY WITH WORKERS' COMPENSATION
 DI = DISABILITY
 DS = DENTAL SERVICE

 HC = HEALTH CARE SERVICES ORGANIZATION
 HS = HOSPITAL SERVICE
 LC = LIFE CARE PROVIDER
 LP = LIFE CARE PROVIDER PROVISIONAL PERMIT

 LI = LIFE
 LR = LIFE AND DISABILITY REINSURANCE
 MG = MORTGAGE GUARANTY
 MR = MECHANICAL REIMBURSEMENT REINSURANCE
 MS = MEDICAL SERVICE

 MT = MARINE AND TRANSPORTATION OS = OPTOMETRIC SERVICE
 PD = PREPAID DENTAL PLAN
 PI = PROPERTY
 PL = PREPAID LEGAL

 RG = DOMESTIC RISK RETENTION GROUP
 SU = SURETY
 TI = TITLE
 UR = UNAFFILIATED CREDIT LIFE AND DISABILITY REINSURANCE
 VA = VARIABLE ANNUITY

 VE = VEHICLE
 VL = VARIABLE LIFE
 UR = UNAFFILIATED CREDIT LIFE AND DISABILITY REINSURANCE
 VA = VARIABLE ANNUITY

Financial information is as of 12/31/2010 unless alternative fiscal year end is indicated. † Fiscal year financial information due August 1 or November 1, 2011 pursuant to A.R.S. § 20-1083. ‡ Financial information was not required during this period or is not available due to regulatory action or notification of merger or withdrawal.

All RECAS TIST CHOICE HEALTH PLANS, INC. Sc T/17 B/03 T/2,43,7/4 B/12,03 JJJZ,246 JJJZZ,246 JJJZZ,247 JJZZ,247 JJZZ,247 JJZZ,247 JJZZ,247 JJZZ,247 JJZZZ,247 JJZZZ,247 JJZZZ,247 JJZZZ,247 JJZZZ,247 JJZZZ,247 JJZZZZ JZZZZZ JZZZZZZ JZZZZZZZ JZZZZZZZZ JZZZZZZZZZZZZZZZZZZZZZZZZZZZZZZZZZZZZ	NAME	AUTHORIZED IN A		TELEPHONE	ASSETS	LIABILITIES	CAPITAL & SURPLUS	ARIZONA PREMIUMS	AUTHORIZED LINES
MAREGUADE DREG, INC. VI 1211 182 299 400 12 94/480 5.20.009 7.114.640 6.20.00 AMERIGUAD BREG, INC. PA 948 92 215 544.440 17.142.460 505.222.81 72.23.737.8 0 0.00 AMERIGUAD STATUS ONE PA 9882 215 554.440 17.142.450 66.01 17.143.460 0.0 0.00<	AMERICA'S 1ST CHOICE HEALTH PLANS, INC.	SC	12910	(803) 748-4533	12,743,774	8,921,350			DI
AMERIVEACTIVINES CO* PA 988 07 247 249 1.22 202.020 0.52 22.010 77.23 78.748 0 0 AMERINE CLIPINE CLIPARATTY CORP PA 3022 213 564 630 17.13 C.B 60.81 17.07.138 0 M AMERINE CLIPIE INS CO AF VI 600 7254 544 France Information Not Available 57.257.41 57.257.	AMERICO FINANCIAL LIFE AND ANNUITY INS CO	TX	61999	(816) 391-2000	3,628,279,596	3,275,665,377	352,614,219	11,114,552	DI LI
AMERING GLABANTY CORP PA 3007 2713 544 400 17.142.48 40.01 17.147.478 0.0 MIM AMERING GLABANTY CORP PA 2020 44.287.444 45.367.840 4.0 GLABANTY AMERISKE INS CO PA V 400 4021244 404234.44 45.367.840 4.00 47.00	AMERIGUARD RRG, INC.	VT	12171	(802) 229-5042	12,994,748	5,820,099	7,174,649	48,262	CI VE
AMERIPRISE INS CO Wi 1294 (203 338-510 44.229.44 e68.24 4.157.340 0 C IDI/IF W AMERISERV LIFE INS CO A2	AMERIHEALTH INS CO *	PA	93688	(215) 241-2400	1,323,602,302	551,222,518	772,379,784	0	DI LI
AMERICENT UNIT ON DO AZ ···· (acc) 245486 Financial Information Not Available † U AMERISERY LEINS CO M 1448 (010) 615-900 640,011,74 440,861,147 199,770,147 5,728,483 (CW MT PS) U AMERISURE NUTLUI, INS CO M 1000 (140,427-790 5,738,443 643,012,744 464,810,114 199,770,147 5,728,483 (CW MT PS) U AMERISURE PARTNES INS CO M 1000 (140,427-790 5,738,443 643,012,014 2664,023,04 2664,	AMERIN GUARANTY CORP	PA	30872	(215) 564-6600	17,142,436	68,041	17,074,395	0	MG
AMERISURE INS CO MI 19488 (0) 0) 15000 (40.81).294 44.84.81.147 199.701.47 5.725.483 CW MT PIS UV AMERISURE MUTUAL INS CO MI 2339.6 (44) 0.15.000 1.062.749.106 63.302.777 2.37.1.834 CW MT PIS UV AMERISURE PARTNERS INS CO MI 11050 (449.427.739) 57.337.454 46.631.018 1.0302.777 2.37.1.834 CW MT PIS UV AMERISURE PARTNERS INS CO MI 11050 (449.427.739) 57.337.454 46.631.018 1.0308.075.35 42.490.39 OUR MT PIS UV AMERISSUREC CO LE 21326 (249.442.739 57.347.413 (249.437.453.25 14.443.456 1.038.077 7.37.457.45 OUR INT PIS UV AMECA SURFACC CO LE 4298 (000 67.246 314.124.166 22.42.022.66 81.468.900 10.469 CUR INT PIS UV AMICA LIFE INS CO CAMISAS, INC. MI 1748.7198 1748.7192.0122.83 184.69.900 10.469.90 10.149.192.00 10.149.192.00 10.149.192.00 10.149.192.00 10.149.192.00 10.149.192.00 <td>AMERIPRISE INS CO</td> <td>WI</td> <td>12504</td> <td>(920) 330-5100</td> <td>44,229,464</td> <td>655,624</td> <td>43,573,840</td> <td>0</td> <td>CI DI MT PI VE</td>	AMERIPRISE INS CO	WI	12504	(920) 330-5100	44,229,464	655,624	43,573,840	0	CI DI MT PI VE
AMERISURE MULTUAL INS CO MI 2339 CP40 01550.00 1,756.100.463 1082,749.86 673.350.777 2,573.834 CWI MT PS UV AMERISURE PLATTHERS INS CO MI 11660 (400,462-799) 57.339,464 46.431.018 10.084.46 0 CWI MT PS UV AMER XISSURANCE CO III 2749 (423) 46.431.018 10.084.46 0 CWI MT PS UV AMEX ASSURANCE CO III 2749 (423) 46.231.421 2.46.447.282 10.485.708 44.835.00 CWI DIT PS UV AMEX ASSURANCE CO III 2749 (423) 46.237.467.226 10.485.70 4.463 CWI DIT PS UV AMEX ASSURANCE CO III 1746 10.444.150 80.83.42.386 185.847.127 17.65.75 T.65.77 AMICA MUTUAL INS CO III 1976 4010 346.400 4.809.433.731 18.96.412 2.463.272 10.82.413 0.107.417 10.43.431 10.104.41 IIII PS UV AMICA IJFE INS CO CH 1897 4.4010 8000 2.863.423<	AMERISERV LIFE INS CO	AZ		(602) 254-5866	Fir	ancial Informatio	n Not Available	†	UR
AMERISURE PARTNERS INS CO MI 11169 (248) 426-797 57.339.454 46.631.018 10.708.436 0 CW PS JV AMERISURE PARTNERS INS CO II 1126 (249) 427.122 7.124.569.433 5.793.492.844 1330.875.87 24.590.290 DI UVAV AMER XASSURANCE CO II 2792 (623) 497.3233 266.473.27 5.004.64 13.30.875.87 24.590.29 DI UVAV AMER XASSURANCE CO II 2792 (603) 497.3246 314.124.16 222.502.266 81.603.900 10.03.65 CW DIMT PS IV AMGLA ILFE INS CO PRI 702 101.344.000 124.41.150 22.360.226 18.659.122 70.57.7 CI IT PS IV AMICA ILFE INS CO PRI 199 (01) 344.600 124.41.150 23.40.227.25 102.43.178 24.60.28 124.11.16 124.41.08 124.41.08 124.41.08 124.41.08 124.41.08 124.41.08 124.41.08 124.41.08 124.41.08 124.41.08 124.41.08 124.41.08 124.41.08 124.41.08 124.41.08 124.41.08 12	AMERISURE INS CO	MI	19488	(810) 615-9000	640,831,294	440,861,147	199,970,147	5,725,483	CW MT PI SU VE
AMERITAS LIFE INS CORP. INE 61301 (4/2) 67.1122 7.124.569.433 5.79.267.264 1.30.075.587 24.590.209 DILLVA V AMERITAS LIFE INS CO II. 2728 (623) 422.9233 266.947.3264 15.300.276.553 4.200.316 CW DIMT PS UV AMERITAS LIFE INS CO OK 6020 671.9232 5.004.662 10.488.590 4.635 OV DIMT PS UV AMEGIAS LIFE INS CO RI 7222 601.0134.600 10.489.090 710.411.85 10.488.590 4.645 OV DIMT PS UV AMICA MUTUAL INS CO RI 7222 601.0134.6000 409.908.711 1.141.796.490 240.327.90 10.2.63 CM IT PS UV AMICA MUTUAL INS CO CANNARTUST INS CO RANSAR, INC. RI 976.627.91 1.431.714.166 232.91.71.73 15.986.122 12.177.52 10.2.03 CM IT PS UV ANCA MUTUAL INS CO CAN TER SUN RANSAR, INC. RI 926.97 72.16.971 1.430.141 COV IT PS UV ANCA MUTUAL INS CO CAN RANSAR S0.335.7300	AMERISURE MUTUAL INS CO	MI	23396	(248) 615-9000	1,756,100,663	1,082,749,886	673,350,777	2,573,834	CW MT PI SU VE
AMEX ASSURANCE CO II 2792 6231 472-333 266,947,280 640,337.45 206,513.555 4,260,315 CV DI MT PIS UV AMERST INS CO OK 6230 601) 966-2028 15,493.272 5.004.682 104.86.590 4.635 OII AMGUARD INS CO PA 4230 6000 67.2465 314,124.166 232.502.266 81.403.900 103.690 OI MI PIS UV AMICA LIFE INS CO RI 72222 (01) 334.6000 1.024.01.598 638.42.386 185.99.122 172.175.27 OI LI AMICA MUTUAL INS CO RI 1976 (21) 336.6000 4.809.088.711 1.748.794.69 2.340.329.522 19.653.712 OI VIT PI SU V AMICA MUTUAL INS CO RS 1596 1240 5.008.000 14.307.600 5.007.613 14.241.24 108.23.720 OI VIT PI SU V ANCHAR MEST INS CO OFFANSAS, INC. RS 1596 124.012.443 2.940.29.722 10 CI MIT PI SU V ANCHAR MEST INS CO OFFANSAS, INC. RA 1596 124.012.4433 2.296.13.31 14.201.21.400	AMERISURE PARTNERS INS CO	MI	11050	(248) 426-7939	57,339,454	46,631,018	10,708,436	0	CW PI SU VE
MARIFEST INS CO OK 60250 6019 956-2028 15.492.272 5.004.682 10.488.590 4.6.35 D II AMGUARD INS CO PA 42300 6001 965-2028 11.642.4156 2325.202.66 81.603.900 10.846 C.W DIMT PISU V AMICA LIFE INS CO RI 72222 (401) 334.600 1.624.941.508 88.434.2366 186.549.122 705.257 CIMT PISU V AMICA LIFE INS CO RI 19976 (401) 334.6000 28.613.773 15.996.122 12.171.662 102.65 CIMT PISU V AMICA MUTUAL INS CO CA 4001 (850) 527.300 84.505.460 63.007.76 12.474.97 2.443.89 CIMT PISU V ANCH ST INS CO OF KANSAS, INC. FI 3766 (904) 354.590 73.573.80 24.402.843 23.902.67 21.261.917 1.430.141 CIMT PISU V ANCH ST INS CO FI 3766 900 354.590 703.573.80 24.405.30 20.61.017 1.440.12.14 50.838.35 DI U MA ANTINUTY INVESCIORS LIFE INS CO FI 92.66 90.93.573.80 </td <td>AMERITAS LIFE INS CORP.</td> <td>NE</td> <td>61301</td> <td>(402) 467-1122</td> <td>7,124,569,433</td> <td>5,793,692,846</td> <td>1,330,876,587</td> <td>24,590,209</td> <td>DI LI VA VL</td>	AMERITAS LIFE INS CORP.	NE	61301	(402) 467-1122	7,124,569,433	5,793,692,846	1,330,876,587	24,590,209	DI LI VA VL
NAMEGUARD PA 42390 (100) 673/2465 314,124,166 2325,202,266 81,603,900 10.369 CW DI MT PIS IV AMICA LIFE INS CO RI 7222 (10) 334.4000 1,024,041,508 88,842,386 186,699,122 705,257 CI I AMICA MUTUAL INS CO RI 19976 (10) 334.4000 4,089,088,711 1748,759,459 2,30,329,252 196,51,723 CI MT PIS IV AMICA MUTUAL INS CO CA 40010 (836) 527,4600 84,565,460 63,007,741 21,497,499 2,443,589 CI MT PI VI ANCHOR GENERAL INS CO CA 40010 (836) 527,4000 84,565,460 63,007,741 21,497,499 2,443,589 CI MT PI VI ANNUTY INVESTORS LIFE INS CO CH 376,57 70,143,3131 142,012,110 5,038,305 DI LI VA VI ANTHEM INS CO, INC. FY Ending 0927200 CI CH 640,433,889 50,727,277 70,620 5,36,207 RI AQLIAGUARDIAN INS CO, INC. FY Ending 09272001	AMEX ASSURANCE CO	IL	27928	(623) 492-3233	266,947,280	60,433,745	206,513,535	4,260,315	CW DI MT PI SU VE
AMACA LIFE INS CO RI 7222 CH01 334-600 1.024.041-508 838.342.366 185.699.122 705.257 CL AMICA LIFE INS CO RI 19976 (401) 334-600 4.699.088.711 1.748.739.469 2.340.329.252 19.63.172 CL MT PLV AMICA LIFE INS CO CA 4001 6858 527.3600 84.505.460 63.007.761 21.477.652 102.283 CL MT PLV ANCHOR GENERAL INS CO CA 4001 6858 527.3600 84.505.460 63.007.761 21.477.697 2.443.899 CL MT PLV ANNESTHESIOLOGISTS PROFESSIONAL ASSURANCE CO FL 37656 (904) 354.5910 70.507.184 43.239.267 27.261.917 1.430.141 CC ANNUTY INVESTORS LIFE INS CO CH 93.61 (513) 357.330 2.440.028.453 2.246.07.80.730 736.622.72 O CL DI LIV AV ANTHEM LIFE INS CO HN 60.09 61.41 433.8855 328.137.29 74.63.738 71.64.514 38.690 CD LI APPLE INS CO.INC. FV Ending 09270710 AZ (602) 653.4851 <td>AMFIRST INS CO</td> <td>OK</td> <td>60250</td> <td>(601) 956-2028</td> <td>15,493,272</td> <td>5,004,682</td> <td>10,488,590</td> <td>4,635</td> <td>DI LI</td>	AMFIRST INS CO	OK	60250	(601) 956-2028	15,493,272	5,004,682	10,488,590	4,635	DI LI
AMICA MUTUAL INS CO RI 19976 (401) 334-600 4.089,888,711 1.748,759,49 2.340,379,252 19,653,172 CI MT P V AMTRUST INS CO OF KANSAS, INC. KS 1956 (214) 360-8000 28.613,773 15.896,122 12,717,652 102,263 CM MT PI SUV ANCHOR GENERAL INS CO CA 40010 (858) 527-3000 84.505,460 63.007,761 21,477,099 2,443,359 CI MT PI V ANSETHESIOLOGISTS PROFESSIONAL ASSURANCE CO FL 3766 (904) 354-5910 70,501,184 43.239,267 27,241,917 1,430,141 CI MT PI V ANSETHESIOLOGISTS PROFESSIONAL ASSURANCE CO FL 3766 (904) 354-5910 70,501,184 43.239,267 27,241,917 1,430,141 CI DI VA ANTHEM INS COMPANIES, INC. IN 28207 (317) 488-6000 2.894,423,504 2.067,800,780 736,622,724 0 CI DI PI V ANTHEM INS CO, INC. FV Ending 09/27/2010 AZ ···· (602) 453-4851 FINARCIAL INFORMONIC NOL Available C C APPLIE INS CO, INC. FV Ending 09/127/2010	AMGUARD INS CO	PA	42390	(800) 673-2465	314,124,166	232,520,266	81,603,900	103,659	CW DI MT PI SU VE
AMTRUIST INS CO OF KANSAS, INC. KS 15954 (214) 360-8000 28.613.773 15.896,122 12.777.652 102.263 CVM IT PISUV ANCHOR GENERAL INS CO CA 40010 (856) 527.3600 84.505.460 63.007.761 21.497.699 2.443.859 CI MT PI SUV ANCHOR GENERAL INS CO FL 37656 (904) 354.5910 70.501,184 43.239.267 27.261,917 1.430.141 CI MT PI V ANNUTY INVESTORS LIFE INS CO CH 93661 (513) 357.3300 2.440.028.453 2.296.016.313 142.012.140 5.038.305 DI LU AV ANTHEM LIFE INS CO IN 6109 (614) 433.8855 326.137.295 2.54.673.781 71.463.514 396.692 CI DI PI V ANTHEM LIFE INS CO, INC. FV Ending 097/72010 AZ ···· (602) 947.7323 71.459.887 50.787.287 20.672.600 5.376.207 CR ADUAGUARDIAN INS CO, INC. FV Ending 097/72010 AZ ···· (602) 427.3234 71.459.887 50.787.287 20.672.600 5.376.207 CR ARAGU INS CO, INC. <td< td=""><td>AMICA LIFE INS CO</td><td>RI</td><td>72222</td><td>(401) 334-6000</td><td>1,024,041,508</td><td>838,342,386</td><td>185,699,122</td><td>705,257</td><td>LI</td></td<>	AMICA LIFE INS CO	RI	72222	(401) 334-6000	1,024,041,508	838,342,386	185,699,122	705,257	LI
ANCHOR GENERAL INS CO CA 40010 (589) 527.3600 84.505.460 6.300.77.61 21.497.699 2.443.859 CI MT P V ANESTHE SIGLOCIGISTS PROFESSIONAL ASSURANCE CO FL 376.56 (904) 354-5910 70.501.184 43.239.67 27.26.1917 1.430.141 (0.0010) (0.0010) (0.0010)	AMICA MUTUAL INS CO	RI	19976	(401) 334-6000	4,089,088,711	1,748,759,459	2,340,329,252	19,653,172	CI MT PI VE
ANESTHESIOLOGISTS PROFESSIONAL ASSURANCE CO FL 37656 (904) 354-5910 70.501.184 43.239.267 27.261.917 1.430.111 CO ANNUTY INVESTORS LIFE INS CO OH 9361 (513) 357.3300 2.440.028.453 2.298.016.313 142.012.140 5.038.05 DILLVAV ANNUTY INVESTORS LIFE INS CO IN 2207 (317) 488-6000 2.804.423.544 2.067.800.780 73.65.22.724 0 CID IP V ANTHEM LIFE INS CO IN 61069 6144 433.8855 326.137.295 254.673.781 71.463.514 396.692 OID IL VAV ANTHEM LIFE INS CO, INC. FY Ending 09/277200 AZ 602) 996.7600 Financial Information Not Available C AQUAGUARDIAN INS CO, INC. AZ AZ 1198 602/92.574.501 51.023.280 15.223.714 38.799.566 400.981 P ARCADIAN HEALTH PLAN, INC. AZ AZ 602/10 53.4815 51.023.280 15.223.714 38.799.566 400.981 P ARCADIAN HEALTH PLAN, INC. MA 1215 (510) 832.6311	AMTRUST INS CO OF KANSAS, INC.	KS	15954	(214) 360-8000	28,613,773	15,896,122	12,717,652	102,263	CW MT PI SU VE
ANNUITY INVESTORS LIFE INS CO OH 9364 (513) 357-3300 2.440.028.453 2.298.016.313 142.012.140 5.038.305 DI LI VA VA ANTHEM INS COMPANIES, INC. IN 28207 (317) 488.4000 2.804.423.504 2.067,800,780 736.622,724 0 CI DI PIV ANTHEM INS COMPANIES, INC. FY Ending 09/27/210 AZ ··· (602) 967-600 Financial Information Not Available C APPLE INS CO, INC. FY Ending 09/27/210 AZ ··· (602) 967-600 Financial Information Not Available C APPLE INS CO, INC. FY Ending 09/27/210 AZ ··· (602) 967-600 Financial Information Not Available C APPLE INS CO, INC. FY Ending 09/27/210 AZ ··· (602) 965-7600 Financial Information Not Available C AQUAGUARDIAN INS CO, INC. AZ 11598 (602) 427.3234 71,459.887 50.787.287 20.072.600 5.376.207 ARAG INS CO IN 4143 8173.928 517.246.120 51.872.861 5.376.207 0 CW M M 911 1 1	ANCHOR GENERAL INS CO	CA	40010	(858) 527-3600	84,505,460	63,007,761	21,497,699	2,443,859	CI MT PI VE
ANTHEM INS COMPANIES, INC. IN 28207 (317) 488-6000 2,804,423,504 2,067,800,780 736,622,724 0 CID IP IV ANTHEM INS COMPANIES, INC. IN 61069 (614) 433-8855 326,137,295 254,673,781 71,663,514 396,692 DIL APPLE INS CO, INC. FY Ending 09/27/201 AZ (602) 996-7600 Financial Information Not Available C AQUAGUARDIAN INS CO, INC. AZ 1158 (602) 427-3234 71,459,887 50.787,287 20,672,600 5,376,207 Riv AQUAGUARDIAN INS CO, INC. AZ 1158 (602) 427-3234 71,459,887 50.787,287 20,672,600 5,376,207 Riv AQUAGUARDIAN INS CO, INC. AZ 1 (602) 635-4851 Financial Information Not Available C C ARRA IN S CO IA 34738 (515) 246-1200 54,022,280 15.223,714 48,090,103 H ARCADIAN HEALTH PLAN, INC. WA 1215 (510) 832-0311 92,312,811 47,639,941 44,732,871 48,090,103 O CW M	ANESTHESIOLOGISTS PROFESSIONAL ASSURANCE	CE CO FL	37656	(904) 354-5910	70,501,184	43,239,267	27,261,917	1,430,141	CI
ANTHEM LIFE INS CO IN 6106 ⁹ (614) 433.8855 326,137.295 254,673,781 71,463,514 396,692 DIL APPLE INS CO, INC. FY Ending 09/27/201 AZ	ANNUITY INVESTORS LIFE INS CO	OH	93661	(513) 357-3300	2,440,028,453	2,298,016,313	142,012,140	5,038,305	DI LI VA VL
APPLE INS CO, INC. FY Ending 09/27/2101 AZ ···· (602) 996-7600 Financial Information Not Available C APPLIED MEDICO-LEGAL SOLUTIONS RRG, INC. AZ 1159 (602) 427-3234 71,459,887 50,787,287 20,672,600 5,376,207 R AQUAGUARDIAN INS CO, INC. AZ ··· (602) 635-4851 Financial Information Not Available C ARAG INS CO IA 3478 (515) 246-1200 54,023,280 15,233,711 38,799,566 400,981 P ARCADIAN HEALTH PLAN, INC. WA 1215 (510) 82-0311 92,372,811 47,639,941 47,732,871 48,090,103 (CW WT P15U V ARCH INDEMINITY INS CO MA 1150 (201) 743-4000 1,928,02,645 1,312,219,778 615,782,867 19,281,519 CW DI MT P15U V ARCH REINSURANCE CO MA 1150 (201) 743-4000 1,928,02,645 1,312,219,778 615,782,867 19,281,519 CW MT P15U V ARCOA RRG, INC. NV 1317 (202) 741-5944 7,564,150 336,963,819 870,600,331 0	ANTHEM INS COMPANIES, INC.	IN	28207	(317) 488-6000	2,804,423,504	2,067,800,780	736,622,724	0	CI DI PI VE
APPLIED MEDICO-LEGAL SOLUTIONS RRG, INC. AZ 11598 (602) 427-3234 71,459,887 50,787,287 20,672,600 5,376,207 RR AQUAGUARDIAN INS CO, INC. AZ ···· (602) 635-4851 Financial Information Not Available C ARAG INS CO IA 34738 (515) 246-1200 54,023,280 15,223,714 38,799,566 400,981 P ARCADIAN HEALTH PLAN, INC. WA 12151 (510) 832-0311 92,372,811 47,639,941 44,732,871 48,090,103 H ARCH INDEMNITY INS CO NE 30830 (201) 743-4000 1.928,002,645 1.312,219,778 615,782,867 19,281,519 CW DI MT PI SU V ARCH INS CO MO 11150 (201) 743-4000 1.928,002,645 1.312,219,778 615,782,867 19,281,519 CW DI MT PI SU V ARCH REINSURANCE CO MO 11137 (202) 741-5944 7.56,847 4,767,427 2,769,420 170,379 CC ARCOA RRG, INC. NV 13177 (202) 741-5944 7.56,847 4,767,427 2,769,420 170,37	ANTHEM LIFE INS CO	IN	61069	(614) 433-8855	326,137,295	254,673,781	71,463,514	396,692	DI LI
AQUAGUARDIAN INS CO, INC. AZ ···· (602) 635-4851 Financial Information Not Available C ARAG INS CO IA 34738 (515) 246-1200 54,023,280 15,223,714 38,799,566 400,981 P ARCADIAN HEALTH PLAN, INC. WA 12151 (510) 822-0311 92,372,811 47,639,941 44,732,871 48,090,103 HH ARCH INDEMNITY INS CO NE 30830 (201) 743-4000 24,911,971 2,318,699 22,593,272 0 CW MT PI SU W ARCH INDEMNITY INS CO MO 11150 (201) 743-4000 1,928,02,645 1,312,219,778 615,782,867 19,281,519 CW DI MT PI SU W ARCH REINSURANCE CO MO 11150 (201) 743-4000 1,928,02,645 1,312,219,778 615,782,867 19,281,519 CW DI MT PI SU W ARCH REINSURANCE CO ME 10348 (973) 898-9575 1,207,564,150 336,963,819 870,600,331 0 CW DI MT PI SU W ARCOA RRG, INC. NV 1317 (202) 741-5944 7,564,847 4,767,427 2,769,420 <td< td=""><td>APPLE INS CO, INC.</td><td>FY Ending 09/27/2010 AZ</td><td></td><td>(602) 996-7600</td><td>Fi</td><td>nancial Information</td><td>on Not Available</td><td>:</td><td>CP</td></td<>	APPLE INS CO, INC.	FY Ending 09/27/2010 AZ		(602) 996-7600	Fi	nancial Information	on Not Available	:	CP
ARAG INS CO IA 34738 (515) 246-1200 54,023,280 15,223,714 38,799,566 400,961 P ARCADIAN HEALTH PLAN, INC. WA 12151 (510) 832-0311 92,372,811 47,639,941 44,732,871 48,090,103 H ARCH INDEMNITY INS CO NE 30830 (201) 743-4000 14,911,971 2,318,699 22,593,272 0 CW MT PI SU V ARCH INS CO MO 11150 (201) 743-4000 1,928,002,645 1,312,219,778 615,782,867 19,281,519 CW DI MT PI SU V ARCH REINSURANCE CO NE 10348 (973) 898-9575 1,207,564,150 336,663,819 870,600,331 0 CW DI MT PI SU V ARCOA RRG, INC. NV 13177 (202) 741-5944 7,536,847 4,767,427 2,769,420 170,379 CC ARGONAUT GREAT CENTRAL INS CO IL 19860 (210) 321-8400 70,458,211 10,844,781 59,613,431 1,459,617 CW MT PI SU V ARGONAUT GREAT CENTRAL INS CO IL 19801 (800) 470-7958 1,383,260,093 1,004,373,999 378,886,095 1,862,409 CW MT PI SU V <t< td=""><td>APPLIED MEDICO-LEGAL SOLUTIONS RRG, INC.</td><td>AZ</td><td>11598</td><td>(602) 427-3234</td><td>71,459,887</td><td>50,787,287</td><td>20,672,600</td><td>5,376,207</td><td>RG</td></t<>	APPLIED MEDICO-LEGAL SOLUTIONS RRG, INC.	AZ	11598	(602) 427-3234	71,459,887	50,787,287	20,672,600	5,376,207	RG
ARCADIAN HEALTH PLAN, INC. WA 12151 (510) 832-0311 92,372,811 47,639,941 44,732,871 48,090,103 H ARCH INDEMNITY INS CO NE 30830 (201) 743-4000 24,911,971 2,318,699 22,593,272 0 CW MT PI SU V ARCH INDEMNITY INS CO MO 11150 (201) 743-4000 1,928,002,645 1,312,219,778 615,782,867 19,281,519 CW DI MT PI SU V ARCH REINSURANCE CO NE 10348 (973) 898-9575 1,207,564,150 336,963,819 870,600,331 0 CW DI MT PI SU V ARCHITECTS & ENGINEERS INS CO, INC., A RRG DE 44148 (800) 437-2342 20,406,619 11,312,530 9,094,089 0 C ARCOA RRG, INC. NV 1317 (202) 741-5944 7,536,847 4,767,427 2,769,420 170,379 C C ARGONAUT GREAT CENTRAL INS CO IL 19806 (210) 321-8400 70,458,211 10.844,781 59,613,431 1,459,617 CW MT PI SU V ARGONAUT-SOUTHWEST INS CO IL 19801 (800) 470-7958 1,383,260,093 1,004,373,999 378,886,095 1,862,409 C	AQUAGUARDIAN INS CO, INC.	AZ		(602) 635-4851	Fi	nancial Information	on Not Available	•	CP
ARCH INDEMNITY INS CO NE 30830 (201) 743-4000 24,911,971 2,318,699 22,593,272 0 CW MT PI SU V ARCH INS CO MO 11150 (201) 743-4000 1,928,002,645 1,312,219,778 615,782,867 19,281,519 CW DI MT PI SU V ARCH REINSURANCE CO NE 10348 (973) 898-9575 1,207,564,150 336,963,819 870,600,331 0 CW DI MT PI SU V ARCH REINSURANCE CO NE 10348 (973) 898-9575 1,207,564,150 336,963,819 870,600,331 0 CW DI MT PI SU V ARCH REINSURANCE CO NE 10348 (973) 898-9575 1,207,564,150 336,963,819 870,600,331 0 CW DI MT PI SU V ARCH REINSURANCE CO NV 13177 (202) 741-5944 7,536,847 4,767,427 2,769,420 170,379 0 0 ARGONAUT GREAT CENTRAL INS CO IL 19806 (210) 321-8400 70,458,211 10.844,781 59,613,431 1,459,617 CW MT PI SU V ARGONAUT-INIS CO IL 19801 (800) 470-7958 1,383,260,093 1,004,373,999 378,886,095 1,862,409 CW MT PI SU V	ARAG INS CO	IA	34738	(515) 246-1200	54,023,280	15,223,714	38,799,566	400,981	PL
ARCH INS CO MO 11150 (201) 743-4000 1,928,002,645 1,312,219,778 615,782,867 19,281,519 CW DI MT PI SU VI ARCH REINSURANCE CO NE 10348 (973) 898-9575 1,207,564,150 336,963,819 870,600,331 0 CW DI MT PI SU VI ARCH REINSURANCE CO NE 10348 (973) 898-9575 1,207,564,150 336,963,819 870,600,331 0 CW DI MT PI SU VI ARCHITECTS & ENGINEERS INS CO, INC., A RRG DE 44148 (800) 437-2342 20,406,619 11,312,530 9,094,089 0 CW DI MT PI SU VI ARCOA RRG, INC. NV 1317 (202) 741-5944 7,536,847 4,767,427 2,769,420 170,379 CW MT PI SU VI ARGONAUT GREAT CENTRAL INS CO IL 19860 (210) 321-8400 70,458,211 10,844,781 59,613,431 1,459,617 CW MT PI SU VI ARGONAUT-INS CO IL 19801 (800) 470-7958 1,383,260,093 1,004,373,999 378,886,095 1,862,409 CW MT PI SU VI ARGONAUT-SOUTHWEST INS CO IL 19828 (800) 470-7958 43,098,072 18,516,142 24,581,930 333,187	ARCADIAN HEALTH PLAN, INC.	WA	12151	(510) 832-0311	92,372,811	47,639,941	44,732,871	48,090,103	HC
ARCH REINSURANCE CO NE 10348 (973) 898-9575 1,207,564,150 336,963,819 870,600,331 0 CW DI MT PI SU VI ARCH REINSURANCE CO DE 44148 (800) 437-2342 20,406,619 11,312,530 9,094,089 0 CC ARCOA RRG, INC. NV 13177 (202) 741-5944 7,536,847 4,767,427 2,769,420 170,379 CC ARGONAUT GREAT CENTRAL INS CO IL 19800 (210) 321-8400 70,458,211 10,844,781 59,613,431 1,459,617 CW MT PI SU VI ARGONAUT INS CO IL 19801 (800) 470-7958 1,383,260,093 1,004,373,999 378,886,095 1,862,409 CW MT PI SU VI ARGONAUT-MIDWEST INS CO IL 19801 (800) 470-7958 43,098,072 18,516,142 24,581,930 333,187 CW MT PI SU VI ARGONAUT-SOUTHWEST INS CO IL 19844 (210) 321-8400 18,204,380 2,186,761 16,017,619 0 CW MT PI SU VI ARGONAUT-SOUTHWEST INS CO IL 19844 (210) 321-8400 18,204,380 2,186,761 16,017,619 0 CW MT PI VI <tr< td=""><td>ARCH INDEMNITY INS CO</td><td>NE</td><td>30830</td><td>(201) 743-4000</td><td>24,911,971</td><td>2,318,699</td><td>22,593,272</td><td>0</td><td>CW MT PI SU VE</td></tr<>	ARCH INDEMNITY INS CO	NE	30830	(201) 743-4000	24,911,971	2,318,699	22,593,272	0	CW MT PI SU VE
ARCHITECTS & ENGINEERS INS CO, INC., A RRG DE 44148 (800) 437-2342 20,406,619 11,312,530 9,094,089 0 0 0 ARCOA RRG, INC. NV 1317 (202) 741-5944 7,536,847 4,767,427 2,769,420 170,379 0 <	ARCH INS CO	МО	11150	(201) 743-4000	1,928,002,645	1,312,219,778	615,782,867	19,281,519	CW DI MT PI SU VE
ARCOA RRG, INC. NV 13177 (202) 741-5944 7,536,847 4,767,427 2,769,420 170,379 O ARGONAUT GREAT CENTRAL INS CO IL 19800 (210) 321-8400 70,458,211 10.844,781 59,613,431 1,459,617 CW MT PI SU V ARGONAUT INS CO IL 19801 (800) 470-7958 1,383,260,093 1,004,373,999 378,886,095 1,862,409 CW MT PI SU V ARGONAUT-MIDWEST INS CO IL 19828 (800) 470-7958 43,098,072 18,516,142 24,581,930 333,187 CW MT PI SU V ARGONAUT-SOUTHWEST INS CO IL 19844 (210) 321-8400 18,204,380 2,186,761 16,017,619 0 CW MT PI SU V ARGONAUT-SOUTHWEST INS CO IL 19844 (210) 321-8400 18,204,380 2,186,761 16,017,619 0 CW MT PI V ARISE BOILER INSPECTION AND INS CO RRG KY 13580 (502) 489-6110 2,040,435 596,427 1,444,008 2,436 CC ARIZONA AUTOMOBILE INS CO AZ 11805 (480) 413-9173 6,048,051 2,676,861 3,371,190 4,129,499 V	ARCH REINSURANCE CO	NE	10348	(973) 898-9575	1,207,564,150	336,963,819	870,600,331	0	CW DI MT PI SU VE
ARGONAUT GREAT CENTRAL INS CO IL 19860 (210) 321-8400 70,458,211 10,844,781 59,613,431 1,459,617 CW MT PI SU VI ARGONAUT INS CO IL 19801 (800) 470-7958 1,383,260,093 1,004,373,999 378,886,095 1,862,409 CW MT PI SU VI ARGONAUT-MIDWEST INS CO IL 19828 (800) 470-7958 43,098,072 18,516,142 24,581,930 333,187 CW MT PI SU VI ARGONAUT-SOUTHWEST INS CO IL 19844 (210) 321-8400 18,204,380 2,186,761 16,017,619 0 CW MT PI SU VI ARGONAUT-SOUTHWEST INS CO IL 19844 (210) 321-8400 18,204,380 2,186,761 16,017,619 0 CW MT PI VI ARGONAUT-SOUTHWEST INS CO IL 19844 (210) 321-8400 18,204,380 2,186,761 16,017,619 0 CW MT PI VI ARISE BOILER INSPECTION AND INS CO RRG KY 13580 (502) 489-6110 2,040,435 596,427 1,444,008 2,436 CC ARIZONA AUTOMOBILE INS CO AZ 11805 (480) 413-9173 6,048,051 2,676,861 3,371,190 4,129,499 V <td>ARCHITECTS & ENGINEERS INS CO, INC., A RRG</td> <td>DE</td> <td>44148</td> <td>(800) 437-2342</td> <td>20,406,619</td> <td>11,312,530</td> <td>9,094,089</td> <td>0</td> <td>CI</td>	ARCHITECTS & ENGINEERS INS CO, INC., A RRG	DE	44148	(800) 437-2342	20,406,619	11,312,530	9,094,089	0	CI
ARGONAUT INS CO IL 19801 (800) 470-7958 1,383,260,093 1,004,373,999 378,886,095 1,862,409 CW MT PI SU VI ARGONAUT-MIDWEST INS CO IL 19828 (800) 470-7958 43,098,072 18,516,142 24,581,930 333,187 CW MT PI SU VI ARGONAUT-SOUTHWEST INS CO IL 19844 (210) 321-8400 18,204,380 2,186,761 16,017,619 0 CW MT PI VI ARGONAUT-SOUTHWEST INS CO IL 19844 (210) 321-8400 18,204,380 2,186,761 16,017,619 0 CW MT PI VI ARISE BOILER INSPECTION AND INS CO RRG KY 13580 (502) 489-6110 2,040,435 596,427 1,444,008 2,436 CC ARIZONA AUTOMOBILE INS CO AZ 11805 (480) 413-9173 6,048,051 2,676,861 3,371,190 4,129,499 V	ARCOA RRG, INC.	NV	13177	(202) 741-5944	7,536,847	4,767,427	2,769,420	170,379	CI
ARGONAUT-MIDWEST INS CO IL 19828 (800) 470-7958 43,098,072 18,516,142 24,581,930 333,187 CW MT PI SU VI ARGONAUT-SOUTHWEST INS CO IL 19844 (210) 321-8400 18,204,380 2,186,761 16,017,619 0 CW MT PI VI ARISE BOILER INSPECTION AND INS CO RRG KY 13580 (502) 489-6110 2,040,435 596,427 1,444,008 2,436 C ARIZONA AUTOMOBILE INS CO AZ 11805 (480) 413-9173 6,048,051 2,676,861 3,371,190 4,129,499 V	ARGONAUT GREAT CENTRAL INS CO	IL	19860	(210) 321-8400	70,458,211	10,844,781	59,613,431	1,459,617	CW MT PI SU VE
ARGONAUT-SOUTHWEST INS CO IL 19844 (210) 321-8400 18,204,380 2,186,761 16,017,619 0 CW MT PI V ARISE BOILER INSPECTION AND INS CO RRG KY 13580 (502) 489-6110 2,040,435 596,427 1,444,008 2,436 CC ARIZONA AUTOMOBILE INS CO AZ 11805 (480) 413-9173 6,048,051 2,676,861 3,371,190 4,129,499 V	ARGONAUT INS CO	IL	19801	(800) 470-7958	1,383,260,093	1,004,373,999	378,886,095	1,862,409	CW MT PI SU VE
ARISE BOILER INSPECTION AND INS CO RRG KY 13580 (502) 489-6110 2,040,435 596,427 1,444,008 2,436 C ARIZONA AUTOMOBILE INS CO AZ 11805 (480) 413-9173 6,048,051 2,676,861 3,371,190 4,129,499 V	ARGONAUT-MIDWEST INS CO	IL	19828	(800) 470-7958	43,098,072	18,516,142	24,581,930	333,187	CW MT PI SU VE
ARIZONA AUTOMOBILE INS CO AZ 11805 (480) 413-9173 6,048,051 2,676,861 3,371,190 4,129,499 V	ARGONAUT-SOUTHWEST INS CO	IL	19844	(210) 321-8400	18,204,380	2,186,761	16,017,619	0	CW MT PI VE
	ARISE BOILER INSPECTION AND INS CO RRG	KY	13580	(502) 489-6110	2,040,435	596,427	1,444,008	2,436	CI
ARIZONA HOME INS CO AZ 38490 (602) 993-1155 17,659,475 6,612,843 11,046,632 5,492,385 CI F	ARIZONA AUTOMOBILE INS CO	AZ	11805	(480) 413-9173	6,048,051	2,676,861	3,371,190	4,129,499	VE
	ARIZONA HOME INS CO	AZ	38490	(602) 993-1155	17,659,475	6,612,843	11,046,632	5,492,385	CI PI

Company Names: Authorized Lines:

 CO = COMPANY
 CORP = CORPORATION
 INS = INSURANCE
 RRG = RISK RETENTION GROUP

 CE = CERTIFICATE OF EXEMPTION (WITH LINES OF AUTHORITY)
 CI = CASUALTY
 CP = CAPTIVE INSURER
 CW = CASUALTY WITH WORKERS' COMPENSATION
 DI = DISABILITY
 DS = DENTAL SERVICE

 HC = HEALTH CARE SERVICES ORGANIZATION
 HS = HOSPITAL SERVICE
 LC = LIFE CARE PROVIDER
 LP = LIFE CARE PROVIDER PROVISIONAL PERMIT

 LI = LIFE
 LR = LIFE AND DISABILITY REINSURANCE
 MG = MORTGAGE GUARANTY
 MR = MECHANICAL REIMBURSEMENT REINSURANCE
 MS = MEDICAL SERVICE

 MT = MARINE AND TRANSPORTATION OS = OPTOMETRIC SERVICE
 PD = PREPAID DENTAL PLAN
 PI = PROPERTY
 PL = PREPAID LEGAL

 RG = DOMESTIC RISK RETENTION GROUP
 SU = SURETY
 TI = TITLE
 UR = UNAFFILIATED CREDIT LIFE AND DISABILITY REINSURANCE
 VA = VARIABLE ANNUITY

 VE = VEHICLE
 VL = VARIABLE LIFE
 UR = UNAFFILIATED CREDIT LIFE AND DISABILITY REINSURANCE
 VA = VARIABLE ANNUITY

Financial information is as of 12/31/2010 unless alternative fiscal year end is indicated. † Fiscal year financial information due August 1 or November 1, 2011 pursuant to A.R.S. § 20-1083. ‡ Financial information was not required during this period or is not available due to regulatory action or notification of merger or withdrawal.

NAME	DOMICILE	NAIC #	TELEPHONE	ASSETS	LIABILITIES	CAPITAL & SURPLUS	ARIZONA PREMIUMS	AUTHORIZED LINES
ARIZONA NATIONAL LIFE INS CO	AZ	60018	(319) 398-7979	31,786,633	22,375,997	9,410,636	0	LR
ARK DEFENSE, INC.	AZ		(602) 337-6302	F	inancial Informati	on Not Available		CP
ARKANSAS LIFE INS CO	AZ	97551	(800) 543-2644	849,099	209,539	639,560	0	LR
ARMED FORCES INS EXCHANGE	KS	41459	(913) 727-5500	145,410,876	80,126,815	65,284,061	1,415,361	CI MT PI VE
ARROWOOD INDEMNITY CO	DE	24678	(704) 522-2000	1,975,021,565	1,653,839,282	321,182,283	30,626	CW DI MT PI SU VE
ASPEN AMERICAN INS CO	TX	43460	(860) 258-3500	73,076,797	5,106,272	67,970,525	0	CW MT PI SU
ASSET PROTECTION PROGRAM RRG, INC.	SC	12224	(843) 853-0446	3,213,199	1,127,724	2,085,475	1,071	CI
ASSOCIATED INDEMNITY CORP	CA	21865	(415) 899-2000	170,114,372	92,578,012	77,536,360	1,060,665	CW DI MT PI SU VE
ASSOCIATED INS CO FOR EXCESS	AZ		(602) 648-4040	F	inancial Informati	on Not Available	!	CP
ASSURANCE CO OF AMERICA	NY	19305	(847) 605-6000	39,766,463	20,294,026	19,472,438	2,696,945	CW DI MT PI SU VE
ASSURANCEAMERICA INS CO	SC	11558	(770) 952-0200	69,551,037	57,407,543	12,143,492	7,860,390	CI PI VE
ASSURED GUARANTY CORP.	MD	30180	(212) 974-0100	2,999,582,652	2,145,462,694	854,119,958	60,000	CI SU
ASSURED GUARANTY MUNICIPAL CORP.	NY	18287	(212) 826-0100	4,237,316,485	3,310,277,327	927,039,158	11,572,654	CI SU
ASSURED LIFE ASSOCIATION	CO	56499	(303) 792-9777	56,483,875	44,724,713	11,759,162	1,281,882	DI LI
ASSURITY LIFE INS CO	NE	71439	(402) 476-6500	2,326,324,504	2,069,441,015	256,883,486	4,227,613	DI LI
ATHENA ASSURANCE CO	CT	41769	(860) 277-0111	196,727,097	136,528,081	60,199,016	0	CW MT PI SU VE
ATLANTA INTERNATIONAL INS CO	NY	20931	(402) 916-3000	48,115,240	26,301,546	21,813,694	0	CI DI MT PI SU VE
ATLANTIC MUTUAL INS CO	NY	19895	(973) 408-6142	Fir	nancial Informatio	n Not Available	‡	REHABILITATION
ATLANTIC SPECIALTY INS CO	NY	27154	(781) 332-7000	59,147,371	11,829,921	47,317,450	11,952	CW MT PI SU VE
ATRADIUS TRADE CREDIT INS, INC.	MD	25422	(800) 423-6624	98,053,427	40,652,293	57,401,134	44,612	CI
ATTORNEYS' LIABILITY ASSURANCE SOCIETY, INC. A RRG	VT	10639	(312) 697-6900	185,919,207	135,084,093	50,835,114	5,729,329	CI
ATTORNEYS LIABILITY PROTECTION SOCIETY, A RRG	MT	32450	(406) 728-3113	92,462,340	59,499,798	32,962,542	66,622	CI
AURORA NATIONAL LIFE ASSURANCE CO	CA	61182	(800) 265-2652	2,902,446,704	2,560,506,429	341,940,275	699,157	DI LI
AUSTIN MUTUAL INS CO	MN	13412	(763) 657-8600	147,408,126	98,261,925	49,146,201	14,978,147	CW MT PI VE
AUTO CLUB LIFE INS CO	MI	84522	(734) 779-2085	425,590,756	359,669,755	65,921,001	103,569	DI LI
AUTOMOBILE INS CO OF HARTFORD, CT, THE	CT	19062	(860) 277-0111	978,820,852	671,333,176	307,487,676	12,010,412	CW DI MT PI SU VE
AUTOMOTIVE UNDERWRITERS INS CO, A RRG	NV	11033	(202) 741-5944	23,555,572	14,556,570	8,999,002	5,844	CI
AUTOONE INS CO	NY	34460	(781) 332-7000	67,820,658	19,586,546	48,234,112	0	VE
AUTOONE SELECT INS CO	NY	34479	(781) 332-7000	75,579,627	29,277,721	46,301,906	0	VE
AUTO-OWNERS INS CO	MI	18988	(517) 323-1200	9,853,959,091	3,772,712,410	6,081,246,681	33,415,539	CW DI MT PI SU VE
AUTO-OWNERS LIFE INS CO	MI	61190	(517) 323-1200	2,735,645,659	2,484,770,218	250,875,441	3,302,347	DI LI
AVEMCO INS CO	MD	10367	(301) 694-5700	115,385,854	44,789,373	70,596,481	838,319	CI DI MT PI SU
AVESIS INS INCORPORATED	AZ	11163	(800) 643-1132	8,338,985	3,625,622	4,713,363	3,159,124	DI
AVIATION ALLIANCE INS RRG, INC.	MT	13791	(406) 728-3113	1,150,197	421,556	728,641	0	CI
AVIVA LIFE AND ANNUITY CO	IA	61689	(515) 342-3935	45,603,044,481	43,246,970,523	2,356,073,958	283,526,475	DI LI
AXA ART INS CORP	NY	29530	(212) 415-8400	46,640,041	16,889,878	29,750,163	318,844	CI MT PI VE
AXA CORPORATE SOLUTIONS LIFE REINSURANCE CO	DE	68365	(212) 314-4224	1,276,457,700	1,011,271,945	265,185,755	0	LI
AXA EQUITABLE LIFE AND ANNUITY CO	CO	62880	(212) 314-5642	520,606,883	458,744,888	61,861,995	155,556	LI VA VL
AXA EQUITABLE LIFE INS CO	NY	62944	(212) 554-1234	135,726,109,289	131,924,824,045	3,801,285,244	117,113,287	DI LI VA VL

Company Names: Authorized Lines:

 CO = COMPANY
 CORP = CORPORATION
 INS = INSURANCE
 RRG = RISK RETENTION GROUP

 CE = CERTIFICATE OF EXEMPTION (WITH LINES OF AUTHORITY)
 CI = CASUALTY
 CP = CAPTIVE INSURER
 CW = CASUALTY WITH WORKERS' COMPENSATION
 DI = DISABILITY
 DS = DENTAL SERVICE

 HC = HEALTH CARE SERVICES ORGANIZATION
 HS = HOSPITAL SERVICE
 LC = LIFE CARE PROVIDER
 LP = LIFE CARE PROVIDER PROVISIONAL PERMIT

 LI = LIFE
 LR = LIFE AND DISABILITY REINSURANCE
 MG = MORTGAGE GUARANTY
 MR = MECHANICAL REIMBURSEMENT REINSURANCE
 MS = MEDICAL SERVICE

 MT = MARINE AND TRANSPORTATION OS = OPTOMETRIC SERVICE
 PD = PREPAID DENTAL PLAN
 PI = PROPERTY
 PL = PREPAID LEGAL

 RG = DOMESTIC RISK RETENTION GROUP
 SU = SURETY
 TI = TITLE
 UR = UNAFFILIATED CREDIT LIFE AND DISABILITY REINSURANCE
 VA = VARIABLE ANNUITY

 VE = VEHICLE
 VL = VARIABLE LIFE
 UR = UNAFFILIATED CREDIT LIFE AND DISABILITY REINSURANCE
 VA = VARIABLE ANNUITY

Financial information is as of 12/31/2010 unless alternative fiscal year end is indicated. † Fiscal year financial information due August 1 or November 1, 2011 pursuant to A.R.S. § 20-1083. ‡ Financial information was not required during this period or is not available due to regulatory action or notification of merger or withdrawal.

NAME	DOMICILE	NAIC #	TELEPHONE	ASSETS	LIABILITIES	CAPITAL & SURPLUS	ARIZONA PREMIUMS	AUTHORIZED LINES
AXA INS CO	NY	33022	(212) 658-8743	182,671,819	68,573,527	114,098,292	1,121,166	CW DI MT PI SU VE
AXA RE PROPERTY AND CASUALTY INS CO	DE	16187	Name changed	l 9/21/10, now kno	own as MOSAIC II	NS CO		
AXIS INS CO	IL	37273	(678) 746-9000	868,717,874	397,511,414	471,206,460	4,928,594	CW DI MT PI SU VE
AXIS REINSURANCE CO	NY	20370	(678) 746-9400	2,135,382,571	1,465,412,942	669,969,629	1,032,464	CW DI MT PI SU VE
AXIS SPECIALTY INS CO	CT	15610	(678) 746-9400	176,983,221	60,013,574	116,969,647	94	DI
AZUL INS CO LIMITED	AZ		(602) 427-3251	Fi	nancial Informati	on Not Available	:	CP
BADGER MUTUAL INS CO	WI	13420	(414) 383-1234	163,756,785	96,559,421	67,197,364	6,182,610	CW DI MT PI SU VE
BALBOA INS CO	CA	24813	(949) 222-8000	2,743,472,642	1,351,513,892	1,391,958,750	22,382,873	CI DI MT PI SU VE
BALBOA LIFE INS CO	CA	68160	(949) 222-8000	47,655,211	10,927,738	36,727,473	475,405	DI LI
BALTIMORE LIFE INS CO, THE	MD	61212	(410) 581-6600	917,858,483	846,157,460	71,701,023	1,050,109	DI LI
BANC LIFE INS CORP	AZ	97250	(920) 731-0400	757,997	42,337	715,660	0	LR
BANCINSURE, INC.	OK	18538	(405) 416-5200	116,234,430	79,130,497	37,103,933	230,123	CW DI MT PI SU VE
BANKERS FIDELITY LIFE INS CO	GA	61239	(404) 266-5600	117,937,707	86,064,020	31,873,687	328,629	DI LI
BANKERS INS CO	FL	33162	(727) 823-4000	119,974,759	74,840,525	45,134,234	2,053,671	CI MT PI SU VE
BANKERS LIFE AND CASUALTY CO	IL	61263	(317) 817-4100	13,753,678,780	12,979,002,509	774,676,271	36,369,153	DI LI
BANKERS LIFE INS CO	FL	81043	(727) 823-4000	37,523,106	21,366,496	16,156,609	424,819	DI LI
BANKERS RESERVE LIFE INS CO OF WISCONSIN	WI	71013	(314) 725-4477	116,946,026	46,332,157	70,613,868	0	DI LI
BANKERS STANDARD INS CO	PA	18279	(215) 640-1000	359,409,065	205,622,179	153,786,886	3,470,992	CW DI MT PI SU VE
BANNER LIFE INS CO	MD	94250	(301) 279-4800	1,918,462,877	1,242,986,794	675,476,083	10,170,158	DI LI
BANNER MEDISUN, INC.	AZ	95982	(623) 974-7430	22,500,094	6,678,928	15,821,166	204,965,535	HC
BAPTIST LIFE ASSOCIATION	NY	57223	(716) 633-4393	31,716,414	31,208,862	507,552	2,961	DI LI
BAR PLAN MUTUAL INS CO, THE	MO	29513	(314) 965-3333	56,080,248	33,831,527	22,248,721	100	SU
BCS INS CO	ОН	38245	(630) 472-7700	217,904,472	75,859,169	142,045,303	2,587,214	CI DI MT
BCS LIFE INS CO	IL	80985	(630) 472-7700	174,475,410	96,718,391	77,757,019	245,620	DI LI
BEAZLEY INS CO, INC.	CT	37540	(860) 677-3700	232,326,588	116,231,639	116,094,949	1,940,055	CI DI MT PI SU VE
BECK LIFE INS CO	AZ		(847) 572-6864	Fir	nancial Informatio	n Not Available	†	UR
BENCHMARK INS CO	KS	41394	(952) 974-2200	93,710,928	50,859,756	42,851,172	313,672	CW DI PI VE
BENEFICIAL LIFE INS CO	UT	61395	(801) 933-1100	3,325,327,998	2,817,595,679	507,732,319	5,261,831	DI LI
BERKLEY INS CO	DE	32603	(203) 542-3800	7,517,455,064	4,893,763,414	2,623,691,650	1,560,046	CW DI MT PI SU
BERKLEY LIFE AND HEALTH INS CO	IA	64890	(203) 542-3800	31,495,524	5,047,200	26,448,324	28,881	DI LI
BERKLEY NATIONAL INS CO	IA	38911	(972) 719-2400	36,538,476	5,816,377	30,722,099	0	CW DI MT PI SU VE
BERKLEY REGIONAL INS CO	DE	29580	(515) 473-3000	2,687,601,246	1,997,719,784	689,881,462	1,096,994	CW MT PI SU VE
BERKSHIRE HATHAWAY ASSURANCE CORP	NY	13070	(402) 536-3000	1,681,619,354	662,774,934	1,018,844,422	0	SU
BERKSHIRE HATHAWAY LIFE INS CO OF NEBRASKA	NE	62345	(402) 536-3000	8,413,268,236	6,860,012,922	1,553,255,314	0	LI
BERKSHIRE LIFE INS CO OF AMERICA	MA	71714	(413) 395-4224	2,814,669,327	2,320,894,330	493,774,997	9,652,051	DI LI
BEST LIFE AND HEALTH INS CO	TX	90638	(949) 253-4080	13,327,057	4,943,943	8,383,114	1,633,054	DI LI
BETTER LIFE AND HEALTH INS CO	AZ	60032	(914) 712-0600	1,344,570	76,946	1,267,624	0	LR
BEVERLY HILLS LIFE INS CO	AZ	92886	(847) 572-6860	296,543	12,881	283,662	0	LR
BIRD INS CO	AZ	12996	(480) 600-0482	471,901	44,473	427,428	0	LI

Company Names: Authorized Lines:

 CO = COMPANY
 CORP = CORPORATION
 INS = INSURANCE
 RRG = RISK RETENTION GROUP

 CE = CERTIFICATE OF EXEMPTION (WITH LINES OF AUTHORITY)
 CI = CASUALTY
 CP = CAPTIVE INSURER
 CW = CASUALTY WITH WORKERS' COMPENSATION
 DI = DISABILITY
 DS = DENTAL SERVICE

 HC = HEALTH CARE SERVICES ORGANIZATION
 HS = HOSPITAL SERVICE
 LC = LIFE CARE PROVIDER
 LP = LIFE CARE PROVIDER PROVISIONAL PERMIT

 LI = LIFE
 LR = LIFE AND DISABILITY REINSURANCE
 MG = MORTGAGE GUARANTY
 MR = MECHANICAL REIMBURSEMENT REINSURANCE
 MS = MEDICAL SERVICE

 MT = MARINE AND TRANSPORTATION OS = OPTOMETRIC SERVICE
 PD = PREPAID DENTAL PLAN
 PI = PROPERTY
 PL = PREPAID LEGAL

 RG = DOMESTIC RISK RETENTION GROUP
 SU = SURETY
 TI = TITLE
 UR = UNAFFILIATED CREDIT LIFE AND DISABILITY REINSURANCE
 VA = VARIABLE ANNUITY

 VE = VEHICLE
 VL = VARIABLE LIFE
 UR = UNAFFILIATED CREDIT LIFE AND DISABILITY REINSURANCE
 VA = VARIABLE ANNUITY

Financial information is as of 12/31/2010 unless alternative fiscal year end is indicated. † Fiscal year financial information due August 1 or November 1, 2011 pursuant to A.R.S. § 20-1083. ‡ Financial information was not required during this period or is not available due to regulatory action or notification of merger or withdrawal.

INSURERS	AUTHORIZED	IN A	RIZOI	NA AS OF I	DECEMBER	31, 2010 - (c	ontinued)		
NAME	DOMIC	ILE	NAIC #	TELEPHONE	ASSETS	LIABILITIES	CAPITAL & SURPLUS	ARIZONA PREMIUMS	AUTHORIZED LINES
BITUMINOUS CASUALTY CORP		IL	20095	(309) 786-5401	717,199,724	460,572,851	256,626,873	1,092,983	CW MT PI SU VE
BITUMINOUS FIRE AND MARINE INS CO		IL	20109	(309) 786-5401	464,186,438	323,282,424	140,904,014	103,937	CW MT PI SU VE
BLACK DIAMOND INS, INC.	FY Ending 07/31/2010	AZ		(602) 337-6302	Fi	nancial Information	on Not Available	!	CP
BLUE CROSS AND BLUE SHIELD OF ARIZONA, INC.		AZ	53589	(602) 864-4100	1,161,781,804	371,736,077	790,045,728	1,513,717,888	DS HS MS
BOND SAFEGUARD INS CO		IL	27081	(502) 253-6500	75,352,555	50,517,472	24,835,083	910,500	SU
BONDED BUILDERS INS CO, A RRG		NV	13010	(202) 471-5944	2,619,347	1,554,443	1,064,904	0	CI
BOSTON MUTUAL LIFE INS CO		MA	61476	(781) 828-7000	1,048,910,375	930,127,030	118,783,345	433,928	DI LI
BOWTIE LIFE INS CO		AZ		(847) 572-6864	Fin	ancial Informatio	n Not Available	†	UR
BRADSTREET ASSURANCE ASSOCIATES, INC.	FY Ending 04/30/2010	AZ		(480) 682-4985	Fi	nancial Information	on Not Available	!	CP
BRAVO HEALTH INS CO, INC.		DE	12784	(410) 864-4400	67,716,116	23,156,065	44,560,051	1,474,474	DI
BRENTWOOD NATIONAL INS CO		FL	34762	Name changed	d 12/30/09, now kn	iown as SUNZ INS	5 CO		
BRISTOL WEST INS CO		OH	19658	(800) 338-2560	209,186,034	165,945,578	43,240,456	0	CI PI VE
BROKERS NATIONAL LIFE ASSURANCE CO		AR	74900	(512) 383-0220	25,395,006	9,237,746	16,157,260	3,129	DI LI
BROTHERHOOD MUTUAL INS CO		IN	13528	(219) 482-8668	337,779,296	188,143,698	149,635,598	7,299,699	CW DI MT PI SU VE
BRS INS CO		AZ		(602) 427-3251	Fi	nancial Information	on Not Available	!	CP
BUCKEYE STATE MUTUAL INS CO, THE		OH	16713	(937) 778-5000	62,036,437	40,874,423	21,162,014	0	CI PI VE
BUCKTAIL LIFE INS CO		AZ	94633	(602) 200-6900	3,019,845	97,577	2,922,268	0	LR
C B I INS CO		AZ		(602) 254-5866	Fin	ancial Informatio	n Not Available	†	UR
C.M. LIFE INS CO		СТ	93432	(413) 788-8411	8,427,843,165	7,590,656,649	837,186,516	6,353,542	DI LI VA VL
C.P.A. INS CO		MI	30082	(248) 539-1675	8,281,500	995,624	7,285,876	410,937	CW DI MT PI SU VE
CALIFORNIA CAPITAL INS CO		СА	13544	(408) 649-1155	483,326,366	207,115,951	276,210,415	0	CI MT PI
CALIFORNIA CASUALTY & FIRE INS CO		СА	27464	(650) 574-4000	59,122,078	30,644,600	28,477,478	0	CI MT PI VE
CALIFORNIA CASUALTY GENERAL INS CO OF ORE	GON	OR	35955	(650) 574-4000	99,621,815	65,248,850	34,372,965	10,920,848	CI MT PI VE
CALIFORNIA CASUALTY INDEMNITY EXCHANGE		СА	20117	(415) 574-4000	566,612,457	226,414,898	340,197,559	2,948,720	CI MT PI VE
CALIFORNIA CASUALTY INS CO		CA	20125	(650) 574-4000	122,465,155	30,774,887	91,690,268	5,510	CI MT PI VE
CALIFORNIA INS CO		CA	38865	(402) 827-3424	392,928,980	243,923,473	149,005,507	731,049	CW DI MT PI SU VE
CALIFORNIA MEDICAL GROUP INS CO RRG		AZ	12180	(602) 648-4040	15,594,631	10,528,391	5,066,240	0	RG
CAMBRIDGE ARIZONA INS CO		AZ		(480) 682-4985	Fi	nancial Information	on Not Available	1	CP
CAMBRIDGE LIFE INS CO		MO	81000	(630) 737-5750	71,163,560	23,376,189	47,787,371	0	DI LI
CAMDEN FIRE INS ASSOCIATION, THE		NJ	21946	(781) 332-7000	18,117,467	714,997	17,402,470	0	CW MT PI SU VE
CAMICO MUTUAL INS CO		СА	36340	(650) 802-2500	130,885,445	95,828,657	35,056,788	1,000,679	CI
CAMPMED CASUALTY & INDEMNITY CO, INC. OF MA	ARYLAND	MD	12260	(703) 242-9224	19,046,645	769,628	18,277,017	57,739	CI MT PI SU
CANADA LIFE ASSURANCE CO, THE	CAN	ADA	80659	(770) 953-1959	4,276,285,451	4,138,795,454	137,489,997	842,629	DI LI
CANAL INS CO		SC	10464	(864) 242-5365	912,118,547	502,907,529	409,211,018	2,312,628	CI MT PI VE
CANYON INS SERVICES, INC.		AZ	12217	(602) 588-3971	531,964	51,364	480,600	393,150	DI
CANYON STATE LIFE INS CO		AZ	72958	(602) 258-2422	2,278,278	783,017	1,495,261	157	DI LI
CAPITAL ASSURANCE RRG, INC.		SC	11194	(843) 766-2327	Fin	ancial Informatio	n Not Available	‡	REHABILITATION
CAPITOL INDEMNITY CORP		WI	10472	(608) 829-4200	431,445,199	244,271,252	187,173,947	2,037,328	CW DI MT PI SU VE
CAPITOL LIFE INS CO, THE		ΤX	61581	(469) 522-4400	237,157,022	222,252,843	14,904,179	0	DI LI

Company Names: Authorized Lines:

 CO = COMPANY
 CORP = CORPORATION
 INS = INSURANCE
 RRG = RISK RETENTION GROUP

 CE = CERTIFICATE OF EXEMPTION (WITH LINES OF AUTHORITY)
 CI = CASUALTY
 CP = CAPTIVE INSURER
 CW = CASUALTY WITH WORKERS' COMPENSATION
 DI = DISABILITY
 DS = DENTAL SERVICE

 HC = HEALTH CARE SERVICES ORGANIZATION
 HS = HOSPITAL SERVICE
 LC = LIFE CARE PROVIDER
 LP = LIFE CARE PROVIDER PROVISIONAL PERMIT

 LI = LIFE
 LR = LIFE AND DISABILITY REINSURANCE
 MG = MORTGAGE GUARANTY
 MR = MECHANICAL REIMBURSEMENT REINSURANCE
 MS = MEDICAL SERVICE

 MT = MARINE AND TRANSPORTATION OS = OPTOMETRIC SERVICE
 PD = PREPAID DENTAL PLAN
 PI = PROPERTY
 PL = PREPAID LEGAL

 RG = DOMESTIC RISK RETENTION GROUP
 SU = SURETY
 TI = TITLE
 UR = UNAFFILIATED CREDIT LIFE AND DISABILITY REINSURANCE
 VA = VARIABLE ANNUITY

 VE = VEHICLE
 VL = VARIABLE LIFE
 UR = UNAFFILIATED CREDIT LIFE AND DISABILITY REINSURANCE
 VA = VARIABLE ANNUITY

Financial information is as of 12/31/2010 unless alternative fiscal year end is indicated. † Fiscal year financial information due August 1 or November 1, 2011 pursuant to A.R.S. § 20-1083. ‡ Financial information was not required during this period or is not available due to regulatory action or notification of merger or withdrawal.

INSURERS AUTHO		ARIZO	NA AS OF [DECEMBER	31, 2010 - (c	ontinued)		
NAME	DOMICILE	NAIC #	TELEPHONE	ASSETS	LIABILITIES	CAPITAL & SURPLUS	Arizona A Premiums	AUTHORIZED LINES
CAPSON PHYSICIANS INS CO	TX	19348	(512) 609-7900	7,818,975	269,149	7,549,826	0	CI
CARDIF LIFE INS CO	KS	71455	Name changed	l 8/30/10, now kno	wn as FINANCIA	L AMERICAN LIF	E INS CO	
CARDIF PROPERTY AND CASUALTY INS CO	TX	21075	Name changed	l 10/20/10, now kn	own as FINANCI	AL AMERICAN PI	ROPERTY ANI	D CASUALTY IC
CARDINAL & GOLD INS CO	AZ		(480) 607-1602	Fin	ancial Informatio	n Not Available †	t	UR
CARE IMPROVEMENT REINSURANCE CORP OF AMERICA	AZ		(303) 388-5688	Fi	nancial Informati	on Not Available		CP
CARE RRG, INC.	DC	11825	(202) 471-5944	33,339,526	29,032,558	4,306,968	32,710	CI
CAREAMERICA LIFE INS CO	CA	71331	(888) 646-0789	27,813,597	2,792,006	25,021,591	197,741	DI LI
CAREMORE HEALTH PLAN OF ARIZONA, INC.	AZ	13562	(562) 741-4340	15,557,990	7,922,701	7,635,290	30,379,168	HC
CARING COMMUNITIES, A RECIPROCAL RRG	DC	12373	(847) 549-8225	63,932,551	34,218,535	29,714,017	702,316	CI
CARLISLE LIFE INS CO	AZ	88455	(847) 572-6930	212,270	38,767	173,503	0	LR
CAROLINA CASUALTY INS CO	IA	10510	(904) 363-0900	249,097,832	55,289,057	193,808,775	1,194,813	CW DI MT PI SU VE
CART CAPTIVE ASSURANCE CO, INC.	AZ		(602) 952-9532	Fi	nancial Informati	on Not Available		CP
CAST CAPTIVE INS CO	AZ		(480) 889-8960	Fi	nancial Informati	on Not Available		CP
CASTLEPOINT NATIONAL INS CO	IL	40134	(312) 277-1600	446,731,017	331,788,989	114,942,028	1,483,257	CW MT PI SU VE
CASUALTY UNDERWRITERS INS CO	UT	26697	(316) 794-2200	4,195,354	9,565	4,185,789	0	CI MT PI SU VE
CATERPILLAR INS CO	MO	11255	(615) 341-8147	401,807,674	260,853,286	140,954,388	2,699,510	CW MT PI SU VE
CATERPILLAR LIFE INS CO	MO	11997	(615) 341-8147	164,063,164	117,120,678	46,942,486	0	DI LI
CATHOLIC FINANCIAL LIFE	WI	56030	(414) 273-6266	1,196,641,433	1,170,541,485	26,099,948	217,022	DI LI
CATHOLIC KNIGHTS	WI	56030	Name changed	l 6/17/10, now kno	wn as CATHOLIC	C FINANCIAL LIFI	E	
CATHOLIC LIFE INS	TX	57347	(210) 828-9921	851,337,726	790,778,288	60,559,438	5,196	LI
CATHOLIC ORDER OF FORESTERS	IL	57487	(630) 983-4900	755,668,629	709,938,641	45,729,988	2,197,537	DI LI
CATLIN INS CO, INC.	TX	19518	(404) 443-4910	175,366,421	116,903,590	58,462,831	7,125,818	CI DI MT PI SU VE
CELTIC INS CO	IL	80799	(312) 332-5401	56,954,884	36,239,662	20,715,222	1,033,770	DI LI
CEM INS CO	IL	10891	(847) 307-6300	10,697,261	5,651,753	5,045,508	0	CI MT PI SU VE
CENSTAT CASUALTY CO	NE	11499	(888) 453-5124	14,775,306	2,223,740	12,551,566	0	CI
CENSTAT LIFE ASSURANCE CO.	AZ	86240	(402) 397-1111	5,325,958	1,665,381	3,660,577	0	LR
CENTENNIAL INS CO	NY	19909	(973) 408-6142	Fin	ancial Informatio	n Not Available	ŧ	REHABILITATION
CENTRAL MUTUAL INS CO	OH	20230	(419) 238-1010	1,240,416,748	772,737,824	467,678,931	20,279,479	CW MT PI SU VE
CENTRAL RESERVE LIFE INS CO	OH	61727	(512) 451-2224	27,685,829	8,616,358	19,069,471	1,907,033	DI LI
CENTRAL SECURITY LIFE INS CO	TX	61735	(972) 699-2770	78,642,070	70,942,764	7,699,305	19,728	DI LI
CENTRAL STATES HEALTH & LIFE CO. OF OMAHA	NE	61751	(402) 397-1111	331,408,787	229,126,154	102,282,633	387,726	DI LI
CENTRAL STATES INDEMNITY CO. OF OMAHA	NE	34274	(402) 397-1111	272,918,755	37,706,451	235,212,304	1,456,423	CI DI MT PI VE
CENTRAL UNITED LIFE INS CO	AR	61883	(713) 529-0045	321,772,192	267,916,714	53,855,478	554,266	DI LI
CENTRE INS CO	DE	34649	(212) 859-2600	139,481,260	85,014,900	54,466,359	0	CW DI MT PI SU VE
CENTRE LIFE INS CO	MA	80896	(212) 859-2600	1,841,168,658	1,752,017,467	89,151,198	1,106,252	DI
CENTURION CASUALTY CO	IA	42765	(515) 243-2131	467,885,575	57,407,614	410,477,961	0	CI DI MT PI SU VE
CENTURION LIFE INS CO	IA	62383	(515) 557-2131	1,965,144,273	898,701,610	1,066,442,663	345,925	DI LI
CENTURION MEDICAL LIABILITY PROTECTIVE RRG, INC.	AZ	11976	(941) 955-0793	12,978,800	7,325,373	5,653,427	1,820,052	RG
CENTURY INDEMNITY CO	PA	20710	(215) 640-1000	886,190,227	861,190,227	25,000,000	(106)	CW DI MT PI SU VE
· · · · · · · · · · · · · · · · · · ·								

Company Names: Authorized Lines:

 CO = COMPANY
 CORP = CORPORATION
 INS = INSURANCE
 RRG = RISK RETENTION GROUP

 CE = CERTIFICATE OF EXEMPTION (WITH LINES OF AUTHORITY)
 CI = CASUALTY
 CP = CAPTIVE INSURER
 CW = CASUALTY WITH WORKERS' COMPENSATION
 DI = DISABILITY
 DS = DENTAL SERVICE

 HC = HEALTH CARE SERVICES ORGANIZATION
 HS = HOSPITAL SERVICE
 LC = LIFE CARE PROVIDER
 LP = LIFE CARE PROVIDER PROVISIONAL PERMIT

 LI = LIFE LAND DISABILITY REINSURANCE
 MG = MORTGAGE GUARANTY
 MR = MECHANICAL REIMBURSEMENT REINSURANCE
 MS = MEDICAL SERVICE

 MT = MARINE AND TRANSPORTATION
 OS = OPTOMETRIC SERVICE
 PD = PREPAID DENTAL PLAN
 PI = PROPERTY
 PL = PREPAID LEGAL

 RG = DOMESTIC RISK RETENTION GROUP
 SU = SURETY
 TI = TITLE
 UR = UNAFFILIATED CREDIT LIFE AND DISABILITY REINSURANCE
 VA = VARIABLE ANNUITY

 VE = VEHICLE
 VL = VARIABLE LIFE
 UR = UNAFFILIATED CREDIT LIFE AND DISABILITY REINSURANCE
 VA = VARIABLE ANNUITY

Financial information is as of 12/31/2010 unless alternative fiscal year end is indicated. † Fiscal year financial information due August 1 or November 1, 2011 pursuant to A.R.S. § 20-1083. ‡ Financial information was not required during this period or is not available due to regulatory action or notification of merger or withdrawal.

CLINURY SURE TY CO OH SMR 614 (0.95 200 525,893,29 322,716,46 14,141,351 1,447,27 OLMT PSU CERTLIRY MATCHAUL NIS CO CA 9466 618 (0.968,800 099451,40 224,446,74 244,01,74 44,01,74	INSURERS AUTH			TELEPHONE	ASSETS	LIABILITIES	CAPITAL & SURPLUS	ARIZONA PREMIUMS	AUTHORIZED LINES
CHARDTABLE SERVICE PROVIDERS RECIPROCAL IRRG Al 1214 1010 92.05 3.26.573 317.96 2.98.69 87.00 CHARTER NATIONAL LIFE INS CO AT	CENTURY SURETY CO	ОН	36951	(614) 895-2000	526,860,259	382,719,678			CI MT PI SU VE
ARAFTER LIFE CAPTIVE INS CO, INC. AZ ··· (80) \$63-273 Financial Information Not Available C C CHARTER NATIONAL LIFE INS CO II 4986 849 470710 498.39.30 139.34.678 139.34.678 139.34.678 139.34.678 149.517 64.00 C////////////////////////////////////	CENTURY-NATIONAL INS CO	CA	26905	(818) 760-0880	529,851,410	205,449,674	324,401,736	5,420,867	CI MT PI VE
Charlers NATIONAL LIFE INS CO L 6 JUL WA 149 (29,347) 189,243/8 105/44.09 4.800 DU WA CHARTER NADAL LIFE INS CO CT 2615 8660 277.0111 984,584.68 691,363.72 252,267.25 154,417.94 CWATP SIV CHARTER NADAWCE CO. INC. A2 1249 122,251 4.800 141,414 0 L CHARTIS RADUELY CASUALTY CO PA 1490 (212)707.000 4.878.983 356,364 4.867.274 4.600 CMARTIS RADUELY CASUALTY CO PA 1490 (212)707.000 4.879.893 21.075.074 366.386 4.067.27 CMIT PI WA CHC CASUALTY CO PA 1490 (101)707.000 4.879.893 21.075.79 4.094.097 7.378.20 CMIT PI WA CHC CASUALTY ROG MB 10102 4.093.271.27 11.984.80 12.269.759 54.989.11 51.73 7.338.00 CMIT PI WA CHCASO INC CO L 2.000 110.984.90 12.269.759 54.989.11 51.796 10.017 9.0199.99 2.092.91 54.7	CHARITABLE SERVICE PROVIDERS RECIPROCAL RRG	AZ	12167	(602) 952-9532	3,256,575	357,966	2,898,609	875,797	RG
CHARTER OAK FIRE INS CO CI 25515 8690 277 0111 926,336,476 971 264,732 235,247,725 13,641,744 COM MT PS LV CHARTER REINSURANCE CO, INC. A2 12499 1212 315 6900 1122231 4.400 944,841 0 L CHARTER REINSURANCE CO, INC. PA 4029 1212 377,8000 44.009,846 2514,854 46.882,274 4556.82 COM MT PS V CHARTER RAGUELY REG, INC. VT 1131 1000 34.5979 7.797.85 47.481.87 14.409,735 37.48 44.014.91.46 0 CIN DI SI V CHECASEL LIFE INS CO, THE OK 6132 8173 255.300 46.061.87.1 51.888.874 44.397.95 37.348 CIN IT SI V CHCAGO TILLE INS CO, THE OK 6122 601.997.300 187.696.43 124.297.95 44.997.97.3 37.088.38 60.01 OI MIT PI V CHCAGO TILLE INS CO TK 640 602.346.64 82.197.25 52.466.05 32.398.38 94.41 100.0 CIN TIP SI V CIN TIP SI V 22.02.316 63.0497.73	CHARTER LIFE CAPTIVE INS CO, INC.	AZ		(480) 563-2315	Fi	nancial Informati	on Not Available	;	CP
AMARTINA RUNARINAL CO, INC. AZ 12439 (212) 315 4900 132.251 4.800 147.451 0 L CHARTIS CASUALTY CO PA 4226 (212) 770-700 44.00, 87.45 2.714.083.471 1.894.297.97 7.595.282 CW DIM TTP SUV CHARTIS CASUALTY CO PA 1902 (212) 770-700 44.00, 87.45 2.714.083.471 1.894.297.97 7.595.282 CW DIM TTP SUV CHC CASUALTY ROC, INC. VT 1131 (202) 864.599 2.216.297.82 119.159.47 1.498.297.97 7.595.288 400.01 CM DIM TTP SUV CHC CASUALTY ROC, INFE CM 6132 (217) 255.310 64.069.271 158.81.04 44.757.58 7.298.288 64.094 44.254.00 CM IT SUV CM TTP SUV CHCAGO INTE NS CO L 2.210 (119) 899.200 187.898.83 12.46.03.97.11 61.884.827 3.500.388 98.430 2.222.373 CM ATSINA 149.49.49.49.49.49.49.49.49.49.49.49.49.4	CHARTER NATIONAL LIFE INS CO	IL	61808	(847) 402-5000	149,329,347	138,734,878	10,594,469	4,800	DI LI VA VL
CHARTIS CASUALTY CO PA 4058 C12 770-7000 41.208,928 38.636 40.82.274 455.02 CW MIT PLV CHARTIS PROPERTY CASUALTY CO PA 1402 (71,777-7000 4.407,491,400 2.714,001,471 1.483,497.97 7.579.920 CW MIT PLV CHC CASUALTY RS, INC VT 1151 1802,846.599 2.918,976 144,092.15 17.893.538 40.404 CW DI MIT PLV CHC CASUALTY RS, INC VT 1151 1802,846.599 2.918.976 144,092.15 17.893.538 40.941 40.91 0.91 1.91 0.91 1.91 0.91 1.91 0.91 0.91 1.91 0.91<	CHARTER OAK FIRE INS CO	CT	25615	(860) 277-0111	926,536,476	691,268,752	235,267,725	13,641,784	CW MT PI SU VE
CHARLIS PROPERTY CASUALTY CO PA 1942 (212 705 700 4.407.697.495 4.207.408.1471 1.4093.697.97 7.579.528 CW DIMT PIS UV CHC CASUALTY RRG, INC. VT 11531 (002) 201-6459 22.134.171 1.4093.697.97 7.579.528 40.001 (000) DIMT PIS UV CHC CASUALTY RRG, INC. VT 11531 (002) 201-6459 22.034.470 144.092.75 119.515.75 37.348 CW DIMT PIS UV CHCAGO INS CO IL 22010 (113) 919-2000 187.569.643 112.42.097.750 54.929.191 519.738 CLIMT PIS UV CHCAGO INS CO IL 22010 (013) 919-2000 187.569.643 132.429.750 54.929.191 519.738 CLIMT PIS UV CHCAGO INS CO IL 22010 (013) 472.614 187.88.638 124.601.011 64.88.472 7.488.642 7.488.648 7.498.648 7.499.648 124.601.011 64.89.472 7.488.649 7.498.648 7.499.648 124.601.011 64.89.472 7.488.649 7.498.649 7.97.92.88 6.01111 61.899.610.011 64.89.472 7.488.	CHARTER REINSURANCE CO, INC.	AZ	12439	(212) 315-5900	152,251	4,800	147,451	0	LR
And Control VT 11531 0822 864.5999 29.119.752 21.197.594 7.955.38 40.841 CO CHECOCKSIDALTY RRG, INC. VT 11531 0822 864.5979 24.187.575 119.51.755 37.348 CW DISU V CHECACKSIDALTY RRG, INC. VI 12810 6115.897.200 119.549.643 112.647.01911 644.499.215 119.51.755 37.348 CW DISU V CHECAGO INS CO III 2810 6115.897.200 118.756.64.83 112.640.01911 644.8927 37.083.85 CM IT IS UV CHICAGO INS CO III 2829 690.894.8100 118.87.66.83 12.640.01911 641.84927 37.083.85 CM IT IS UV CHIP RE INC. VI 1737 690.903.200 22.82.61.83 32.71.29 54.63.91 30.41.31.3 94.93.82.40 22.82.17 CM IT IS UV CHURE INS CO IV 1727 690.903.200 22.82.85.83.3 194.41 39.43.73 26.82.13 0 CHIT IS UV CHURE INS CO IV 1497.75	CHARTIS CASUALTY CO	PA	40258	(212) 770-7000	41,208,936	356,365	40,852,574	455,052	CW MT PI VE
CHERKIE No. 104-12 (010) 201-0450 243,954,970 144,499,215 119,515,755 37,348 CW IDS IV CHERKIE INS CO III. 22010 (113) 699-2000 117,599,663 122,499,739 54,999,913 519,738 CIMT PIS IV CHICAGO INS CO III. 22010 (113) 699-2000 118,786,838 124,499,719 54,999,913 519,738 CIMT PIS IV CHICAGO INS CO III. 22010 (113) 699-2000 118,786,838 124,400,191 641,884 23,080,385 - CHIP RE INC. AZ ···	CHARTIS PROPERTY CASUALTY CO	PA	19402	(212) 770-7000	4,407,693,450	2,714,083,471	1,693,609,979	7,579,928	CW DI MT PI SU VE
CHESAPEAKE LIFE INS CO, THE OK 6182 817, 255, 310 0.068, 217 15,883, 049 41,725, 168 422,340 DIII CHICAGO INS CO IL 22810 (113) 699, 2000 187,596, 663 132,629,750 54,939,711 519,738 CIMT PIS UV CHICAGO INT CO NE 50229 600, 684,8100 188,786,638 1246,001,911 6418,4927 37,808,385 CIMT PIS UV CHIP RE INC. AZ 6020,923,3261 Financial Information Not Available C C CHRISTIAN HIDELITY LIFE INS CO MI 1049 900,922,400 282,556,553 313,211,29 132,772,88 54,066 C NM TP ISUV CHUBB INDEMITY INS CO IN 10459 969,992,200 228,225,553 312,413,31 98,982,400 2,822,755 OUM TP ISUV CHUBB INTONAL INS CO IN 10659 969,992,200 228,113,133 98,982,400 2,827,755 OUM TP ISUV CHUBCH INS CO IN 10649 712,97,1100 900,224,010 449,251,822 90,572,48 15,367 OUM	CHC CASUALTY RRG, INC.	VT	11531	(802) 864-5599	29,182,952	21,197,594	7,985,358	40,841	CI
Number Name	CHEROKEE INS CO	MI	10642	(800) 201-0450	263,954,970	144,439,215	119,515,755	37,348	CW DI SU VE
NE 5022 (604) 854.8100 1.887.86.838 1.246.001.911 64.18.84.927 37.000.385 CHICAGO TITLE INS CO AZ ··· 6022 (204) 854.8100 1.887.86.838 1.246.001.911 64.18.84.927 37.000.385 CHIP RE INC. AZ ··· 6023 6040, 854.8100 38.379.236 50.30.350 32.748.886 94.13 OID I CHURS INS CO MI 1049 600, 78.291.44 216.043.987 83.271.129 132.772.858 54.096 CW MT PI SU CHURE INS CO MI 1049 600, 78.291.44 216.943.987 83.271.130 96.61.336 35.677 CW MT PI SU CHURE INS CO MI 1052 608 90.2000 228.022.616 139.318.313 98.938.240 2.82.77.25 CW MT PI SU CHURCH INS CO MI 1052 608 90.2000 237.131 99 108.093.90 41.37.32 82.77.25 CW MT PI SU CHURCH MUTUAL INS CO MI 187.64 1052.55 124.061.188 14.399.2473 20.623.848 10.52.65 0 <td>CHESAPEAKE LIFE INS CO, THE</td> <td>OK</td> <td>61832</td> <td>(817) 255-3100</td> <td>60,608,217</td> <td>15,883,049</td> <td>44,725,168</td> <td>432,340</td> <td>DI LI</td>	CHESAPEAKE LIFE INS CO, THE	OK	61832	(817) 255-3100	60,608,217	15,883,049	44,725,168	432,340	DI LI
CHIP RE. INC. AZ ··· (6/2) 427:3251 Financial Information Not Available C CHIP RE. INC. CAP RE INC. (6/2) 427:3251 Financial Information Not Available C CHRISTIAN FIDELITY LIFE INS CO TX 6/89 6/02) 263-6666 83.159:226 50.360.359 32.796.886 99.413 OIII CHURS ENS CO MX 1277 6/89.900.2000 2282.556.53 193.618.313 98.982.400 2.282.375 CW MT FP SU V CHUBE INTOLINE NCO MX 10052 6/99.902.000 228.022.616 179.971.310 98.651.366 35.677 CW MT FP SU V CHURCH INS CO MX 10157 (712) 592.1800 247.013.99 196.196.216 38.933.723 827.725 OIINT FP SU V CHURCH INS CO MY 16167 (715) 53.6557 1.224.061.198 810.359.039 413.702.158 7.159.828 CW DIM TP SU V CICICA LIFE INS CO FAMERICA CO AZ 8808 (705) 58.8822 696.503 193.972.553 30 0 L CICIRA INSCINTEMENT LIFE INS CO<	CHICAGO INS CO	IL	22810	(415) 899-2000	187,569,663	132,629,750	54,939,913	519,738	CI MT PI SU VE
NUMBER CHRISTIAN FIDELITY LIFE INS CO TX 6185 (62) 263-6666 83,159-236 50,360,350 32,798,886 99,413 DID CHRISTIAN FIDELITY LIFE INS CO MI 10499 (600) 782-9164 216,643,987 83,271,129 132,772,858 54,066 CW MT FISU V CHUBB INDEMNITY INS CO NV 1277 (908) 903-2000 225,56,553 193,618,313 98,98,240 2,282,2375 CW MT FISU V CHUBB NATIONAL INS CO IN 10669 (212) 592-1800 40,626,441 19,992,473 20,633,968 0 CIMT FISU V CHURCH INS CO NV 10669 (212) 592-1800 426,24,41 19,992,473 20,633,968 0 CIMT FISU V CHURCH INS CO NV 1667 (715) 526-557 1,224,061,198 810,399,039 413,702,188 7,198,828 CW DIM FISU V CICA LIFE INS CO OF AMERICA CO 71463 (512) 837,7100 500,224,670 449,551,822 516,67,803 13,792,386 0 L CIEGA ASSURANCE NORTH AMERICA, INC. A2 67571 (212) 99,393	CHICAGO TITLE INS CO	NE	50229	(904) 854-8100	1,887,886,838	1,246,001,911	641,884,927	37,080,385	TI
CHRYSLER INS CO MI 10499 (800) 782-9164 216,043,987 82,271,129 132,772,858 54,096 CW MT PI SU V CHUBB INDEMNITY INS CO NV 12277 (908) 903-2000 292,556,553 193,618,313 98,938,240 2,282,375 CW MT PI SU V CHUBB NATIONAL INS CO IN 10652 (909) 903-2000 228,022,616 129,371,310 98,651,306 35,677 CW MT PI SU V CHURCH INS CO NV 10669 (212) 592-1800 406,626,441 19,992,473 20,833,968 0 CIMT PI SU V CHURCH INS CO NV 1666 (212) 592-1800 237,131,99 198,196,216 38,933,723 827,725 ODII CHURCH NUTUAL INS CO WI 18767 (715) 536-5577 1,224,061,198 810,399,099 413,702,158 7,159,428 CW DIM TP I SU V CICCA LIFE INS CO OF AMERICA CO 7463 (512) 557.71 1224,061,198 103,297 556,333 0 L CICRA ENTRAL FLETINS CO AZ 85880 (702) 558,88422 6956,30 139,297 </td <td>CHIP RE INC.</td> <td>AZ</td> <td></td> <td>(602) 427-3251</td> <td>Fi</td> <td>nancial Informati</td> <td>on Not Available</td> <td>9</td> <td>CP</td>	CHIP RE INC.	AZ		(602) 427-3251	Fi	nancial Informati	on Not Available	9	CP
CHUBB INDENNITY INS CO NY 12777 (908) 903-2000 292,556,553 193,618,313 98,988,240 2,282,375 CW MT PI SU V CHUBB NATIONAL INS CO IN 10052 (908) 903-2000 228,022,616 129,371,310 98,651,306 35,677 CW MT PI SU V CHUBCH INS CO NY 1069 (212) 59-1800 40,626,441 1992,473 20,633,968 0 CIMT PI SU V CHURCH LIFE INS CORP NY 6187 (212) 59-1800 237,131,939 198,198,216 38,93,723 827,725 ODI INT SU V CHURCH LIFE INS CO VI 18767 (715) 536-5577 1,224,061,198 810,359,039 413,702,188 7,159,828 CW DI MT PI SU V CICA LIFE INS CO OF AMERICA CO 71463 (512) 837,710 500,224,670 449,551,822 50,672,848 15,367 0 I CICIFG ASSURANCE NORTH AMERICA, INC. NY 2577 (212) 909,3939 620,700,565 226,514,360 394,186,205 0 OS CIGIA AEALTH PLAN OF ARIZONA, INC. AZ 4701 96492 246000 </td <td>CHRISTIAN FIDELITY LIFE INS CO</td> <td>TX</td> <td>61859</td> <td>(602) 263-6666</td> <td>83,159,236</td> <td>50,360,350</td> <td>32,798,886</td> <td>99,413</td> <td>DI LI</td>	CHRISTIAN FIDELITY LIFE INS CO	TX	61859	(602) 263-6666	83,159,236	50,360,350	32,798,886	99,413	DI LI
CHUBB NATIONAL INS CO IN 10052 (200) 903-2000 228.022.616 129.371.310 98.651.306 35.67 CW MT P V CHUBB NATIONAL INS CO NY 10669 (212) 592-1800 40.626,441 19.992,473 20.633.968 0 CI MT P SU CHURCH LIFE INS CORP NY 61875 (212) 592-1800 237.131.99 198.198.216 38.933.723 627.725 OUI CHURCH MUTUAL INS CO WI 18767 (715) 536-5577 1.224.061.198 810.359.039 413.702.158 7.159.828 CW DIM TP SU V CICA LIFE INS CO OF AMERICA CO 71463 (512) 837.7100 500.224.670 449.551.822 50.672.848 15.367 OUI MT PI SU V CICIEG ASSURANCE NORTH AMERICA, INC. NY 25771 (212) 909.3939 620.700.566 226.514.340 394.186.205 O SS CIGIA AEAITH AND LIFE INS CO CT 67369 (602) 246-600 65.219.530 14.222.576 50.996.954 411.740 DILLU CIGIA HEALTH AND LIFE INS CO CT 67369 (602) 24-4620 2	CHRYSLER INS CO	MI	10499	(800) 782-9164	216,043,987	83,271,129	132,772,858	54,096	CW MT PI SU VE
CHURCH INS CO NY 1066 ⁶ (212) 592-1800 40.626.441 19.992.473 20.633.968 0 CLIMT PISUV CHURCH LIFE INS CORP NY 61875 (212) 592-1800 237,131.939 198,198.216 38.933.723 827,725 DIII CHURCH MUTUAL INS CO WI 1876 (715) 536-5577 1.224.061.198 810.359.039 413.702.158 7.159.828 CW DI MT PI SU V CICA LIFE INS CO OF AMERICA CO 71463 (512) 837-7100 500.224.670 449.551.822 50.672.848 15.367 OL CICA LIFE INS CO OF AMERICA NY 25771 (212) 999.3939 620.700.565 226.514.360 394.186.205 0 S CIGA A DENTAL HEALTH PLAN OF ARIZONA, INC. AZ 47013 (954) 514.6600 2.899.775 1.242.085 1.657.699 13.792.360 P CIGA A HEALTH AND LIFE INS CO CT 67369 (602) 942-4602 645.219.530 14.222.576 50.996.954 411.740 DILLV CIGNA HEALTH CARE OF ARIZONA, INC. AZ 95125 (602) 942-4602 73	CHUBB INDEMNITY INS CO	NY	12777	(908) 903-2000	292,556,553	193,618,313	98,938,240	2,282,375	CW MT PI SU VE
CHURCH LIFE INS CORP NY 61875 (212) 592-1800 237,131,939 198,198,216 38,933,723 827,725 DI CHURCH MUTUAL INS CO WI 18767 (715) 536-5577 1.224,061,198 810,359,039 413,702,158 7,159,828 CW DI MT PI SU V CICA LIFE INS CO OF AMERICA CO 71463 (512) 837-7100 500,224,670 449,551,822 50,672,848 15,367 DI CIERA INVESTMENT LIFE INS CO AZ 85800 (702) 558.8822 695,630 139,297 556,333 0 L CIEGA ASSURANCE NORTH AMERICA, INC. NY 25771 (212) 999.3939 620,700,565 226,514,360 394,186,205 0 S5 CIGA A DENTAL HEALTH PLAN OF ARIZONA, INC. AZ 4701 (954) 514.6600 2.899,775 1.242,085 1.657,690 13,792,380 PE CIGNA HEALTH AND LIFE INS CO CT 6739 (860) 226-6000 65,219,530 14,222,576 50,996,954 411,740 DI LI V CIGNA HEALTH AND LIFE INS CO MI 2204 (248) 263-6900 17,345,0	CHUBB NATIONAL INS CO	IN	10052	(908) 903-2000	228,022,616	129,371,310	98,651,306	35,677	CW MT PI VE
CHURCH MUTUAL INS CO WI 1876 (715) 536-5577 1.224,061.198 810,359,039 413,702.158 7.159,828 CW DI MT PI SU V CICA LIFE INS CO OF AMERICA CO 71463 (512) 837-7100 500,224,670 449,551,822 50,672,848 15,367 DI I CIERA INVESTMENT LIFE INS CO AZ 85880 (702) 558,8822 695,630 139,297 556,333 0 L CIERA INVESTMENT LIFE INS CO AZ 85880 (702) 558,8822 695,630 139,297 556,333 0 L CIGNA DENTAL HEALTH PLAN OF ARIZONA, INC. AZ 47013 (954) 514-6600 2.899,775 1.242.085 1.657,690 13,792,360 P CIGNA HEALTH AND LIFE INS CO CT 67369 (860) 226-6000 65.219,530 14,222,576 50.996,954 411,740 DI LIV CIGNA HEALTH CARE OF ARIZONA, INC. AZ 95125 (602) 942-4462 124,744,059 73,244,569 51,499,491 539,089,227 H CIM INS CORP MI 2200 (248) 263-6900 17,345,000	CHURCH INS CO	NY	10669	(212) 592-1800	40,626,441	19,992,473	20,633,968	0	CI MT PI SU VE
CICA LIFE INS CO OF AMERICA CO 71463 (512) 837.7100 500,224,670 449,551,822 50,672,848 15,367 DII CICA LIFE INS CO OF AMERICA AZ 8580 (702) 558.8822 695,630 139,297 556,333 0 L CIGA ANVESTMENT LIFE INS CO AZ 8580 (702) 558.8822 695,630 139,297 556,333 0 L CIGA ADENTAL HEALTH PLAN OF ARIZONA, INC. AZ 4701 (954) 514-6600 2.899,775 1.242,085 1.657,690 13.792,360 P CIGNA DENTAL HEALTH PLAN OF ARIZONA, INC. AZ 9512 (602) 942-4462 124,744,059 73,244,569 51,499,491 539,089,227 H CIGNA HEALTH CARE OF ARIZONA, INC. AZ 9512 (602) 942-4462 124,744,059 73,244,569 51,499,491 539,089,227 H CIM INS CORP IM 2204 (248) 263-6900 17,345,000 973,880 16,371,120 O CW M IP IS UV CINCINNATI INDEMNITY CO, THE OH 28665 (513) 870-2000 7,685,9227 6,749	CHURCH LIFE INS CORP	NY	61875	(212) 592-1800	237,131,939	198,198,216	38,933,723	827,725	DI LI
CIERA INVESTMENT LIFE INS CO AZ 85880 (702) 558-8822 695.630 139.297 556.333 0 L CIFG ASSURANCE NORTH AMERICA, INC. NY 25771 (212) 909-3939 620,700.565 226,514.360 394,186.205 0 S CIGNA DENTAL HEALTH PLAN OF ARIZONA, INC. AZ 47013 (954) 514-6600 2.899,775 1.242.085 1.657.690 13.792.360 P CIGNA HEALTH AND LIFE INS CO CT 67369 (860) 226-6000 65.219,530 14.222.576 50.996,954 411,740 DILLV CIGNA HEALTH CARE OF ARIZONA, INC. AZ 95125 (602) 942-4462 124,744,059 73.244.569 51.499,491 539.089,227 H CIM INS CORP MI 2004 (248) 263-6900 17.345.000 973.880 16.371,120 0 CIV CINCINNATI CASUALTY CO, THE OH 28665 (513) 870-2000 76.859,227 6.749,975 3.010,92.53 761.528 CW DI MT PI SU V CINCINNATI INS CO, THE OH 1067 (513) 870-2000 7.61.859,227 6.749,975 3.01.92.533 32.96.80.63 CW M I PI SU V <	CHURCH MUTUAL INS CO	WI	18767	(715) 536-5577	1,224,061,198	810,359,039	413,702,158	7,159,828	CW DI MT PI SU VE
CIGAR DENTATION ELONING OF NY 25771 (212) 999-3939 620,700,565 226,514,360 394,186,205 0 S CIGRA DENTAL HEALTH PLAN OF ARIZONA, INC. AZ 47013 (954) 514-6600 2,899,775 1,242,085 1,657,690 13,792,360 P CIGNA DENTAL HEALTH PLAN OF ARIZONA, INC. AZ 47013 (954) 514-6600 2,899,775 1,242,085 1,657,690 13,792,360 P CIGNA HEALTH AND LIFE INS CO CT 67369 (860) 226-6000 65,219,530 14,222,576 50,996,954 411,740 DILIV CIGNA HEALTHCARE OF ARIZONA, INC. AZ 95125 (602) 942-4462 124,744,059 73,244,569 51,499,491 539,089,227 H CIM INS CORP MI 22004 (248) 263-6900 17,345,000 973,880 16,371,120 0 CIV CINCINNATI INS CO, THE OH 28665 (513) 870-2000 7,6859,227 6,749,975 70,109,253 761,528 CW M IT PI SU V CINCINNATI INS CO, THE OH 10677 (513) 870-2000 3,465,185,490	CICA LIFE INS CO OF AMERICA	CO	71463	(512) 837-7100	500,224,670	449,551,822	50,672,848	15,367	DI LI
CIGNA DENTAL HEALTH PLAN OF ARIZONA, INC. AZ 47013 (954) 514-6600 2,899,775 1,242,085 1,657,690 13,792,360 P CIGNA HEALTH AND LIFE INS CO CT 6736 (860) 226-6000 65,219,530 14,222,576 50,996,954 411,740 DILLV CIGNA HEALTH CARE OF ARIZONA, INC. AZ 95125 (602) 942-4462 124,744,059 73,244,569 51,499,491 539,089,227 H CIM INS CORP MI 22004 (248) 263-6900 17,345,000 973,880 16.371,120 0 CI V CINCINNATI CASUALTY CO, THE OH 28665 (513) 870-2000 293,228,034 24,685,052 268,542,982 226,187 CW DI MT PI SU V CINCINNATI INDEMNITY CO, THE OH 2328 (513) 870-2000 76,859,227 6,749,975 70.109,253 761,528 CW DI MT PI SU V CINCINNATI INS CO, THE OH 10677 (513) 870-2000 3,165,185,490 2,862,222,335 302,963,155 2,390,961 DI I CINCINNATI LIFE INS CO CA 4224 (614) 475-3178	CIERA INVESTMENT LIFE INS CO	AZ	85880	(702) 558-8822	695,630	139,297	556,333	0	LR
CIGNA HEALTH AND LIFE INS CO CT 67369 (860) 226-6000 65,219,530 14,222,576 50,996,954 411,740 DILLV CIGNA HEALTH AND LIFE INS CO AZ 95125 (602) 942-4462 124,744,059 73,244,569 51,499,491 539,089,227 H CIM INS CORP MI 2004 (248) 263-6900 17,345,000 973,880 16,371,120 0 CIV CINCINNATI CASUALTY CO, THE OH 28665 (513) 870-2000 293,228,034 24,685,052 268,542,982 226,187 CW DI MT PI SU V CINCINNATI INS CO, THE OH 28665 (513) 870-2000 76,859,227 6,749,975 70,109,253 761,528 CW DI MT PI SU V CINCINNATI INS CO, THE OH 10677 (513) 870-2000 9,343,031,687 5,565,799,153 3,777,232,534 29,680,063 CW DI MT PI SU V CINCINNATI LIFE INS CO OH 76236 (513) 870-2000 3,165,185,490 2,862,222,335 302,963,155 2,390,961 DI H CITADEL LIFE AND HEALTH INS CO AZ 71897 (602) 254-5866	CIFG ASSURANCE NORTH AMERICA, INC.	NY	25771	(212) 909-3939	620,700,565	226,514,360	394,186,205	0	SU
CIGNA HEALTHCARE OF ARIZONA, INC. AZ 95125 (602) 942-4462 124,744,059 73,244,569 51,499,491 539,089,227 H CIM INS CORP MI 22004 (248) 263-6900 17,345,000 973,880 16,371,120 0 CI V CINCINNATI CASUALTY CO, THE OH 28665 (513) 870-2000 293,228,034 24,685,052 268,542,982 226,187 CW DI MT PI SU V CINCINNATI INDEMNITY CO, THE OH 23280 (513) 870-2000 76,859,227 6,749,975 70,109,253 761,528 CW DI MT PI SU V CINCINNATI INS CO, THE OH 10677 (513) 870-2000 9,343,031,687 5,565,799,153 3,777,232,534 29,680,063 CW DI MT PI SU V CINCINNATI LIFE INS CO OH 10677 (513) 870-2000 3,165,185,490 2,862,222,335 302,963,155 2,390,961 DI II CITADEL LIFE AND HEALTH INS CO AZ 71897 (602) 254-5866 6,702,174 1,799,944 4,902,231 0 L L CITATION INS CO CA 42242 (614) 475-3178 28,286,509 8,078,895 20,207,613 0 CW MT PI SU V	CIGNA DENTAL HEALTH PLAN OF ARIZONA, INC.	AZ	47013	(954) 514-6600	2,899,775	1,242,085	1,657,690	13,792,360	PD
CIM INS CORP MI 2204 (248) 263-6900 17,345.000 973,880 16,371,120 0 CLV CINCINNATI CASUALTY CO, THE OH 28665 (513) 870-2000 293,228,034 24,685,052 268,542,982 226,187 CW DI MT PI SU V CINCINNATI INDEMNITY CO, THE OH 23280 (513) 870-2000 76,859,227 6,749,975 70,109,253 761,528 CW MT PI SU V CINCINNATI INS CO, THE OH 10677 (513) 870-2000 9,343,031,687 5,565,799,153 3,777,232,534 29,680,063 CW DI MT PI SU V CINCINNATI LIFE INS CO OH 76236 (513) 870-2000 3,165,185,490 2,862,222,335 302,963,155 2,390,961 DH CITADEL LIFE AND HEALTH INS CO AZ 71897 (602) 254-5866 6,702,174 1,799,944 4,902,231 0 CW MT PI SU V CITATION INS CO CA 42242 (614) 475-3178 28,286,509 8,078,895 20,207,613 0 CW MT PI SU V CITATION INS CO CA 42242 (614) 475-3178 28,286,509 <td>CIGNA HEALTH AND LIFE INS CO</td> <td>СТ</td> <td>67369</td> <td>(860) 226-6000</td> <td>65,219,530</td> <td>14,222,576</td> <td>50,996,954</td> <td>411,740</td> <td>DI LI VA</td>	CIGNA HEALTH AND LIFE INS CO	СТ	67369	(860) 226-6000	65,219,530	14,222,576	50,996,954	411,740	DI LI VA
CINCINNATI CASUALTY CO, THE OH 28665 (513) 870-2000 293,228,034 24,685,052 268,542,982 226,187 CW DI MT PI SU V CINCINNATI INDEMNITY CO, THE OH 23280 (513) 870-2000 76,859,227 6,749,975 70,109,253 761,528 CW MT PI SU V CINCINNATI INDEMNITY CO, THE OH 10677 (513) 870-2000 76,859,227 6,749,975 70,109,253 761,528 CW MT PI SU V CINCINNATI INS CO, THE OH 10677 (513) 870-2000 9,343,031,687 5,565,799,153 3,777,232,534 29,680,063 CW DI MT PI SU V CINCINNATI LIFE INS CO OH 76236 (513) 870-2000 3,165,185,490 2,862,222,335 302,963,155 2,390,961 DI I CITADEL LIFE AND HEALTH INS CO AZ 71897 (602) 254-5866 6,702,174 1,799,944 4,902,231 0 CW MT PI SU V CITCO LIFE INS CO CA 42242 (614) 475-3178 28,286,509 8,078,895 20,207,613 0 CW MT PI SU V CITIZENS INS CO OF AMERICA MI 31534 (508) 853-7200 1,517,949,048 </td <td>CIGNA HEALTHCARE OF ARIZONA, INC.</td> <td>AZ</td> <td>95125</td> <td>(602) 942-4462</td> <td>124,744,059</td> <td>73,244,569</td> <td>51,499,491</td> <td>539,089,227</td> <td>HC</td>	CIGNA HEALTHCARE OF ARIZONA, INC.	AZ	95125	(602) 942-4462	124,744,059	73,244,569	51,499,491	539,089,227	HC
CINCINNATI INDEMNITY CO, THE OH 23280 (513) 870-2000 76,859,227 6,749,975 70,109,253 761,528 CW MT PI SU V CINCINNATI INS CO, THE OH 10677 (513) 870-2000 9,343,031,687 5,565,799,153 3,777,232,534 29,680,063 CW DI MT PI SU V CINCINNATI LIFE INS CO OH 76236 (513) 870-2000 3,165,185,490 2,862,222,335 302,963,155 2,390,961 DI II CITADEL LIFE AND HEALTH INS CO AZ 71897 (602) 254-5866 6,702,174 1,799,944 4,902,231 0 L CITATION INS CO CA 42242 (614) 475-3178 28,286,509 8,078,895 20,207,613 0 CW MT PI SU V CITCO LIFE INS CO AZ (931) 484-8411 Financial Information Not Available † U CITIZENS INS CO OF AMERICA MI 31534 (508) 853-7200 1,517,949,048 819,804,000 698,145,048 45,623 CW MT PI SU V CITIZENS NATIONAL LIFE INS CO TX 82082 (512) 837-7100 12,153,871 10,015,862 2,138,009 64,201 DII	CIM INS CORP	MI	22004	(248) 263-6900	17,345,000	973,880	16,371,120	0	CI VE
CINCINNATI INS CO, THE OH 10677 (513) 870-2000 9,343,031,687 5,565,799,153 3,777,232,534 29,680,063 CW DI MT PI SU V CINCINNATI LIFE INS CO OH 76236 (513) 870-2000 3,165,185,490 2,862,222,335 302,963,155 2,390,961 DI II CITADEL LIFE AND HEALTH INS CO AZ 71897 (602) 254-5866 6,702,174 1,799,944 4,902,231 0 L CITADEL LIFE INS CO CA 42242 (614) 475-3178 28,286,509 8,078,895 20,207,613 0 CW MT PI SU V CITCO LIFE INS CO CA 42242 (614) 475-3178 28,286,509 8,078,895 20,207,613 0 CW MT PI SU V CITCO LIFE INS CO AZ ···· (931) 484-8411 Financial Information Not Available † U CITIZENS INS CO OF AMERICA MI 3153 (508) 853-7200 1,517,949,048 819,804,000 698,145,048 45,623 CW MT PI SU V CITIZENS NATIONAL LIFE INS CO TX 82082 (512) 837-7100 12,153,871 10,015,862 2,138,009 64,201 DI II	CINCINNATI CASUALTY CO, THE	OH	28665	(513) 870-2000	293,228,034	24,685,052	268,542,982	226,187	CW DI MT PI SU VE
CINCINNATI LIFE INS CO OH 76236 (513) 870-2000 3,165,185,490 2,862,222,335 302,963,155 2,390,961 DH CITADEL LIFE AND HEALTH INS CO AZ 71897 (602) 254-5866 6,702,174 1,799,944 4,902,231 0 L CITADEL LIFE AND HEALTH INS CO CA 42242 (614) 475-3178 28,286,509 8,078,895 20,207,613 0 CW MT PI SU V CITCO LIFE INS CO AZ (931) 484-8411 Financial Information Not Available † U CITIZENS INS CO OF AMERICA MI 3153 (508) 853-7200 1,517,949,048 819,804,000 698,145,048 45,623 CW MT PI SU V CITIZENS NATIONAL LIFE INS CO TX 82082 (512) 837-7100 12,153,871 10,015,862 2,138,009 64,201 DI I	CINCINNATI INDEMNITY CO, THE	ОН	23280	(513) 870-2000	76,859,227	6,749,975	70,109,253	761,528	CW MT PI SU VE
CITADEL LIFE AND HEALTH INS CO AZ 71897 (602) 254-5866 6,702,174 1,799,944 4,902,231 0 L CITATION INS CO CA 42242 (614) 475-3178 28,286,509 8,078,895 20,207,613 0 CW MT PI SU V CITCO LIFE INS CO AZ (931) 484-8411 Financial Information Not Available † U CITIZENS INS CO OF AMERICA MI 31534 (508) 853-7200 1,517,949,048 819,804,000 698,145,048 45,623 CW MT PI SU V CITIZENS NATIONAL LIFE INS CO TX 82082 (512) 837-7100 12,153,871 10,015,862 2,138,009 64,201 DI	CINCINNATI INS CO, THE	OH	10677	(513) 870-2000	9,343,031,687	5,565,799,153	3,777,232,534	29,680,063	CW DI MT PI SU VE
CITATION INS CO CA 42242 (614) 475-3178 28,286,509 8,078,895 20,207,613 0 CW MT PI SU V CITCO LIFE INS CO AZ (931) 484-8411 Financial Information Not Available † U CITZENS INS CO OF AMERICA MI 31534 (508) 853-7200 1,517,949,048 819,804,000 698,145,048 45,623 CW MT PI SU V CITIZENS NATIONAL LIFE INS CO TX 82082 (512) 837-7100 12,153,871 10,015,862 2,138,009 64,201 DI	CINCINNATI LIFE INS CO	ОН	76236	(513) 870-2000	3,165,185,490	2,862,222,335	302,963,155	2,390,961	DI LI
CITCO LIFE INS CO AZ ··· (931) 484-8411 Financial Information Not Available † U CITIZENS INS CO OF AMERICA MI 31534 (508) 853-7200 1,517,949,048 819,804,000 698,145,048 45,623 CW MT PI SU V CITIZENS NATIONAL LIFE INS CO TX 82082 (512) 837-7100 12,153,871 10,015,862 2,138,009 64,201 DI I	CITADEL LIFE AND HEALTH INS CO	AZ	71897	(602) 254-5866	6,702,174	1,799,944	4,902,231	0	LR
CITIZENS INS CO OF AMERICA MI 31534 (508) 853-7200 1,517,949,048 819,804,000 698,145,048 45,623 CW MT PI SU V CITIZENS NATIONAL LIFE INS CO TX 82082 (512) 837-7100 12,153,871 10,015,862 2,138,009 64,201 DI I	CITATION INS CO	CA	42242	(614) 475-3178	28,286,509	8,078,895	20,207,613	0	CW MT PI SU VE
CITIZENS NATIONAL LIFE INS CO TX 82082 (512) 837-7100 12,153,871 10,015,862 2,138,009 64,201 DI I	CITCO LIFE INS CO	AZ		(931) 484-8411	Fin	ancial Informatio	n Not Available	†	UR
	CITIZENS INS CO OF AMERICA	MI	31534	(508) 853-7200	1,517,949,048	819,804,000	698,145,048	45,623	CW MT PI SU VE
CIVIL SERVICE EMPLOYEES INS CO CA 10693 (925) 817-6300 195,269,333 87,464,593 107,804,740 2,983,449 CI DI MT PI V	CITIZENS NATIONAL LIFE INS CO	TX	82082	(512) 837-7100	12,153,871	10,015,862	2,138,009	64,201	DI LI
	CIVIL SERVICE EMPLOYEES INS CO	CA	10693	(925) 817-6300	195,269,333	87,464,593	107,804,740	2,983,449	CI DI MT PI VE

Company Names: Authorized Lines:

 CO = COMPANY
 CORP = CORPORATION
 INS = INSURANCE
 RRG = RISK RETENTION GROUP

 CE = CERTIFICATE OF EXEMPTION (WITH LINES OF AUTHORITY)
 CI = CASUALTY
 CP = CAPTIVE INSURER
 CW = CASUALTY WITH WORKERS' COMPENSATION
 DI = DISABILITY
 DS = DENTAL SERVICE

 HC = HEALTH CARE SERVICES ORGANIZATION
 HS = HOSPITAL SERVICE
 LC = LIFE CARE PROVIDER
 LP = LIFE CARE PROVIDER PROVISIONAL PERMIT

 LI = LIFE LAND DISABILITY REINSURANCE
 MG = MORTGAGE GUARANTY
 MR = MECHANICAL REIMBURSEMENT REINSURANCE
 MS = MEDICAL SERVICE

 MT = MARINE AND TRANSPORTATION
 OS = OPTOMETRIC SERVICE
 PD = PREPAID DENTAL PLAN
 PI = PROPERTY
 PL = PREPAID LEGAL

 RG = DOMESTIC RISK RETENTION GROUP
 SU = SURETY
 TI = TITLE
 UR = UNAFFILIATED CREDIT LIFE AND DISABILITY REINSURANCE
 VA = VARIABLE ANNUITY

 VE = VEHICLE
 VL = VARIABLE LIFE
 UR = UNAFFILIATED CREDIT LIFE AND DISABILITY REINSURANCE
 VA = VARIABLE ANNUITY

Financial information is as of 12/31/2010 unless alternative fiscal year end is indicated. † Fiscal year financial information due August 1 or November 1, 2011 pursuant to A.R.S. § 20-1083. ‡ Financial information was not required during this period or is not available due to regulatory action or notification of merger or withdrawal.

NAME	DOMICILE	NAIC #	TELEPHONE	ASSETS	LIABILITIES	CAPITAL & SURPLUS	ARIZONA PREMIUMS	AUTHORIZED LINES
CLAIM PROFESSIONALS LIABILITY INS CO (A RRG)	VT	12172	(802) 229-5042	2,797,629	1,570,780	1,226,849	18,712	CI
CLARENDON NATIONAL INS CO	NJ	20532	(609) 378-5482	741,108,232	471,422,857	269,685,375	80,018	CW DI MT PI SU VE
CLEAR LAKE INS, INC.	AZ		(602) 512-2110	Fi	nancial Informati	on Not Available	3	CP
CLEARWATER INS CO	DE	25070	(203) 977-8024	1,318,524,407	1,031,564,559	286,959,848	575	CI DI MT PI SU VE
CLINIC MUTUAL INS CO RRG	HI	43770	(808) 521-0723	5,757,164	296,024	5,461,140	0	CI
CMG MORTGAGE ASSURANCE CO	WI	29114	(608) 238-5851	15,113,564	1,879,300	13,234,264	823	MG
CMG MORTGAGE INS CO	WI	40266	(800) 937-2644	392,627,164	287,156,717	105,470,447	934,447	MG
COAST LIFE INS CO	AZ		(602) 258-2422	Fin	ancial Informatio	n Not Available	†	UR
COAST NATIONAL INS CO	CA	25089	(954) 316-5200	692,084,846	315,712,661	376,372,185	55,413,564	CI PI VE
COFACE NORTH AMERICA INS CO	MA	31887	(609) 469-0400	109,742,633	59,976,816	49,765,817	51,175	CI SU
COLISEUM REINSURANCE CO	DE	36552	(212) 493-9300	602,984,593	159,807,590	443,177,003	0	CI MT PI SU VE
COLLEGE RRG, INC.	VT	13613	(802) 864-5599	9,357,236	6,156,078	3,201,158	0	CI
COLONIAL AMERICAN CASUALTY AND SURETY CO	MD	34347	(847) 605-6000	25,710,070	2,138,434	23,571,636	(2,269)	CI MT PI SU VE
COLONIAL LIFE & ACCIDENT INS CO	SC	62049	(803) 798-7000	2,300,052,819	1,808,314,556	491,738,263	20,353,581	DI LI
COLONIAL LIFE INS CO OF TEXAS	ТХ	88153	(817) 390-2239	16,896,971	2,918,598	13,978,373	2,365	DI LI
COLONIAL PENN LIFE INS CO	PA	62065	(215) 928-8000	733,759,228	660,494,799	73,264,429	2,984,966	DI LI
COLONIAL SURETY CO	PA	10758	(201) 573-8788	39,996,512	19,787,167	20,209,346	149,549	CI SU
COLONNADE, THE **	AZ		(623) 975-8700	26,209,405	27,362,163	(1,152,758)	0	LC
COLONY SPECIALTY INS CO	ОН	36927	(804) 560-2000	123,526,783	45,381,049	78,145,734	0	CI MT PI SU VE
COLORADO BANKERS LIFE INS CO	CO	84786	(303) 220-8500	182,985,021	165,133,700	17,851,321	652,908	DI LI
COLORADO CASUALTY INS CO	NH	41785	(617) 357-9500	24,878,515	3,015,764	21,862,751	32,510,792	CW MT PI SU VE
COLUMBIA INS CO	NE	27812	(402) 916-3000	12,952,033,893	4,090,344,646	8,861,689,249	0	CI DI MT PI SU VE
COLUMBIA MUTUAL INS CO	MO	40371	(573) 474-6193	374,513,121	187,962,177	186,550,944	0	CI MT PI SU VE
COLUMBIA NATIONAL RRG, INC.	VT	10803	(802) 864-5599	2,124,510	785,992	1,338,518	0	CI
COLUMBIAN LIFE INS CO	IL	76023	(607) 724-2472	256,293,925	236,761,604	19,532,321	436,218	DI LI
COLUMBIAN MUTUAL LIFE INS CO	NY	62103	(607) 724-2472	914,520,478	826,115,700	88,404,778	105,056	DI LI
COLUMBUS LIFE INS CO	ОН	99937	(513) 361-6700	2,916,264,107	2,657,734,292	258,529,815	6,156,581	DI LI VL
COMBINED INS CO OF AMERICA	IL	62146	(847) 953-2025	2,543,794,461	1,802,130,459	741,664,002	2,763,879	DI LI
COMMERCE AND INDUSTRY INS CO	NY	19410	(212) 770-7000	8,311,479,736	6,424,524,414	1,886,955,322	13,562,271	CW MT PI SU VE
COMMERCE TITLE INS CO	CA	50026	(214) 981-5000	17,712,377	9,808,775	7,903,602	0	TI
COMMERCE WEST INS CO	CA	13161	(508) 943-9000	177,793,014	111,014,459	66,778,555	5,804,938	CI PI VE
COMMERCIAL ALLIANCE INS CO	TX	10906	(713) 960-1214	30,042,224	14,812,473	15,229,751	0	MT SU VE
COMMERCIAL CASUALTY INS CO	CA	32280	(402) 916-3000	142,007,702	69,567,648	72,440,054	0	CW
COMMERCIAL TRAVELERS MUTUAL INS CO	NY	81426	(315) 797-5200	32,684,902	25,779,889	6,905,012	15,296	DI
COMMONWEALTH ANNUITY AND LIFE INS CO	MA	84824	(508) 460-2400	6,755,658,499	6,344,045,527	411,612,972	2,378,646	DI LI VA VL
COMMONWEALTH INS CO OF AMERICA	WA	10220	(206) 382-6670	40,925,085	16,744,177	24,180,908	138,138	CI MT PI VE
COMMONWEALTH LAND TITLE INS CO	NE	50083	(904) 854-8100	615,675,531	401,842,255	213,833,276	11,358,923	TI
COMMONWEALTH TRUST CREDIT LIFE INS CO	AZ		(602) 200-6900	Fin	ancial Informatio	n Not Available	†	UR
COMMUNITY BLOOD CENTERS' EXCHANGE RRG	IN	13893	(913) 529-3213	22,665,274	11,807,675	10,857,599	0	CI

Company Names: Authorized Lines:

 CO = COMPANY
 CORP = CORPORATION
 INS = INSURANCE
 RRG = RISK RETENTION GROUP

 CE = CERTIFICATE OF EXEMPTION (WITH LINES OF AUTHORITY)
 CI = CASUALTY
 CP = CAPTIVE INSURER
 CW = CASUALTY WITH WORKERS' COMPENSATION
 DI = DISABILITY
 DS = DENTAL SERVICE

 HC = HEALTH CARE SERVICES ORGANIZATION
 HS = HOSPITAL SERVICE
 LC = LIFE CARE PROVIDER
 LP = LIFE CARE PROVIDER PROVISIONAL PERMIT

 LI = LIFE
 LR = LIFE AND DISABILITY REINSURANCE
 MG = MORTGAGE GUARANTY
 MR = MECHANICAL REIMBURSEMENT REINSURANCE
 MS = MEDICAL SERVICE

 MT = MARINE AND TRANSPORTATION OS = OPTOMETRIC SERVICE
 PD = PREPAID DENTAL PLAN
 PI = PROPERTY
 PL = PREPAID LEGAL

 RG = DOMESTIC RISK RETENTION GROUP
 SU = SURETY
 TI = TITLE
 UR = UNAFFILIATED CREDIT LIFE AND DISABILITY REINSURANCE
 VA = VARIABLE ANNUITY

 VE = VEHICLE
 VL = VARIABLE LIFE
 UR = UNAFFILIATED CREDIT LIFE AND DISABILITY REINSURANCE
 VA = VARIABLE ANNUITY

Financial information is as of 12/31/2010 unless alternative fiscal year end is indicated. † Fiscal year financial information due August 1 or November 1, 2011 pursuant to A.R.S. § 20-1083. ‡ Financial information was not required during this period or is not available due to regulatory action or notification of merger or withdrawal.

CONSTITUTION LIFE INS CO TX 62359 (407) 995-8000 62.944.599 25.712.693 37.231,906 149,675 CONSUMER SPECIALTIES INS. CO., RRG VT 10075 (802) 229-5042 6.252,212 2.663,646 3,588,566 0 CONSUMER SPECIALTIES INS. CO., RISK RETENTION GRP. VT 10075 Name changed 10/25/10, now known as CONSUMER SPECIALTIES INS. CO., RRG 0 CONSUMERS INS USA, INC. TN 10204 (615) 896-6133 60,934,882 35.623,306 25.311,576 0 CONSUMERS LIFE INS CO OH 62375 (216) 687-7000 31.902,802 18.272,267 13.630,535 0 CONTINENTAL AMERICAN INS CO SC 71730 (803) 256-6265 116,795,676 84,164,484 32,631,192 3,102,257 CONTINENTAL ASSURANCE CO IL 62413 (312) 822-5000 39,595,457,933 29,774,261,520 9,821,196,413 57,417,438 O CONTINENTAL CASUALTY CO IL 20443 (312) 822-5000 39,595,457,933 29,774,261,520 9,821,196,413 57,417,438 O CONTINENTAL GEN	CW MT PI SU VE DI L CW MT PI SU VE SUSPENDED DI L CW DI L CV DI LI VA VI CW DI MT PI SU VE DI L CW DI MT PI SU VE
COMPANION PROPERTY AND CASUALTY INS CO SC 12157 (803) 735-6672 564,713.047 348,181,737 216,531,310 3,952,824 COMPASS INS CO NY 2199 (513) 425-5899 14.009,877 1.465,566 12,404,311 0 COMPASS INS CO TX 6094 (770) 998 9936 49.887,284 14,222,082 35,665,202 15,077 COMPUTER INS CO RI 34711 (401) 431-2920 25,754,943 1,092,525 24,462,418 128,315 COMPAUSES LIFE INS CO CA 12177 (115) 593,5100 223,564,734 128,660,798 94,993,936 818,850 CONNECTICUT GENERAL LIFE INS CO CA 2177 (415) 593,5100 223,564,734 17,040,952,884 3,014,504,500 188,794,401 CONNECTICUT LIFE INS CO CT 62308 (17) 174,6100 4238,816 47,975 390,166 0 CONSECO LIFE INS CO IN 6900 (17) 171,6100 4227,899,226 4,169,157,742 103,651,44 4,012,163 CONSUMER SPECIALTIES INS. CO., RRG T 10075	CW MT PI SU VE SUSPENDED DI L DI L CV DI LI VA VI DI LI VA VI CW DI MT PI SU VE DI L
COMPASS INS CO NY 21989 (13) 425-5899 14.09,877 14.05,566 12.044,311 0 COMPASS INS CO TX 6094 (70) 998-8936 49.887,284 14.222,082 35.665,202 15.077 COMPUTER INS CO RI 3471 (40) 431-2220 25.754,943 1092,525 24.662,418 128.315 COMPUTER INS CO CA 12177 (415) 593-5100 223.564,734 128.660,798 94.903,936 818.650 CONGRESS LIFE INS CO CA 27394 (602) 266-1166 13.321,836 734.288 12.587,547 0 CONNECTICUT GENERAL LIFE INS CO CT 62308 (215) 761-1000 20.055,457,384 17.040,952,884 3.014,504,500 188,794,401 CONNECTICUT LIFE INS CO IN 6500 (317) 817-6100 4.272,899,236 4.169,157,742 103.651,494 4.012,163 CONSTITUTION INS CO IN 6239 (407) 995-8000 6.2,944,599 25,712,493 37,231,966 14.64,87 CONSUMER SPECIALTIES INS. CO., RISK RETENTION GRP. VT 10075	SUSPENDED DI L M CW DI L VA VI DI LI VA VI CW DI MT PI SU VE DI L
COMPBENEFITS INS CO TX 60984 (770) 998-8936 49.887.284 14.222.082 35.665.202 15.077 COMPUTER INS CO RI 3471 (001) 431-2920 25.754,943 1092.525 24.662.418 128.315 COMPUTER INS CO CA 1217 (15) 593-5100 223.564.734 128.60.798 94.903.936 818.650 0 CONGRESS LIFE INS CO CA 273 (602) 266-1166 13.321.836 734.288 12.587.547 0 </td <td>DI L MT CV DI LI VA VI DI LI VA VI CW DI MT PI SU VE DI L DI L</td>	DI L MT CV DI LI VA VI DI LI VA VI CW DI MT PI SU VE DI L DI L
COMPUTER INS CO RI 3471 (401) 431-2920 25,754,943 1,092,525 24,662,418 128,315 COMPWEST INS CO CA 1217 (415) 593,5100 223,564,734 128,600,798 94,903,936 818,650 CONGRESS LIFE INS CO AZ 73504 (602) 266-1166 13,321,836 734,288 12,587,547 0 CONNECTICUT GENERAL LIFE INS CO CT 64308 (215) 761-1000 20,055,457,384 17,040,952,884 3,014,504,500 188,794,401 CONNECTICUT LIFE INS AND ANNUITY CORP AZ 7445 (480) 607-1602 438,161 47.975 390,186 0 CONSECTICUT LIFE INS CO IN 65900 (317) 817-6100 4.272,899,236 4.169,157,742 103,651,494 4.012,163 CONSTITUTION INS CO IN 65900 (317) 817-6100 4.272,899,236 4.169,157,742 103,651,494 4.012,163 CONSUMER SPECIALTIES INS.CO, RRG TX 6235 (407) 995,8000 62,944,599 257,712,493 37,231,906 149,675 CONSUMER SPECIALTIES INS.CO, RRG TI	M CV DI L DI LI VA VI LF DI L CW DI MT PI SU VE DI L
CONSIDER CAL 12177 (415) 593-5100 223,564,734 128,660,798 94,903,936 818,650 CONGRESS LIFE INS CO AZ 73504 (602) 266-1166 13,321,836 734,288 12,587,547 0 CONNECTICUT GENERAL LIFE INS CO CT 62308 (215) 761-1000 20,055,457,384 17,040,952,884 3,014,504,500 188,794,401 CONNECTICUT LIFE INS AND ANNUITY CORP AZ 7445 (480) 607-1602 438,161 47,975 390,186 0 CONSECTICUT LIFE INS CO IN 6590 (317) 817-6100 4.272,809,236 4,169,157,742 103,651,494 4,012,163 CONSTITUTION INS CO NY 32190 (402) 951-6116 12,628,760 341,050 12,287,710 0 C CONSUMER SPECIALTIES INS CO., RRG TX 62325 (407) 995 8000 62,944,599 25,712,693 37,231,906 149,675 CONSUMER SPECIALTIES INS. CO., RRG TI 10075 Name changed 10/25/10, now known as CONSUMER SPECIALTIES INS. CO., RRG 0 CONSUMERS INS USA, INC. TN 10204	CV DI L DI LI VA VI LF DI L CW DI MT PI SU VE DI L
CONGRESS LIFE INS CO AZ 73504 (602) 266-1166 13,321,836 734,288 12,587,547 0 CONNECTICUT GENERAL LIFE INS CO CT 62308 (215) 761-1000 20,055,457,384 17,040,952,884 3,014,504,500 188,794,401 CONNECTICUT LIFE INS AND ANNUITY CORP AZ 7445 (480) 607-1602 438,161 47,775 390,186 0 CONSECO LIFE INS CO IN 6590 (317) 817-6100 4222,809,236 4,169,157,742 103,651,494 4,012,163 CONSTITUTION INS CO NY 32190 (402) 951-6116 12,628,760 341,050 12,287,710 0 CO CONSUMER SPECIALTIES INS CO, RRG TI 1075 (802) 229-5042 6,252,212 2,663,646 3,588,566 0 CONSUMERS INS USA, INC. TN 10075 Name changed 10/25/10, now known as CONSUMER SPECIALTIES INS. CO, RISK RETENTION GRP. YT 10075 Name changed 10/25/10, now known as CONSUMER SPECIALTIES INS. CO, RISK RETENTION GRP. YT 10075 803) 256-6265 116,795,676 84,164,484 32,631,192 3,102,257 CONT	DI L DI LI VA VI LF DI L CW DI MT PI SU VE DI L
CONNECTICUT GENERAL LIFE INS CO CT 62308 (215) 761-1000 20.055,457,384 17.040,952,884 3.014,504,500 188,794,401 CONNECTICUT LIFE INS AND ANNUITY CORP AZ 74454 (480) 607-1602 438,161 47.975 390.186 0 CONSECO LIFE INS CO IN 65900 (317) 817-6100 4.272.809,236 4,169,157,742 103,651,494 4,012,163 CONSTITUTION INS CO NY 32190 (402) 951-6116 12.687,760 341,050 12,287,710 0 C CONSUMER SPECIALTIES INS CO, RRG YT 10075 (802) 229,5042 6,252,212 2,663,646 3,588,566 0 CONSUMER SPECIALTIES INS. CO, RISK RETENTION GRP. YT 10075 Name changed 10/25/10, now known as CONSUMER SPECIALTIES INS. CO, RRG 0 CONSUMERS INS USA, INC. TN 10204 (615) 896-6133 60,934,882 35,623,306 25,311,576 0 CONSUMERS SINS USA, INC. CONTINENTAL AMERICAN INS CO SC 7170 (803) 256-6265 116,795,676 84,164,484 32,631,192 3,102,257 CONTIN	DI LI VA VI LF DI L CW DI MT PI SU VE DI L
CONNECTICUT LIFE INS AND ANNUITY CORP AZ 7445 (480) 607-1602 438.161 47,975 390.186 0 CONSECO LIFE INS CO IN 65900 (317) 817-6100 4.272.809.236 4.169,157,742 103.651,494 4.012.163 CONSTITUTION INS CO NY 32190 (402) 951-6116 12.628,760 341.050 12.287,710 0 0 0 CONSTITUTION LIFE INS CO TX 62359 (407) 995-8000 62.944,599 25.712,693 37.231,906 149,675 CONSUMER SPECIALTIES INS. CO., RRG TX 10075 (802) 229-5042 6.252,212 2.663,646 3,588,566 0 CONSUMER SPECIALTIES INS. CO., RISK RETENTION GRP. TV 10075 Name changed 10/25/10, now known as CONSUMER SPECIALTIES INS. CO., RRG 0 CONSUMERS LIFE INS CO OH 62375 (216) 687-7000 31,902,802 18.272,267 13,630,535 0 CONTINENTAL AMERICAN INS CO SC 7173 (803) 256-6265 116,795,676 84,164,484 32,631,192 3,102,257 CONTINENTAL ASSURANCE CO IL	LF Di L CW di MT Pi SU VE Di L
CONSECO LIFE INS CO IN 65900 (317) 817-6100 4.272,809,236 4,169,157,742 103,651,494 4,012,163 CONSECO LIFE INS CO NY 32190 (402) 951-6116 12,628,760 341,050 12,287,710 0 0 0 CONSTITUTION LIFE INS CO TX 62359 (407) 995-8000 62,944,599 25,712,693 37,231,960 149,675 CONSUMER SPECIALTIES INS. CO., RRG TT 10075 (802) 229-5042 6,252,212 2,663,646 3,588,566 0 CONSUMER SPECIALTIES INS. CO., RISK RETENTION GRP. T 10075 Name changed 10/25/10, now known as CONSUMER SPECIALTIES INS. CO., RRG 0 CONSUMERS LIFE INS CO OH 62375 (216) 687-7000 31,902,802 18,272,267 13,630,535 0 CONTINENTAL AMERICAN INS CO C T1730 (803) 256-6265 116,795,676 84,164,484 32,631,192 3,102,257 CONTINENTAL ASSURANCE CO IL 62413 (312) 822-5000 3,235,385,255 2,737,784,592 497,600,663 501,012 CONTINENTAL GENERAL INS CO	DI L CW DI MT PI SU VE DI L
CONSTITUTION INS CO NY 32190 (402) 951-6116 12,628,760 341,050 12,287,710 0 C CONSTITUTION INS CO TX 62359 (402) 951-6116 12,628,760 341,050 12,287,710 0 C CONSTITUTION LIFE INS CO TX 62359 (407) 995-8000 62,944,599 25,712,693 37,231,906 149,675 CONSUMER SPECIALTIES INS. CO., RISK RETENTION GRP. VT 10075 (802) 229-5042 6,252,212 2,663,646 3,588,566 0 CONSUMER SPECIALTIES INS. CO., RISK RETENTION GRP. VT 10075 (815) 896-6133 60,934,882 35,623,306 25,311,576 0 CONSUMERS LIFE INS CO OH 62375 (216) 687-7000 31,902,802 18,272,267 13,630,535 0 CONTINENTAL AMERICAN INS CO SC 71730 (803) 256-6265 116,795,676 84,164,484 32,631,192 3,102,257 CONTINENTAL ASSURANCE CO IL 62413 (312) 822-5000 3,255,385,255 2,737,784,592 497,600,663 501,012 CONTINENTAL	CW DI MT PI SU VE Di L
CONSTITUTION LIFE INS CO TX 62359 (407) 995-8000 62,944,599 25,712,693 37,231,906 149,675 CONSUMER SPECIALTIES INS. CO., RRG VT 10075 (802) 229-5042 6,252,212 2,663,646 3,588,566 0 CONSUMER SPECIALTIES INS. CO., RISK RETENTION GRP. VT 10075 Name changed 10/25/10, now known as CONSUMER SPECIALTIES INS. CO., RRG 0 CONSUMERS LIFE INS CO TN 10204 (615) 896-6133 60,934,882 35,623,006 25,311,576 0 CONSUMERS LIFE INS CO OH 62375 (216) 687-7000 31,902,802 18,272,267 13,630,535 0 CONTINENTAL AMERICAN INS CO SC 71730 (803) 256-6265 116,795,676 84,164,484 32,631,192 3,102,257 CONTINENTAL ASSURANCE CO IL 62413 (312) 822-5000 3,235,855,55 2,737,784,592 497,600,663 501,012 CONTINENTAL CASUALTY CO IL 20443 (312) 822-5000 3,255,783 29,774,261,520 9,821,196,413 57,417,438 0 CONTINENTAL GENERAL INS CO FL <td>DI L</td>	DI L
CONSUMER SPECIALTIES INS. CO., RRG VT 10075 (802) 229-5042 6.252,212 2.663,646 3,588,566 0 CONSUMER SPECIALTIES INS. CO., RISK RETENTION GRP. VT 10075 Name changed 10/25/10, now known as CONSUMER SPECIALTIES INS. CO., RRG CONSUMERS INS USA, INC. TN 10204 (615) 896-6133 60,934,882 35,623,306 25,311,576 0 CONSUMERS LIFE INS CO OH 62375 (216) 687-7000 31,902,802 18,272,267 13,630,535 0 CONTINENTAL AMERICAN INS CO SC 71730 (803) 256-6265 116,795,676 84,164,484 32,631,192 3,102,257 CONTINENTAL ASSURANCE CO IL 62413 (312) 822-5000 3,235,385,255 2,737,784,592 497,600,663 501,012 CONTINENTAL CASUALTY CO IL 20443 (312) 822-5000 3,235,385,255 2,737,784,592 497,600,663 501,012 CONTINENTAL GENERAL INS CO OH 71404 (512) 451-2224 216,269,233 179,748,054 36,521,179 1,594,195 CONTINENTAL GENERAL INS CO FL 39551	
CONSUMER SPECIALTIES INS. CO., RISK RETENTION GRP. VT 10075 Name changed 10/25/10, now known as CONSUMER SPECIALTIES INS. CO., RRG CONSUMERS INS USA, INC. TN 10204 (615) 896-6133 60,934,882 35,623,306 25,311,576 0 CONSUMERS LIFE INS CO OH 62375 (216) 687-7000 31,902,802 18,272,267 13,630,535 0 CONTINENTAL AMERICAN INS CO SC 71730 (803) 256-6265 116,795,676 84,164,484 32,631,192 3,102,257 CONTINENTAL ASSURANCE CO IL 62413 (312) 822-5000 3,235,385,255 2,737,784,592 497,600,663 501,012 CONTINENTAL CASUALTY CO IL 20443 (312) 822-5000 39,595,457,933 29,774,261,520 9,821,196,413 57,417,438 OC CONTINENTAL GENERAL INS CO OH 71404 (512) 451-2224 216,269,233 1179,748.054 36,521,179 1,594,195 CONTINENTAL HERITAGE INS CO FL 39551 (440) 229-3420 7,736,006 1,381,179 6,354,827 4,433 CONTINENTAL INDEMNITY CO IA 28258 (402) 827-3424 60,759,560 37,857,498 22,902,0	C
CONSUMERS INS USA, INC. TN 10204 (615) 896-6133 60.934.882 35,623,306 25,311,576 0 CONSUMERS LIFE INS CO OH 62375 (216) 687-7000 31,902,802 18,272,267 13,630,535 0 CONTINENTAL AMERICAN INS CO SC 71730 (803) 256-6265 116,795,676 84,164,484 32,631,192 3,102,257 CONTINENTAL ASSURANCE CO IL 62413 (312) 822-5000 3,235,385,255 2,737,784,592 497,600,663 501,012 CONTINENTAL ASSURANCE CO IL 20443 (312) 822-5000 3,9595,457,933 29,774,261,520 9,821,196,413 57,417,438 OC CONTINENTAL GENERAL INS CO IL 20443 (512) 451-2224 216,269,233 179,748,054 36,521,179 1,594,195 CONTINENTAL HERITAGE INS CO FL 39551 (440) 227.3224 60.759,560 37,857,498 22,902,063 0 CONTINENTAL INDEMNITY CO IA 28258 (402) 827.3424 60.759,560	
CONSUMERS LIFE INS CO OH 62375 (216) 687-7000 31,902,802 18,272,267 13,630,535 0 CONTINENTAL AMERICAN INS CO SC 71730 (803) 256-6265 116,795,676 84,164,484 32,631,192 3,102,257 CONTINENTAL ASSURANCE CO IL 62413 (312) 822-5000 3,235,385,255 2,737,784,592 497,600,663 501,012 CONTINENTAL CASUALTY CO IL 20443 (312) 822-5000 39,595,457,933 29,774,261,520 9,821,196,413 57,417,438 OC CONTINENTAL GENERAL INS CO OH 71404 (512) 451-2224 216,269,233 179,748,054 36,521,179 1,594,195 CONTINENTAL HERITAGE INS CO FL 39551 (440) 229-3420 7,736,006 1,381,179 6,354,827 4,433 CONTINENTAL INDEMNITY CO IA 28258 (402) 827-3424 60,759,560 37,857,498 22,902,063 0 CONTINENTAL LINS CO, THE PA 35289 (312) 822-5000 2,658,211,607 1,146,516,540 3,359,747 O CONTINENTAL LIFE INS CO OF BRENTWOOD, TN TN 6850 615) 377-1300 143,867,260 8	
CONTINENTAL AMERICAN INS CO SC 71730 803) 256-6265 116,795,676 84,164,484 32,631,192 3,102,257 CONTINENTAL ASSURANCE CO IL 62413 (312) 822-5000 3,235,385,255 2,737,784,592 497,600,663 501,012 CONTINENTAL CASUALTY CO IL 20443 (312) 822-5000 39,595,457,933 29,774,261,520 9,821,196,413 57,417,438 O CONTINENTAL GENERAL INS CO OH 7140 (512) 451-2224 216,269,233 179,748,054 36,521,179 1,594,195 O CONTINENTAL HERITAGE INS CO FL 39551 (440) 229-3420 7,736,006 1,381,179 6,354,827 4,433 CONTINENTAL INDEMNITY CO IA 28258 (402) 827-3424 60,759,560 37,857,498 22,902,063 0 O CONTINENTAL INS CO, THE PA 35289 (312) 822-5000 2,658,211,607 1,511,695,067 1,146,516,540 3,359,747 O CONTINENTAL LIFE INS CO OF BRENTWOOD, TN TN 6850 (515) 377-1300 143,867,260 84,877,650 58,989,610 514,256 CONTINENTAL WESTERN INS CO IA 10804 </td <td>CI MT PI VE</td>	CI MT PI VE
CONTINENTAL ASSURANCE CO IL 62413 (312) 822-5000 3,235,385,255 2,737,784,592 497,600,663 501,012 CONTINENTAL CASUALTY CO IL 20443 (312) 822-5000 39,595,457,933 29,774,261,520 9,821,196,413 57,417,438 CO CONTINENTAL GENERAL INS CO OH 71404 (512) 451-2224 216,269,233 179,748,054 36,521,179 1,594,195 CONTINENTAL HERITAGE INS CO FL 3955 (402) 227-3424 60,759,560 37,857,498 22,902,063 0 CONTINENTAL INDEMNITY CO IA 28258 (402) 827-3424 60,759,560 37,857,498 22,902,063 0 CONTINENTAL LINS CO, THE PA 35289 (312) 82,25000 2,658,211,607 1,146,516,540 3,359,747 C CONTINENTAL LIFE INS CO OF BRENTWOOD, TN TN 6850 (615) 377-1300 143,867,260 84,877,650 58,989,610 514,256 CONTINENTAL WESTERN INS CO IA 10804 (515) 473-3000 215,252,588 135,095,921 80,156,667 3,368,429	DI L
CONTINENTAL CASUALTY CO IL 20443 (312) 822-5000 39,595,457,933 29,774,261,520 9,821,196,413 57,417,438 CO CONTINENTAL GENERAL INS CO OH 71404 (512) 451-2224 216,269,233 179,748,054 36,521,179 1,594,195 I CONTINENTAL HERITAGE INS CO FL 39551 (440) 229-3420 7,736,006 1,381,179 6,354,827 4,433 4,433 CONTINENTAL INDEMNITY CO IA 28258 (402) 827-3424 60,759,560 37,857,498 22,902,063 0 0 CONTINENTAL INS CO, THE PA 35289 (312) 822-5000 2,658,211,607 1,511,695,067 1,146,516,540 3,359,747 CO CONTINENTAL LIFE INS CO OF BRENTWOOD, TN TN 68500 (615) 377-1300 143,867,260 84,877,650 58,989,610 514,256 CONTINENTAL WESTERN INS CO IA 10804 (515) 473-3000 215,252,588 135,095,921 80,156,667 3,368,429	DI L
CONTINENTAL GENERAL INS CO OH 71404 (512) 451-2224 216,269,233 179,748,054 36,521,179 1,594,195 CONTINENTAL HERITAGE INS CO FL 39551 (440) 229-3420 7,736,006 1,381,179 6,354,827 4,433 CONTINENTAL INDEMNITY CO IA 28258 (402) 827-3424 60,759,560 37,857,498 22,902,063 0 CONTINENTAL INS CO, THE PA 35289 (312) 822-5000 2,658,211,607 1,511,695,067 1,146,516,540 3,359,747 CO CONTINENTAL LIFE INS CO OF BRENTWOOD, TN TN 68500 (615) 377-1300 143,867,260 84,877,650 58,989,610 514,256 CONTINENTAL WESTERN INS CO IA 10804 (515) 473-3000 215,252,588 135,095,921 80,156,667 3,368,429	DIL
CONTINENTAL HERITAGE INS CO FL 39551 (440) 229-3420 7,736,006 1,381,179 6,354,827 4,433 CONTINENTAL INDEMNITY CO IA 28258 (402) 827-3424 60,759,560 37,857,498 22,902,063 0 CONTINENTAL INS CO, THE PA 35289 (312) 822-5000 2,658,211,607 1,511,695,067 1,146,516,540 3,359,747 CO CONTINENTAL LIFE INS CO OF BRENTWOOD, TN TN 68500 (615) 377-1300 143,867,260 84,877,650 58,989,610 514,256 CONTINENTAL WESTERN INS CO IA 10804 (515) 473-3000 215,252,588 135,095,921 80,156,667 3,368,429	CW DI MT PI SU VE
CONTINENTAL INDEMNITY CO IA 28258 (402) 827-3424 60,759,560 37,857,498 22,902,063 0 CONTINENTAL INS CO, THE PA 35289 (312) 822-5000 2,658,211,607 1,511,695,067 1,146,516,540 3,359,747 CO CONTINENTAL LIFE INS CO OF BRENTWOOD, TN TN 68500 (615) 377-1300 143,867,260 84,877,650 58,989,610 514,256 CONTINENTAL WESTERN INS CO IA 10804 (515) 473-3000 215,252,588 135,095,921 80,156,667 3,368,429	DI L
CONTINENTAL INS CO, THE PA 35289 (312) 822-5000 2,658,211,607 1,511,695,067 1,146,516,540 3,359,747 CO CONTINENTAL LIFE INS CO OF BRENTWOOD, TN TN 68500 (615) 377-1300 143,867,260 84,877,650 58,989,610 514,256 514,256 CONTINENTAL WESTERN INS CO IA 10804 (515) 473-3000 215,252,588 135,095,921 80,156,667 3,368,429 IA	SL
CONTINENTAL LIFE INS CO OF BRENTWOOD, TN TN 68500 (615) 377-1300 143.867,260 84.877,650 58.989,610 514.256 CONTINENTAL WESTERN INS CO IA 10804 (515) 473-3000 215,252,588 135,095,921 80,156,667 3,368,429	CW MT PI SU VE
CONTINENTAL WESTERN INS CO IA 10804 (515) 473-3000 215,252,588 135,095,921 80,156,667 3,368,429	CW DI MT PI SU VE
	DIL
CONTINUING CARF RRG. INC. SC 11798 (202) 471-5944 3.634,701 1.073,846 2.560,855 969,653	CW MT PI SU VE
	С
CONTRACTORS BONDING AND INS CO WA 37206 (206) 622-7053 215,373,202 103,450,520 111,922,682 7,690,757	CI MT PI SU VE
CONTRACTORS INS CO. OF NORTH AMERICA, INC., A RRG HI 11603 (808) 540-4315 40,865,850 16,916,107 23,949,741 453,608	C
COPIC INS CO CO 11860 (720) 858-6000 513,412,349 313,099,701 200,312,647 0	С
CORNERSTONE NATIONAL INS CO MO 10783 (573) 817-2481 56,622,421 42,287,405 14,335,016 6,641,128	CI PI VE
CORNHUSKER CASUALTY CO NE 20044 (402) 393-7255 804,952,006 140,077,894 664,874,112 619,587	CW MT PI SU VE
COUNTRY CASUALTY INS CO IL 20982 (309) 821-2707 75,289,048 11,550,515 63,738,533 473,585	CW MT PI SU VE
COUNTRY INVESTORS LIFE ASSURANCE CO IL 94218 (309) 821-2707 244,929,901 84,775,592 160,154,308 1,846,498	DI LI VA VI
COUNTRY LIFE INS CO IL 62553 (309) 821-2707 8,576,560,872 7,591,211,615 985,349,257 12,236,691	DIL
COUNTRY MUTUAL INS CO IL 20990 (309) 821-2707 3,726,195,722 2,088,161,676 1,638,034,046 27,728,664	CW MT PI SU VE
COUNTRY PREFERRED INS CO IL 21008 (309) 821-2707 113,697,779 95,987,063 17,710,716 24,529,545	CW MT PI SU VE
COUNTY REINSURANCE CO AZ ··· (602) 254-5866 Financial Information Not Available †	UF
COURTESY INS CO FL 26492 (954) 429-2400 490,348,502 287,988,530 202,359,973 735,701	CI MT SL

Company Names: Authorized Lines:

 CO = COMPANY
 CORP = CORPORATION
 INS = INSURANCE
 RRG = RISK RETENTION GROUP

 CE = CERTIFICATE OF EXEMPTION (WITH LINES OF AUTHORITY)
 CI = CASUALTY
 CP = CAPTIVE INSURER
 CW = CASUALTY WITH WORKERS' COMPENSATION
 DI = DISABILITY
 DS = DENTAL SERVICE

 HC = HEALTH CARE SERVICES ORGANIZATION
 HS = HOSPITAL SERVICE
 LC = LIFE CARE PROVIDER
 LP = LIFE CARE PROVIDER PROVISIONAL PERMIT

 LI = LIFE
 LR = LIFE AND DISABILITY REINSURANCE
 MG = MORTGAGE GUARANTY
 MR = MECHANICAL REIMBURSEMENT REINSURANCE
 MS = MEDICAL SERVICE

 MT = MARINE AND TRANSPORTATION OS = OPTOMETRIC SERVICE
 PD = PREPAID DENTAL PLAN
 PI = PROPERTY
 PL = PREPAID LEGAL

 RG = DOMESTIC RISK RETENTION GROUP
 SU = SURETY
 TI = TITLE
 UR = UNAFFILIATED CREDIT LIFE AND DISABILITY REINSURANCE
 VA = VARIABLE ANNUITY

 VE = VEHICLE
 VL = VARIABLE LIFE
 UR = UNAFFILIATED CREDIT LIFE AND DISABILITY REINSURANCE
 VA = VARIABLE ANNUITY

Financial information is as of 12/31/2010 unless alternative fiscal year end is indicated. † Fiscal year financial information due August 1 or November 1, 2011 pursuant to A.R.S. § 20-1083. ‡ Financial information was not required during this period or is not available due to regulatory action or notification of merger or withdrawal.

NAME	AUTHORIZED IN A		TELEPHONE	ASSETS	LIABILITIES	CAPITAL &	ARIZONA PREMIUMS	AUTHORIZED LINES
COVENTRY HEALTH AND LIFE INS CO	DE	81973	(800) 843-7421	711,799,800	314,903,333	396,896,470	10,039,672	DI LI
CPA MUTUAL INS. CO. OF AMERICA RRG	VT	10164	(802) 658-9466	23,350,841	13,082,266	10,268,575	115,629	CI
CRANBROOK INS CO	TX	29033	(248) 538-4530	36,833,172	16,516,156	20,317,016	15,531	CI DI MT PI SU
CRESTBROOK INS CO	OH	18961	(614) 249-7111	101,355,649	206,722	101,148,927	0	CI MT PI SU VE
CROATIAN FRATERNAL UNION OF AMERICA	PA	56634	(412) 351-3909	358,188,929	342,337,770	15,851,159	59,553	DI LI
CROSSFIT RRG, INC.	MT	13720	(808) 988-3215	817,937	316,820	501,117	3,150	CI
CROWN LIFE INS CO	CANADA	80675	(306) 546-8000	298,099,593	265,846,820	32,252,773	422,899	DI LI
CRUM & FORSTER INDEMNITY CO	DE	31348	(973) 490-6600	36,026,832	21,305,300	14,721,532	116,798	CW MT PI SU VE
CRUM & FORSTER SPECIALTY INS CO	AZ	44520	(973) 490-6929	46,409,705	6,539,396	39,870,309	0	CW DI MT PI SU VE
CRUSADER INS CO	CA	14010	(818) 591-9800	131,256,243	68,735,285	62,520,958	0	CI DI MT PI SU VE
CSE SAFEGUARD INS CO	CA	18953	(925) 817-6300	88,276,289	48,603,352	39,672,937	2,262,396	CI MT PI SU VE
CSI LIFE INS CO	NE	82880	(402) 397-1111	17,533,733	4,641,938	12,891,795	9,774	DI LI
CUMIS INS SOCIETY, INC.	IA	10847	(608) 238-5851	1,529,389,382	1,059,023,055	470,366,326	4,770,216	CI DI MT PI SU VE
CUNA MUTUAL INS SOCIETY	IA	62626	(608) 238-5851	13,330,405,751	11,975,589,106	1,354,816,645	25,279,755	DI LI VA VL
CYPRESS INS CO	FY Ending 06/30/2010 AZ		(602) 512-2110	Fi	nancial Informatio	on Not Available		CP
DAILY UNDERWRITERS OF AMERICA	PA	35483	(717) 243-5757	36,931,203	14,611,835	22,319,368	859,383	CI DI MT VE
DAIRYLAND INS CO	WI	21164	(715) 346-6000	1,125,562,567	659,148,959	466,413,608	5,961,683	CI SU VE
DAKOTA HOMESTEAD TITLE INS CO	SD	50020	(605) 336-0388	3,247,397	2,579,266	668,131	0	TI
DAKOTA TRUCK UNDERWRITERS	SD	34924	(605) 361-4142	86,450,750	57,299,732	29,151,018	0	CW SU VE
DALLAS AUTOMOTIVE LIFE INS, INC.	AZ	98965	(602) 439-4322	633,699	74,035	559,664	0	LR
DALLAS MECHANICAL INS CO	AZ	34045	(602) 439-4322	1,219,756	247,967	971,789	0	MR
DALLAS NATIONAL INS CO	TX	32271	(800) 533-0457	323,507,466	235,619,257	87,888,209	942,039	CW
DARWIN NATIONAL ASSURANCE CO	DE	16624	(860) 284-1300	683,425,870	378,029,091	305,396,779	3,894,879	CI MT PI SU VE
DB SELECTIVE INS GROUP, INC.	FY Ending 06/30/2010 AZ		(808) 521-0730	Fi	nancial Informatio	on Not Available		СР
DEALERS ASSURANCE CO	ОН	16705	(800) 282-8913	64,044,670	24,458,579	39,586,091	231,083	CI
DEERBROOK INS CO	IL	37907	(847) 402-5000	23,533,496	144,092	23,389,403	84,284	VE
DEERFIELD INS CO	IL	37184	(847) 572-6000	69,932,005	20,917,930	49,014,075	1,467,190	CI MT PI SU
DEGREE OF HONOR PROTECTIVE ASSOCIATION	MN	57088	(651) 228-7600	194,864,844	188,964,486	5,900,358	100,089	DI LI
DELAWARE AMERICAN LIFE INS CO	DE	62634	(302) 594-2000	86,090,789	56,673,576	29,417,213	33,599	DI LI
DELOS INS CO	DE	35408	Name changed	l 12/30/10, now kn	own as IMPERIUN	A INS CO		
DELTA DENTAL INS CO	DE	81396	(717) 766-8500	111,636,051	59,917,657	51,718,394	0	DI
DELTA DENTAL OF ARIZONA *	AZ	53597	(602) 588-3976	59,877,031	7,537,489	52,339,542	81,870,952	DS OS
DENNIS LIFE INS CO	AZ		(602) 230-1051	Fin	ancial Information	n Not Available	t	UR
DENTEGRA INS CO	DE	73474	(717) 766-8500	29,714,336	13,246,739	16,467,597	4,002,931	DI LI
DENTISTS BENEFITS INS CO	OR	18813	(503) 227-5071	16,508,590	5,010,285	11,498,305	428,267	CI PI
DENTISTS INS CO, THE	CA	40975	(916) 443-4501	243,524,672	96,488,016	147,036,656	350,498	CI MT PI SU
DEPOSITORS INS CO	IA	42587	(614) 249-1545	69,322,598	34,602,794	34,719,804	8,052,167	MT PI VE
DESERT PARTNERS CAPTIVE INS CO	AZ		(602) 200-6900	Fi	nancial Informatio	on Not Available		CP
DEVELOPERS SURETY AND INDEMNITY CO	IA	12718	(949) 263-3300	130,666,333	48,201,711	82,464,622	1,209,693	CI MT PI SU VE

Company Names: Authorized Lines:

 CO = COMPANY
 CORP = CORPORATION
 INS = INSURANCE
 RRG = RISK RETENTION GROUP

 CE = CERTIFICATE OF EXEMPTION (WITH LINES OF AUTHORITY)
 CI = CASUALTY
 CP = CAPTIVE INSURER
 CW = CASUALTY WITH WORKERS' COMPENSATION
 DI = DISABILITY
 DS = DENTAL SERVICE

 HC = HEALTH CARE SERVICES ORGANIZATION
 HS = HOSPITAL SERVICE
 LC = LIFE CARE PROVIDER
 LP = LIFE CARE PROVIDER PROVISIONAL PERMIT

 LI = LIFE
 LR = LIFE AND DISABILITY REINSURANCE
 MG = MORTGAGE GUARANTY
 MR = MECHANICAL REIMBURSEMENT REINSURANCE
 MS = MEDICAL SERVICE

 MT = MARINE AND TRANSPORTATION OS = OPTOMETRIC SERVICE
 PD = PREPAID DENTAL PLAN
 PI = PROPERTY
 PL = PREPAID LEGAL

 RG = DOMESTIC RISK RETENTION GROUP
 SU = SURETY
 TI = TITLE
 UR = UNAFFILIATED CREDIT LIFE AND DISABILITY REINSURANCE
 VA = VARIABLE ANNUITY

 VE = VEHICLE
 VL = VARIABLE LIFE
 UR = UNAFFILIATED CREDIT LIFE AND DISABILITY REINSURANCE
 VA = VARIABLE ANNUITY

Financial information is as of 12/31/2010 unless alternative fiscal year end is indicated. † Fiscal year financial information due August 1 or November 1, 2011 pursuant to A.R.S. § 20-1083. ‡ Financial information was not required during this period or is not available due to regulatory action or notification of merger or withdrawal.

DECLEGNENTING SCOLUP. INC FP Fearley 100000 Relational 100000 STRACE 1000000 STRACE 1000000 STRACE 1000000000000000000000000000000000000	INSURERS AU				ASSETS	31, 2010 - (c LIABILITIES	Ontinued) CAPITAL &		
DMARDIN STATE MS CO IN 4044 (M) 644-800 TAX 157/ML 44,306.207 11,364,407 14,364,207 11,364,407 14,344,208 0 DIRL DIRECT CLERIAL LUE INS CO GA 7799 (M) 394-400 3,271,331 41,364,271 14,344,208 0 DIRL DIRECT MICHAN LINS CO GA 7799 (M) 394-400 3,271,331 41,364,271 15,342,304 42,166,20 CP COM CM CM CM 15,357,451 15,352,408 21,022,35 CM 15,357,457 15,357,458 15,352,408 CM CM CM CM CM CM 15,352,472,472 17,357,488 12,323,498 2,354,253 12,323,498 2,354,253 11,351,352 12,224,398 13,352,272,223,288 13,353,272 12,353,388 12,324,398 13,352,272,223,288 13,353,272 10,310 12,354,398 13,352,272,223,288 10,310 12,354,398 13,353,378 0 I1,11,11,11,11,11,11,11,1		DOMICILL	NAIC #	TELEFIIONE	ASSETS	LIADILITILS			AOTTIORIZED EINES
Direct Constructure INS CO SC 97.06 97.13 97.09 11.969.971 14.868.28 0 DIRU DIRECT LIFE INS CO GA 79.96 47.33 3.74.343 3.74.347 G OLI DIRECT LIFE INS CO FA 48.3 48.33 3.97.343 5.16.20.34 7.01.07 G OLI DIRECT SINEAL LIFE INS CO FY Endry GO2000 AZ 4.0 49.33 3.97.343 6.16.20.24 6.46.22.4 6.46.22.4 6.46.22.4 6.46.22.3 6.46.22.4 6.46.22.4 6.46.22.4 6.46.22.4 6.46.22.4 6.46.22.4 7.97.49.8 7.97.23.8 6.46.2 6.46.2 7.97.2 2.74.49.8 7.97.23.8 6.0 6.01.11 7.00.11<	DEVELOPMENT INS GROUP, INC. FY	Ending 03/31/2010 AZ		(808) 521-0730	Fi	nancial Informatio	on Not Available		CP
DIRECT LIFE INS CO GA 711% (31) 399-470 3.421.833 47.005 3.547.87 0 DIRL DIRECT LIFE INS CO AP 277.4 (413) 399-470 22.155.86 5.57.2.04 7.01.377 0 GU VIE DIRECT LIFE INS CO FF Frendo WXMM A 60.9 477.301 FF ancord Information Met Available CP DIRECT LIFE INS CO FF Frendo WXMM A 60.9 375.402 Franced Information Met Available CP DOCTORS & SURGEONS NATIONAL RRG, INC. KY 1311 1701 322.376 4.027.722 2.764.09 2.023.923 140.331 2.021.923 0 CP IM DOCTORS LIFE INS CO KY 1311 1701 322.476 10.724.109 2.021.921 12.023.921 4.02.319 0 DRU IM DOCTORS LIFE INS CO A 4.77 69.03 5041 11.024.521 1.421.528 4.93.247 12.013.92 4.02 4.02.319 4.02.319 4.02.319 4.02.319 4.02.319 4.02.319 4.02.319 4.02.319 4.02.319 <t< td=""><td>DIAMOND STATE INS CO</td><td>IN</td><td>42048</td><td>(610) 664-1500</td><td>176,157,996</td><td>64,189,527</td><td>111,968,469</td><td>946,266</td><td>CW DI MT PI SU VE</td></t<>	DIAMOND STATE INS CO	IN	42048	(610) 664-1500	176,157,996	64,189,527	111,968,469	946,266	CW DI MT PI SU VE
DIRECT NATIONAL INS CO AR 2336 8/13 399-470 221.65.65 15.072.04 7.013.27 0 CIVE DIRECS INTONAL INS CO F/F Arding 6020101 A 46.0 49.03307911 194.915.595 13.4733.34 42.169.286 48.95.23 CMDINTERISTE DIRECS IFED INS CO F/F Arding 6020101 A 46.03 37.032 Financial Information Not Available CP CP DIRECS IFED INS CO F/F Arding 602010 A 46.03 37.032 44.827.72 2.744.89 2.82.923 40.03 GC DICCIORS CO. AN INTERNSIERANCE EXCLAINAGE, FILE CA 44.44 (70) 22.401 1.82.218.924 1.84.235 49.23.93 40.014 GD GC GD GC GD GC GD GC GD GC GD	DIRECT GENERAL LIFE INS CO	SC	97705	(615) 399-4700	26,793,399	11,956,971	14,836,428	0	DI LI
DISCOVER INVERSIMENT & CASUALTY INS CO II Model Mod	DIRECT LIFE INS CO	GA	71919	(615) 399-4700	3,621,833	47,086	3,574,747	0	DI LI
DUPRESIFIED INS.CO IV Endinged/32007 A A A A A A A A A B	DIRECT NATIONAL INS CO	AR	23736	(615) 399-4700	22,105,856	15,092,069	7,013,787	0	CI VE
ADDIG MIS CO. AZ ··· (602) 337-6302 Financial Information Not Available OP DOCTOR'S & SURGEONS NATIONAL RRG, INC. KY 13016 (770) 822-2046 4.827722 2.794-609 2.032-293 140.811 OD DOCTOR'S & SURGEONS NATIONAL RRG, INC. KY 13016 (770) 822-2046 2.864-018937 1.322-81.986 1.241-28.692 3.555.850 CICI MT DOCTOR'S LIFE INS CO. THE CA 444 (77) 726-0100 2.864-018937 1.323-231.986 1.241-28.692 3.555.850 CICI MT DOCTOR'S LIFE INS CO. HZ ···· (847) 512-6844 Financial Information Not Available † CIMP C	DISCOVER PROPERTY & CASUALTY INS CO	IL	36463	(651) 310-7911	196,915,595	134,755,368	62,160,226	6,965,233	CW DI MT PI SU VE
DOCTOR'S SURGEONS NATIONAL RG, INC. KY 1318 (77) 822-296 4.827,732 2,794,399 2,002,723 140,831 CI DOCTOR'S SURGEONS NATIONAL RG, INC. KY 1334 9496 (77) 822-8108 2,264,018,937 1322,218,198 1,214,236,922 3,566,669 CI LIMIT DOCTOR'S SURGEONS NATIONAL RG, INC. KY 4349 (77) 222-010 2,264,018,937 1,022,214,94 1,012,214,94 0,200,552 44,775 CIMIT PIXE DUO IFF INS CO AZ 4008 (847) 9484988 194,923 2,4728 17,0195 0 IRI DUO IFF INS CO AZ 4008 (847) 9484988 194,923 2,4728 17,0195 0 IRI EAGLE INS CO AZ 4.02 13183 (864) 526,995 51,756,491 42,07318 7,249,473 0 OILI EAGLE INS CO AZ 12809 4,7237,416 42,07318 7,249,473 0 OILI CIM FIP VE EAGLE INS CO AZ 12804 (813)484,115 54,6553 51,756,491 <td>DIVERSIFIED INS CO FY</td> <td>Ending 06/30/2010 AZ</td> <td></td> <td>(602) 427-3251</td> <td>Fi</td> <td>nancial Informatio</td> <td>on Not Available</td> <td></td> <td>CP</td>	DIVERSIFIED INS CO FY	Ending 06/30/2010 AZ		(602) 427-3251	Fi	nancial Informatio	on Not Available		CP
Concentration Concentr	DMG INS CO, INC.	AZ		(602) 337-6302	Fi	nancial Informatio	on Not Available		CP
DOCTORS LIFE INS CO, THE CA 624, 470, 707, 226, 010 23, 667, 838 11, 634, 552 12, 023, 286 0 DLI DORINCO REINSURANCE CO M 3349 989, 636, 6047 1, 622, 502, 496 1, 1012, 841, 944 609, 660, 552 48, 775 CIMT PIVE DUD LIFE INS CO AZ	DOCTOR'S & SURGEONS NATIONAL RRG, INC.	KY	13018	(770) 822-2696	4,827,732	2,794,809	2,032,923	140,831	CI
Control Mi 3449 (98) 636 049 1.522 502.496 1.012.841,944 699.665.52 48,775 CLMTP IVE DUI UFE INS CO AZ ···· (847) 512 6844 Financial Information Not Available † UR DUPAGE LIFE INS CO AZ ···· (931) 444 411 Financial Information Not Available † UR EAGLE INS CO AZ ···· (931) 444 411 Financial Information Not Available † UR EAGLE INS CO AZ ···· (931) 444 411 Financial Information Not Available † UR EAGLE INS CO AZ ···· (931) 44115 94.69533 54.17.286 42.38.267 2.402.67 CMTP IVE EAGLE MESTINS CO CA 1/202 (931) 461115 94.69533 54.17.286 47.471.215 0 C////////////////////////////////////	DOCTORS' CO, AN INTERINSURANCE EXCHANGE, THE	CA	34495	(707) 226-0100	2,564,018,937	1,322,781,986	1,241,236,952	3,556,850	CI DI MT
DUD LIFE INS CO AZ ··· [847] 572-6864 Financial Information Not Available † IR DUPAGE LIFE INS CO AZ ··· [971] 948-988 194.973 24.728 170.195 0 IR EAGLE INS CO AZ ··· [971] 948-9481 Financial Information Not Available † UR EAGLE UNE SCO AZ ··· [971] 948-9481 Financial Information Not Available † UR EAGLE UNE SCO CA 1299 (831) 949-1155 96.695.53 54.175.286 42.286.29 2.692.69 CIMT PIVE EASTERN ALLIANCE INS CO AZ ··· (802) 249-5866 Financial Information Not Available † UR EASTERN ALLIANCE INS CO PA 10274 (717) 251-4633 146.679,193 92.9778 47.471.215 Q QW EASTERN ALLIANCE INS CO IL 11702 (213) 454-616 6.699.398 2.474.356 4.135.042 CM IM FI SU VE EASTERN ALLIANCE INS CO IL 11702 (213) 454-616 6.699.398 2.474.356 4.135.042 CM IM FI SU VE	DOCTORS' LIFE INS CO, THE	CA	92444	(707) 226-0100	23,657,838	11,634,552	12,023,286	0	DI LI
DUPAGE LIFE INS CO AZ 640 949 94989 194 923 24.728 170.195 0 RR EAGLE INS CO AZ (93) 444 411 Financial Information Not Available † UR EAGLE LIFE INS CO IA 1318 (84) 526 4099 51,756,641 44,207.318 7.549.373 0 OLI LI EAGLE LIFE INS CO CA 1280 (83) 464-1155 94,459.553 54,175.268 42,284.267 2.692.467 C/M TP VE EAST ARKANSAS GEM LIFE INS CO CA 1280 (82) 254.866 Financial Information Not Available † C/M TP VE EASTERN ALLIANCE INS CO PA 1074 (71) 257-163 146.679,193 99.207.978 41,471.215 0 C/M TP VE EASTERN ALLIANCE INS CO PA 1264 (03) 627.4263 96.073.399 64.127.319 26.540.680 37.443 C/M TP VE EASTERN ALLIANCE INS CO IL 1202 (2448440 64.418.61 222.116 6.188.44 13.042 67.147 0 C/M TP VE ECOL	DORINCO REINSURANCE CO	MI	33499	(989) 636-0047	1,622,502,496	1,012,841,944	609,660,552	48,775	CI MT PI VE
CALLELINS CO AZ ··· (93) 484.8411 Financial Information Not Available † UR EAGLE INS CO IA 1318 (86) 526.9995 51,756.691 44.207.318 7.549.373 0 DLI LI EAGLE INS CO CA 1290 (83) 641-1155 96.459.553 54.175.286 42.281.267 2.692.687 CI MT PI VE EAST ARKANSAS GEM LIFE INS CO AZ ··· (640) 254.5866 Financial Information Not Available † UR EAST ARKANSAS GEM LIFE INS CO PA 1074 (717) 291-1633 146.579 19 9.207.978 41.471.215 0 C/W EASTERN ATLANTIC INS CO PA 14702 (80) 673.2465 9.673.399 64.127.319 26.566.88 37.443 CW DI MT PI VE ECOLEUND NOPERTY & CASUALTY INS CO IL 11702 (312.644.614) 6.418.841 137.017 28.352.452 0 CL MT PI VE ECONOMY PREFERED INS CO IL 10702 (40) 827.2543 43.252.306 7.317.07.77 28.352.455 0 CL MT PI VE ECONOMY PREFERRED INS CO <td>DUO LIFE INS CO</td> <td>AZ</td> <td></td> <td>(847) 572-6864</td> <td>Fin</td> <td>ancial Informatio</td> <td>n Not Available †</td> <td>t</td> <td>UR</td>	DUO LIFE INS CO	AZ		(847) 572-6864	Fin	ancial Informatio	n Not Available †	t	UR
Construction In 13183 Refs Start	DUPAGE LIFE INS CO	AZ	60043	(847) 948-8988	194,923	24,728	170,195	0	LR
EAGLE WEST INS CO CA 12890 (831) 449-1155 96.459.553 54.175.286 42.284.267 2.692.687 CIMT PT VE EAGLE WEST INS CO AZ (602) 254.6866 Financial Information Net Available † UR EASTERN ALLIANCE INS CO PA 1274 (717) 239-1653 146.679.193 99.207.978 47.471.215 0 C/W EASTERN ALLIANCE INS CO PA 2864 (717) 521-16480 52.402.521 19.163.616 33.238.905 0 CIMT P1 SU VE EASTERN ATLANTIC INS CO PA 14702 (800) 673.2465 90.673.399 64.127.319 26.546.080 37.443 CW DI MT P1 SU VE ECOLE INS CO AZ 1301 (602) 484.400 6.418.861 232.116 6.168.745 143.668 GWW ECONOMY PREFERED INS CO IL 2896 (01) 827.263 94.367.41 402.149 9.241.525 0 CIMT P1 SU VE ECONOMY PREFERED INS CO IL 8067 (01) 827.263 94.367.41 402.149 9.241.525 0 CIMT P1 SU VE <td>EAGLE INS CO</td> <td>AZ</td> <td></td> <td>(931) 484-8411</td> <td>Fin</td> <td>ancial Informatio</td> <td>n Not Available †</td> <td>t</td> <td>UR</td>	EAGLE INS CO	AZ		(931) 484-8411	Fin	ancial Informatio	n Not Available †	t	UR
EAST ARKANSAS GEM LIFE INS CO AZ AZ G(2) S245866 Financial Information Net Available + R EAST ARKANSAS GEM LIFE INS CO PA 172 (717) 239-1633 146.679,173 99.297,978 47.471,215 0 C/W EASTERN ATLANTIC INS CO PA 164 91.073,2465 90.673,399 64.127,319 25.64.609 37.443 C/W DIM TP USU VE EASTGUARD INS CO PA 170 2132 64.64.61 6.609,398 2.474.356 4.135,042 672.648 C/W DIM TP USU VE ECHELON PROPERTY & CASUALTY NOS CO IA 170 2132 64.64.61 6.609,398 2.474.356 4.135,042 672.648 C/W IM TP VE ECOLINS CO IA 140 602 641.940 6.418.861 2.32,115 6.186.743 143.633 C/W IM TP VE ECONOMY PREFERED INS CO IA 4001 827.253.62 7.17,17 350.352.451 0 C/M IT P VE EDUCATORS HEALTH PLANS HEALTH, INC. UT 1515 6101.92.27476 353.354 1.268.747 2.	EAGLE LIFE INS CO	IA	13183	(866) 526-0995	51,756,691	44,207,318	7,549,373	0	DI LI
EASTERN ALLIANCE INS CO PA 10724 (717) 239-1653 146.679-193 99.207.978 47.471.215 0 CW EASTERN ALLIANCE INS CO PA 26649 (717) 561-4460 52.402.521 19.163.616 33.238.905 0 CIMT PISU VE EASTERN ALLIANCE INS CO PA 14702 (200 673-2465 90.673.399 64.127.319 26.546.000 37.443 CW DI MT PI SU VE ECHELON PROPERTY & CASUALTY INS CO IL 11702 (312) 644-6161 6.609.998 2.474.355 4.135.042 672.687 CIMT PI SU VE ECOLE INS CO AZ 13601 (001) 827.2563 4.235.523.062 73.170.171 350.323.45 0 CIMT PI SU VE ECONOMY PREHER ASSURANCE CO IL 40649 (001) 827.2563 9.43.074 402.149 9.241.525 0 CIMT PI SU VE EDUCATORS HEALTH PLANS HEALTH, INC. IL 6049 (01) 827.2563 9.43.074 3.02.445 3.63.23.45 1.64.274 2.64.907 28.368 HC EDUCATORS HEALTH PLANS HEALTH, INC. IL 62790	EAGLE WEST INS CO	CA	12890	(831) 649-1155	96,459,553	54,175,286	42,284,267	2,692,687	CI MT PI VE
EASTERN ATLANTIC INS CO PA 2864* (717) 561-4480 52,402,521 19,163,616 33,238,905 O CI MT PI SU VE EASTERN ATLANTIC INS CO PA 14702 (800) 673-2465 90,673,399 64,127,319 26,546,080 37,443 CW DI MT PI SU VE ECHELON PROPERTY & CASUALTY INS CO IL 11702 (312) 654-6161 6.69,398 2,474,356 4,135,042 672,687 CI MT PI SU VE ECOLE INS CO AZ 13601 (602) 484-4040 6,418,661 232,116 6,166,745 143,636 CW DI MT PI SU VE ECONOMY FIRE & CASUALTY CO IL 2926 (010) 827-2663 94,3523,062 73,170,717 350,352,345 0 CI MT PI SU VE ECONOMY PREFERRED INS CO IL 38067 (01) 827-2663 94,36,474 402,149 9,241,525 0 CI MT PI SU VE EDUCATORS HEALTH PLANS HEALTH, INC. UT 1251 (030) 262-476 3,533,654 1,268,747 2,264,907 283,68 HC EDUCATORS HEALTH PLANS LIFE, ACCIDENT & HEALTH, INC. UT 1251 (030) 26	EAST ARKANSAS GEM LIFE INS CO	AZ		(602) 254-5866	Fin	ancial Informatio	n Not Available †	t	UR
EASTGUARD INS CO PA 14702 (800) 673-2465 90.673.399 64.127.319 26.546.080 37.443 CW DIM TP ISU VE ECHELON PROPERTY & CASUALTY INS CO IL 11702 (312) 654-6161 6.609.398 2.474.356 4.135.042 672.687 CI IM TP VE ECOLE INS CO AZ 13001 (602) 648-4040 6.418.861 232.116 6.186.745 143.636 CW DI MT PI SU VE ECONOMY FIRE & CASUALTY CO IL 2292 (010) 827-2563 423.523.062 73.170.717 350.352.345 0 CI MT PI VE ECONOMY PREFERRED INS CO IL 30067 (010) 827-2563 9.643.674 402.149 9.241.525 0 CI MT PI VE ECONOMY PREFERRED INS CO IL 4004 (010) 827-2563 9.1360.193 52.396.704 38.963.489 1.618.21 CI MT PI VE ECONOMY PREFERRED INS CO IL 4004 401927-2563 9.1360.193 52.396.704 38.963.489 1.618.21 CI MT PI VE EDUCATORS HEALTH PLANS HEALTH, INC. UT 1251 601) 262.7476 7.35	EASTERN ALLIANCE INS CO	PA	10724	(717) 239-1653	146,679,193	99,207,978	47,471,215	0	CW
ECHELON PROPERTY & CASUALTY INS CO IL 11702 (312) 654-6161 6.609.398 2.474,356 4,135,042 672,687 CI MT PI VE ECOLE INS CO AZ 13601 (602) 448-4040 6.418,861 232,116 6,186,745 143,636 CCW ECONOMY FIRE & CASUALTY CO IL 22926 (011) 827-2563 9.643,674 400,119 9,241,525 0 CI MT PI VE ECONOMY PREMER ASSURANCE CO IL 38067 (011) 827-2563 9.643,674 400,119 9,241,525 0 CI MT PI VE ECONOMY PREMER ASSURANCE CO IL 40649 (011) 827-2563 9.1360,193 52,396,704 38,963,489 1.618,212 CI MT PI VE EDUCATORS HEALTH PLANS HEALTH, INC. UT 1251 (001) 262-7476 3.533,654 1.268,747 2.264,907 2.83,68 HC EDUCATORS HEALTH PLANS LIFE, ACCIDENT & HEALTH, INC. UT 1251 (001) 262-7476 7.965,957 5.212,184 2,753,773 1.632,308 DI L ELOLATORS LIFE INS CO F AMERICA IL 6279 (217) 799-2500	EASTERN ATLANTIC INS CO	PA	28649	(717) 561-4480	52,402,521	19,163,616	33,238,905	0	CI MT PI SU VE
ECOLE INS CO AZ 13601 602) 648-4040 6.418.861 232,110 6.186,745 143.636 CW ECONOMY FIRE & CASUALTY CO I 2292 401) 827-2563 423,523.062 73,170,717 350,352,345 0 CIMT PI VE ECONOMY PREFERED INS CO II 30807 401) 827-2563 9,643,674 402,149 9,241,525 0 CIMT PI VE ECONOMY PREMIER ASSURANCE CO II 40649 401) 827-2563 91,360,193 52,396,704 38,963,489 1,618,212 CIMT PI VE EDUCATORS HEALTH PLANS HEALTH, INC. UT 1251 (801) 262-7476 3,533,654 1,266,747 2,264,907 28,368 0 DI EDUCATORS HEALTH PLANS HEALTH, INC. UT 1251 (801) 262-7476 7,965,957 5,212,184 2,753,773 1,632,308 0 DI ELOCATORS HEALTH PLANS LIFE, ACCIDENT & HEALTH, INC. UT 1251 (801) 939-5550 3,391,39,863 15,369,545 3,23,770,317 0 DI LI ELOTRIC INS CO AME 7972 (703) 907-5550	EASTGUARD INS CO	PA	14702	(800) 673-2465	90,673,399	64,127,319	26,546,080	37,443	CW DI MT PI SU VE
ECONOMY FIRE & CASUALTY CO IL 22926 (401) 827-2563 423,523,062 73,170,717 350,352,345 0 CIMT PLVE ECONOMY PREFERRED INS CO IL 38067 (401) 827-2563 9,643,674 402,149 9,241,525 0 CIMT PLVE ECONOMY PREMER ASSURANCE CO IL 40649 (401) 827-2563 91,360,193 52,396,704 38,963,489 1.618,212 CIMT PLVE EDUCATORS HEALTH PLANS HEALTH, INC. UT 12514 (801) 262-7476 3,533,654 1.268,747 2,264,907 28,368 HC EDUCATORS HEALTH PLANS LIFE, ACCIDENT & HEALTH, INC. UT 12515 (801) 262-7476 7,965,957 5,212,184 2,753,773 1.632,308 ODI EDUCATORS HEALTH PLANS LIFE, ACCIDENT & HEALTH, INC. UT 12515 (801) 262-7476 7,965,957 5,212,184 2,753,773 1.632,308 ODI ELDUCATORS LIFE INS CO OF AMERICA IL 6279 (314) 418-864 15,996,156 1,501,852 14,494,304 0 RE ELECTRIC COOPERATIVE LIFE INS CO AZ 79782 <td< td=""><td>ECHELON PROPERTY & CASUALTY INS CO</td><td>IL</td><td>11702</td><td>(312) 654-6161</td><td>6,609,398</td><td>2,474,356</td><td>4,135,042</td><td>672,687</td><td>CI MT PI VE</td></td<>	ECHELON PROPERTY & CASUALTY INS CO	IL	11702	(312) 654-6161	6,609,398	2,474,356	4,135,042	672,687	CI MT PI VE
ECONOMY PREFERRED INS CO IL 38067 (401) 827-2563 9,643,674 402,149 9,241,525 0 C IMT PI VE ECONOMY PREMER ASSURANCE CO IL 40649 (401) 827-2563 91,360,193 52,396,704 38,963,489 1.618,212 C IMT PI SU VE EDUCATORS HEALTH PLANS HEALTH, INC. UT 1251 (801) 262-7476 3.533,654 1.268,747 2.264,907 28,368 HC EDUCATORS HEALTH PLANS LIFE, ACCIDENT & HEALTH, INC. UT 12515 (801) 262-7476 7.965,957 5.212,184 2.753,773 1.632,308 OI EDUCATORS HEALTH PLANS LIFE, ACCIDENT & HEALTH, INC. UT 1251 (801) 262-7476 7.965,957 5.212,184 2.753,773 1.632,308 OI EDUCATORS HEALTH PLANS LIFE, ACCIDENT & HEALTH, INC. UT 1251 (801) 92-5500 339,139,863 15,369,545 323,770,317 0 OI II ELAN LIFE INS CO AZ 78905 (314) 418-8664 15,996,156 1,508,52 14,494,304 0 CW IMT PI SU VE ELECTRIC COOPERATIVE LIFE INS CO AZ 79	ECOLE INS CO	AZ	13601	(602) 648-4040	6,418,861	232,116	6,186,745	143,636	CW
ECONOMY PREMIER ASSURANCE CO IL 40649 (401) 827-2563 91,360,193 52,396,704 38,963,489 1,618,212 CI MT PI SU VE EDUCATORS HEALTH PLANS HEALTH, INC. UT 1251 (801) 262-7476 3,533,654 1,268,747 2,264,907 28,368 HC EDUCATORS HEALTH PLANS LIFE, ACCIDENT & HEALTH, INC. UT 1251 (801) 262-7476 7,965,957 5,212,184 2,753,773 1,632,308 DI EDUCATORS LIFE INS CO OF AMERICA IL 6279 (217) 789-2500 339,139,863 15,501,852 14,494,304 0 O DI ELAN LIFE INS CO AZ 78905 (314) 418-8664 15,996,156 1,501,852 14,494,304 0 LR ELECTRIC COOPERATIVE LIFE INS CO AZ 7892 (703) 97.5500 1,494,526 467.149 1,478.687 0 CW DI MT PI SU VE ELECTRIC INS CO MA 21261 (978) 524-5556 1,406,629,655 958,863,085 447,766,570 10,668,440 CW DI MT PI SU VE ELITE TRANSPORTATION RRG, INC. AZ 1025 <t< td=""><td>ECONOMY FIRE & CASUALTY CO</td><td>IL</td><td>22926</td><td>(401) 827-2563</td><td>423,523,062</td><td>73,170,717</td><td>350,352,345</td><td>0</td><td>CI MT PI VE</td></t<>	ECONOMY FIRE & CASUALTY CO	IL	22926	(401) 827-2563	423,523,062	73,170,717	350,352,345	0	CI MT PI VE
EDUCATORS HEALTH PLANS HEALTH, INC. UT 12514 (801) 262-7476 3,533,654 1,268,747 2,264,907 28,368 HC EDUCATORS HEALTH PLANS LIFE, ACCIDENT & HEALTH, INC. UT 12515 (801) 262-7476 7,965,957 5,212,184 2,753,773 1,632,308 DI EDUCATORS HEALTH PLANS LIFE, ACCIDENT & HEALTH, INC. UT 12515 (801) 262-7476 7,965,957 5,212,184 2,753,773 1,632,308 DI EDUCATORS LIFE INS CO OF AMERICA IL 62790 (217) 789-2500 339,139,863 15,369,545 323,770,317 O OILI ELAN LIFE INS CO AZ 7890 (314) 418.8664 15,996,156 1,501,852 14,494,304 O LR ELECTRIC COOPERATIVE LIFE INS CO AZ 78782 (703) 907-5500 1,945,236 467,149 1,478.087 O LR ELECTRIC INS CO MA 21261 (798) 524-5556 1,406,629,655 958,863,085 447,766,570 10,668,440 CW DI MT PI SU VE ELITE TRANSPORTATION RRG, INC. AZ ···· (303) 388-5688 Financial Information Not Available CW OP EMC NATIONAL LIFE C	ECONOMY PREFERRED INS CO	IL	38067	(401) 827-2563	9,643,674	402,149	9,241,525	0	CI MT PI VE
EDUCATORS HEALTH PLANS LIFE, ACCIDENT & HEALTH, INC. UT 12515 (801) 262-7476 7,965,957 5,212,184 2,753,773 1,632,308 DI EDUCATORS LIFE INS CO OF AMERICA IL 62790 (217) 789-2500 339,139,863 15,369,545 323,770,317 O OILI ELAN LIFE INS CO FM AZ 78905 (14) 418-8664 15,996,156 1,501,852 14,494,304 O LR ELECTRIC COOPERATIVE LIFE INS CO AZ 7872 (703) 907-5500 1,945,236 467,149 1,478,087 O CW DI MT PI SU VE ELECTRIC INS CO MA 2121 (978) 524-5556 1,406,629,655 958,863,085 447,766,570 10,668,840 CW DI MT PI SU VE ELITE TRANSPORTATION RRG, INC. AZ 1012 (803) 388-5688 Financial Information Not Available CP EMBASSY INS CORP AZ (303) 388-5688 Financial Information Not Available CP EMC NATIONAL LIFE CO IA 6219 6151,645-4000 1,024,754,005 948,878,609 75,875,396 876,688 OILI EMC ROPERTY & CASUALTY CO IA 2180 6151,	ECONOMY PREMIER ASSURANCE CO	IL	40649	(401) 827-2563	91,360,193	52,396,704	38,963,489	1,618,212	CI MT PI SU VE
EDUCATORS LIFE INS CO OF AMERICA IL 6279 (217) 789-2500 339,139,863 15,369,545 323,770,317 0 DI LI ELAN LIFE INS CO AZ 78905 (314) 418-8664 15,996,156 1,501,852 14,494,304 0 LR ELECTRIC COOPERATIVE LIFE INS CO AZ 7782 (703) 907-550 1,945,236 467,149 1,478,087 0 LR ELECTRIC INS CO MA 21261 (708) 524-5555 1,406,629,655 958,863,085 447,766,570 10,668,840 CW DI MT PI SU VE ELITE TRANSPORTATION RRG, INC. AZ 10125 (480) 563-2315 11,204,378 9,583,984 1,620,394 0 RG EMBASSY INS CORP AZ ···· (303) 388-5688 Financial Information Not Available CP EMC NATIONAL LIFE CO IA 62928 (515) 280-2511 135,935,880 69,536.519 66,399,361 0 CW MT PI SU VE EMCASCO INS CO IA 21407 (515) 280-2511 135,935,880 69,536.519 66,399,361 0 CW MT PI SU VE EMERGENCY MEDICINE PROFESSIONAL ASSURANCE CO. A RRG IA 21407	EDUCATORS HEALTH PLANS HEALTH, INC.	UT	12514	(801) 262-7476	3,533,654	1,268,747	2,264,907	28,368	HC
ELAN LIFE INS CO AZ 78905 (314) 418-8664 15.996,156 1,501,852 14,494,304 0 LR ELECTRIC COOPERATIVE LIFE INS CO AZ 79782 (703) 907-5500 1,945,236 467,149 1,478,087 0 LR ELECTRIC INS CO MA 21261 (978) 524-5556 1,406,629,655 958,863,085 447,766,570 10.668,840 CW DI MT PI SU VE ELITE TRANSPORTATION RRG, INC. AZ 10125 (480) 563-2315 11,204,378 9,583,984 1,620,394 0 RG EMBASSY INS CORP AZ ··· (303) 388-5688 Financial Information Not Available ··· ··· CP EMC NATIONAL LIFE CO IA 62928 (515) 645-4000 1,024,754,005 948,878,609 75,875,396 876,688 OLI LI EMC PROPERTY & CASUALTY CO IA 25186 (515) 280-2511 135,935,880 69,536,519 66,399,361 0 CW MT PI SU VE EMCASCO INS CO IA 21407 (515) 280-2511 361,805,234 262,200,857 99,604,377 596,613 CW MT PI SU VE EMERGENCY MEDICINE PROFESSIONAL ASSURANCE CO. A RR	EDUCATORS HEALTH PLANS LIFE, ACCIDENT & HEALT	TH, INC. UT	12515	(801) 262-7476	7,965,957	5,212,184	2,753,773	1,632,308	DI
ELECTRIC COOPERATIVE LIFE INS CO AZ 79782 (703) 907-5500 1,945,236 467,149 1,478,087 0 LR ELECTRIC INS CO MA 21261 97852 (703) 907-5500 1,945,236 467,149 1,478,087 0 LR ELECTRIC INS CO MA 21261 97852 (703) 907-5500 1,046,629,655 958,863,085 447,766,570 10,668,840 CW DI MT PI SU VE ELITE TRANSPORTATION RRG, INC. AZ 10125 (480) 563-2315 11,204,378 9,583,984 1,620,394 0 RG EMBASSY INS CORP AZ ···· (303) 388-5688 Financial Information Not Available CP EMC NATIONAL LIFE CO IA 62928 (515) 645-4000 1,024,754,005 948,878,609 75,875,396 876,688 DI LI EMC PROPERTY & CASUALTY CO IA 25186 (515) 280-2511 135,935,880 69,536,519 66,399,361 0 CW MT PI SU VE EMCASCO INS CO IA 21407 (515) 280-2511 361,805,234 262,200,857 99,604,377 596,613 CW MT PI SU VE EMERGENCY MEDICINE PROFESSIONAL ASSURANCE CO. A RRG	EDUCATORS LIFE INS CO OF AMERICA	IL	62790	(217) 789-2500	339,139,863	15,369,545	323,770,317	0	DI LI
ELECTRIC INS CO MA 21261 (978) 524-5556 1,406,629,655 958,863,085 447,766,570 10,668,840 CW DI MT PI SU VE ELITE TRANSPORTATION RRG, INC. AZ 10125 (480) 563-2315 11,204,378 9,583,984 1,620,394 0 RG EMBASSY INS CORP AZ (303) 388-5688 Financial Information Not Available CP EMC NATIONAL LIFE CO IA 62928 (515) 645-4000 1,024,754,005 948,878,609 75,875,396 876,688 DI LI EMC PROPERTY & CASUALTY CO IA 25186 (515) 280-2511 135,935,880 69,536,519 66,399,361 0 CW MT PI SU VE EMCASCO INS CO IA 21407 (515) 280-2511 331,805,234 262,200,857 99,604,377 596,613 CW MT PI SU VE EMERGENCY MEDICINE PROFESSIONAL ASSURANCE CO. A RRG NV 12003 (202) 741-5944 13,728,601 8,905,889 4,822,712 0 CI	ELAN LIFE INS CO	AZ	78905	(314) 418-8664	15,996,156	1,501,852	14,494,304	0	LR
ELITE TRANSPORTATION RRG, INC. AZ 10125 (480) 563-2315 11,204,378 9,583,984 1,620,394 0 RG EMBASSY INS CORP AZ ···· (303) 388-5688 Financial Information Not Available CP EMC NATIONAL LIFE CO IA 62928 (515) 645-4000 1,024,754,005 948,878,609 75,875,396 876,688 DI LI EMC PROPERTY & CASUALTY CO IA 25186 (515) 280-2511 135,935,880 69,536,519 66,399,361 0 CW MT PI VE EMCASCO INS CO IA 21407 (515) 280-2511 361,805,234 262,200,857 99,604,377 596,613 CW MT PI SU VE EMERGENCY MEDICINE PROFESSIONAL ASSURANCE CO. A RRG NV 1203 (202) 741-5944 13,728,601 8,905,889 4,822,712 0 CI	ELECTRIC COOPERATIVE LIFE INS CO	AZ	79782	(703) 907-5500	1,945,236	467,149	1,478,087	0	LR
EMBASSY INS CORP AZ ··· (303) 388-5688 Financial Information Not Available CP EMC NATIONAL LIFE CO IA 62928 (515) 645-4000 1,024,754,005 948,878,609 75,875,396 876,688 DI LI EMC PROPERTY & CASUALTY CO IA 25186 (515) 280-2511 135,935,880 69,536,519 66,399,361 0 CW MT PI VE EMCASCO INS CO IA 21407 (515) 280-2511 361,805,234 262,200,857 99,604,377 596,613 CW MT PI SU VE EMERGENCY MEDICINE PROFESSIONAL ASSURANCE CO. A RRG NV 1203 (202) 741-5944 13,728,601 8,905,889 4,822,712 0 CI	ELECTRIC INS CO	MA	21261	(978) 524-5556	1,406,629,655	958,863,085	447,766,570	10,668,840	CW DI MT PI SU VE
EMC NATIONAL LIFE CO IA 62928 (515) 645.4000 1,024,754,005 948,878,609 75,875,396 876,688 DI LI EMC PROPERTY & CASUALTY CO IA 25186 (515) 280-2511 135,935,880 69,536,519 66,399,361 0 CW MT PI VE EMCASCO INS CO IA 21407 (515) 280-2511 361,805,234 262,200,857 99,604,377 596,613 CW MT PI SU VE EMERGENCY MEDICINE PROFESSIONAL ASSURANCE CO. A RRG NV 1203 (202) 741-5944 13,728,601 8,905,889 4,822,712 0 CI	ELITE TRANSPORTATION RRG, INC.	AZ	10125	(480) 563-2315	11,204,378	9,583,984	1,620,394	0	RG
EMC PROPERTY & CASUALTY CO IA 25186 (515) 280-2511 135,935,880 69,536,519 66,399,361 0 CW MT PI VE EMCASCO INS CO IA 21407 (515) 280-2511 361,805,234 262,200,857 99,604,377 596,613 CW MT PI SU VE EMERGENCY MEDICINE PROFESSIONAL ASSURANCE CO. A RRG NV 12003 (202) 741-5944 13,728,601 8,905,889 4,822,712 0 CI	EMBASSY INS CORP	AZ		(303) 388-5688	Fi	nancial Informatio	on Not Available		CP
EMCASCO INS CO IA 21407 (515) 280-2511 361.805,234 262,200,857 99,604,377 596,613 CW MT PI SU VE EMERGENCY MEDICINE PROFESSIONAL ASSURANCE CO. A RRG NV 12003 (202) 741-5944 13,728,601 8,905,889 4,822,712 0 CI	EMC NATIONAL LIFE CO	IA	62928	(515) 645-4000	1,024,754,005	948,878,609	75,875,396	876,688	DI LI
EMERGENCY MEDICINE PROFESSIONAL ASSURANCE CO. A RRG NV 12003 (202) 741-5944 13,728,601 8,905,889 4,822,712 0 CI	EMC PROPERTY & CASUALTY CO	IA	25186	(515) 280-2511	135,935,880	69,536,519	66,399,361	0	CW MT PI VE
	EMCASCO INS CO	IA	21407	(515) 280-2511	361,805,234	262,200,857	99,604,377	596,613	CW MT PI SU VE
EMERGENCY PHYSICIANS INS CO RISK RETENTION G NV 11714 (530) 889-2800 35,619,764 28,781,791 6,837,973 0 CI	EMERGENCY MEDICINE PROFESSIONAL ASSURANCE	CO. A RRG NV	12003	(202) 741-5944	13,728,601	8,905,889	4,822,712	0	CI
	EMERGENCY PHYSICIANS INS CO RISK RETENTION G	NV	11714	(530) 889-2800	35,619,764	28,781,791	6,837,973	0	CI

Company Names: Authorized Lines:

 CO = COMPANY
 CORP = CORPORATION
 INS = INSURANCE
 RRG = RISK RETENTION GROUP

 CE = CERTIFICATE OF EXEMPTION (WITH LINES OF AUTHORITY)
 CI = CASUALTY
 CP = CAPTIVE INSURER
 CW = CASUALTY WITH WORKERS' COMPENSATION
 DI = DISABILITY
 DS = DENTAL SERVICE

 HC = HEALTH CARE SERVICES ORGANIZATION
 HS = HOSPITAL SERVICE
 LC = LIFE CARE PROVIDER
 LP = LIFE CARE PROVIDER PROVISIONAL PERMIT

 LI = LIFE
 LR = LIFE AND DISABILITY REINSURANCE
 MG = MORTGAGE GUARANTY
 MR = MECHANICAL REIMBURSEMENT REINSURANCE
 MS = MEDICAL SERVICE

 MT = MARINE AND TRANSPORTATION OS = OPTOMETRIC SERVICE
 PD = PREPAID DENTAL PLAN
 PI = PROPERTY
 PL = PREPAID LEGAL

 RG = DOMESTIC RISK RETENTION GROUP
 SU = SURETY
 TI = TITLE
 UR = UNAFFILIATED CREDIT LIFE AND DISABILITY REINSURANCE
 VA = VARIABLE ANNUITY

 VE = VEHICLE
 VL = VARIABLE LIFE
 UR = UNAFFILIATED CREDIT LIFE AND DISABILITY REINSURANCE
 VA = VARIABLE ANNUITY

Financial information is as of 12/31/2010 unless alternative fiscal year end is indicated. † Fiscal year financial information due August 1 or November 1, 2011 pursuant to A.R.S. § 20-1083. ‡ Financial information was not required during this period or is not available due to regulatory action or notification of merger or withdrawal.

NAME	AUTHORIZED IN DOMICIL		TELEPHONE	ASSETS	LIABILITIES	CAPITAL & SURPLUS	ARIZONA /	AUTHORIZED LINES
EMPHESYS INS CO	Т	X 88595	(502) 580-1000	4,566,297	318,996	4,247,301	206,942	DI LI
EMPIRE FIRE AND MARINE INS CO	N	E 21326	(847) 605-6000	87,575,798	34,410,943	53,164,854	13,002,322	CI DI MT PI SU VE
EMPLOYEES LIFE CO (MUTUAL)	I	L 84174	(847) 295-6000	384,835,117	359,815,331	25,019,786	66,077,317	DI LI
EMPLOYERS ASSURANCE CO	F	L 25402	(775) 327-2700	419,117,584	326,946,491	92,171,093	1,069,521	CW
EMPLOYERS COMPENSATION INS CO	C	A 11512	(775) 327-2700	1,216,119,450	916,708,596	299,410,854	1,328,372	CW
EMPLOYERS DENTAL SERVICES, INC.	A	Z 53090	(520) 696-4343	4,797,340	1,279,132	3,518,208	12,373,054	PD
EMPLOYERS DIRECT INS CO	C	A 11555	Name changed	d 4/12/10, now kno	own as PACIFIC C	OMPENSATION	I INS CO	
EMPLOYERS' FIRE INS CO, THE	М	A 20648	(781) 332-7000	88,191,301	30,084,858	58,106,443	2,471,333	CW DI MT PI SU VE
EMPLOYERS INS CO OF NEVADA	N	V 10640	(775) 327-2700	1,757,464,161	1,458,211,777	299,252,384	0	CW
EMPLOYERS INS CO OF WAUSAU	V	/I 21458	(617) 357-9500	3,682,403,162	2,371,862,040	1,310,541,122	2,243,513	CW DI MT PI SU VE
EMPLOYERS MUTUAL CASUALTY CO	I	A 21415	(515) 280-2511	2,174,979,541	1,246,012,846	928,966,695	21,391,272	CW MT PI SU VE
EMPLOYERS PREFERRED INS CO	F	L 10346	(775) 327-2700	415,896,329	260,887,164	155,009,166	0	CW
EMPLOYERS REASSURANCE CORP	K	S 68276	(913) 982-3700	10,205,206,072	9,513,188,330	692,017,742	0	DI LI
ENCOMPASS INDEMNITY CO	l	L 15130	(847) 402-5000	24,315,921	558,340	23,757,581	6,310,788	CI MT PI VE
ENCOMPASS INS CO OF AMERICA	l	L 10071	(847) 402-5000	20,608,462	233,305	20,375,158	18,319,970	CI MT PI VE
ENCOMPASS PROPERTY AND CASUALTY CO	l	L 10072	(847) 402-5000	11,137,992	183,788	10,954,204	13,760,315	CI MT PI VE
ENDURANCE AMERICAN INS CO	D	E 10641	(212) 209-6500	748,224,574	637,864,608	110,359,966	1,084,392	CW MT PI SU VE
ENDURANCE REINSURANCE CORP OF AMERICA	D	E 11551	(914) 468-8000	1,649,597,093	1,021,252,933	628,344,160	0	CW DI MT PI SU VE
ENTERPRISE INDEMNITY CAPTIVE INS CO, INC.	A	Z	(602) 337-6302	Fi	nancial Informatio	on Not Available	9	CP
ENTERPRISE LIFE INS CO	Т	X 89087	(972) 751-5544	8,407,001	5,274,726	3,132,275	(15,129)	DI LI
ENTITLE INS CO	0	H 51632	(216) 524-3400	14,177,798	8,145,565	6,032,233	21,057	TI
ENVISION INS CO	0	H 12747	(330) 405-8080	97,007,010	77,678,538	19,328,472	211,606	DI
EPIC LIFE INS CO	V	/I 64149	(608) 223-2100	51,534,641	25,666,318	25,868,323	0	DI LI
EQUITABLE AGENTS REINSURANCE CO	A	Z 87220	(602) 254-5866	22,496,203	14,934,703	7,561,500	0	LR
EQUITABLE LIFE & CASUALTY INS CO	U	T 62952	(801) 579-3400	215,770,779	186,312,777	29,458,002	6,967,453	DI LI
EQUITRUST LIFE INS CO	I	A 62510	(515) 225-5400	7,360,738,230	6,909,246,090	451,492,140	21,039,546	DI LI VA VL
EQUITY INS CO	Т	X 28746	(254) 776-4521	67,498,966	38,858,448	28,640,518	1,007,798	CI MT PI VE
ESCOBA INS CO	FY Ending 11/30/2010 A	Z	(602) 427-3251	Fi	nancial Information	on Not Available	;	CP
ESSENT GUARANTY, INC.	P	A 13634	(610) 386-2392	166,842,567	6,573,901	160,268,666	13,645	MG
ESSENTIA INS CO	M	D 37915	(781) 332-7000	47,720,586	16,159,949	31,560,637	4,279,847	CI MT PI SU VE
ESURANCE INS CO	V	/I 25712	(415) 875-4500	616,425,751	348,116,387	268,309,363	8,071,312	CI PI VE
ESURANCE INS CO OF NEW JERSEY	V	/I 21741	(415) 875-4500	37,440,262	26,797,446	10,642,817	0	CI MT PI SU VE
ESURANCE PROPERTY AND CASUALTY INS CO	C	A 30210	(415) 875-4500	125,983,981	80,870,947	45,113,034	7,832,700	CI VE
EULER HERMES AMERICAN CREDIT INDEMNITY CO	М	D 20516	(410) 753-0753	379,889,251	222,287,671	157,601,580	875,120	CI
EVERENCE ASSOCIATION, INC.	I	N 57991	(574) 533-9511	381,924,709	303,778,388	78,146,321	305,245	DI LI
EVERENCE INS CO	I	N 74209	(574) 533-9511	26,986,451	16,701,568	10,284,883	0	DI LI
EVEREST NATIONAL INS CO	D	E 10120	(908) 604-3000	447,684,562	296,658,724	151,025,838	8,410,657	CW DI MT PI SU VE
EVEREST REINSURANCE CO	D	E 26921	(908) 604-3000	8,178,775,245	5,651,256,498	2,527,518,747	0	CW DI MT PI SU VE
EVERGREEN NATIONAL INDEMNITY CO	0	H 12750	(440) 229-3420	47,510,017	15,030,339	32,479,678	135,166	CI MT PI SU

Company Names: Authorized Lines:

 CO = COMPANY
 CORP = CORPORATION
 INS = INSURANCE
 RRG = RISK RETENTION GROUP

 CE = CERTIFICATE OF EXEMPTION (WITH LINES OF AUTHORITY)
 CI = CASUALTY
 CP = CAPTIVE INSURER
 CW = CASUALTY WITH WORKERS' COMPENSATION
 DI = DISABILITY
 DS = DENTAL SERVICE

 HC = HEALTH CARE SERVICES ORGANIZATION
 HS = HOSPITAL SERVICE
 LC = LIFE CARE PROVIDER
 LP = LIFE CARE PROVIDER PROVISIONAL PERMIT

 LI = LIFE LAND DISABILITY REINSURANCE
 MG = MORTGAGE GUARANTY
 MR = MECHANICAL REIMBURSEMENT REINSURANCE
 MS = MEDICAL SERVICE

 MT = MARINE AND TRANSPORTATION
 OS = OPTOMETRIC SERVICE
 PD = PREPAID DENTAL PLAN
 PI = PROPERTY
 PL = PREPAID LEGAL

 RG = DOMESTIC RISK RETENTION GROUP
 SU = SURETY
 TI = TITLE
 UR = UNAFFILIATED CREDIT LIFE AND DISABILITY REINSURANCE
 VA = VARIABLE ANNUITY

 VE = VEHICLE
 VL = VARIABLE LIFE
 UR = UNAFFILIATED CREDIT LIFE AND DISABILITY REINSURANCE
 VA = VARIABLE ANNUITY

Financial information is as of 12/31/2010 unless alternative fiscal year end is indicated. † Fiscal year financial information due August 1 or November 1, 2011 pursuant to A.R.S. § 20-1083. ‡ Financial information was not required during this period or is not available due to regulatory action or notification of merger or withdrawal.

INSURERS AU			TELEPHONE	ASSETS	LIABILITIES	CAPITAL &	ARIZONA PREMIUMS	AUTHORIZED LINES
EVERGREEN USA RRG, INC.	VT	38466	(802) 862-4400	13,790,840	8,692,575	5,098,265	45,525	CI VE
EVERSPAN FINANCIAL GUARANTEE CORP.	WI	24961	(212) 668-0340	201,490,198	24,482,407	177,007,791	0	SU
EXECUTIVE LIFE INS CO OF NEW YORK	NY	61913	(516) 931-6400	Fir	nancial Informatio	n Not Available ‡	:	REHABILITATION
EXECUTIVE RISK INDEMNITY INC.	DE	35181	(860) 408-2000	2,838,519,398	1,726,745,529	1,111,773,869	2,034,740	CI MT PI SU VE
EXPLORER INS CO	CA	40029	(858) 350-2400	171,988,727	127,763,550	44,225,177	50,940	CW DI MT PI SU VE
EXPRESS SCRIPTS INS CO	AZ	60025	(866) 332-5455	39,076,601	25,820,599	13,256,002	0	DI LI
EYEMED INS CO	AZ		(602) 427-3251	Fi	inancial Informati	on Not Available		CP
F & M REINSURANCE CO	AZ		(602) 254-5866	Fir	nancial Informatio	n Not Available †		UR
FACTORY MUTUAL INS CO	RI	21482	(401) 275-3000	11,028,837,894	4,066,928,859	6,961,909,035	24,596,309	CI MT PI SU VE
FAIRFIELD INS CO	СТ	44784	(203) 328-5000	23,197,161	4,325,238	18,871,923	0	CW DI MT PI SU VE
FAIRMONT INS CO	CA	18864	(603) 656-2233	41,297,749	18,510,130	22,787,619	0	CW MT PI SU VE
FAIRMONT PREMIER INS CO	CA	25518	(603) 656-2233	215,175,095	27,101,501	188,073,594	0	CW DI MT PI SU VE
FAIRMONT SPECIALTY INS CO	CA	24384	(603) 656-2233	235,297,646	94,958,302	140,339,344	0	CW DI MT PI SU VE
FAIRWAY INS, INC.	AZ		(602) 952-9532	Fi	inancial Informati	on Not Available		CP
FAIRWAY PHYSICIANS INS CO, A RRG	DC	11840	(602) 952-9532	21,165,983	17,074,284	4,091,699	484,711	CI
FAMILY BENEFIT LIFE INS CO	MO	70742	(573) 636-3181	60,442,120	50,002,034	10,440,086	1,989	LI
FAMILY HERITAGE LIFE INS CO OF AMERICA	ОН	77968	(440) 922-5200	431,934,801	383,603,666	48,331,135	3,738,553	DI LI
FAMILY LIFE INS CO	TX	63053	(800) 669-9030	130,287,481	100,970,107	29,317,374	1,085,111	DI LI
FAMILY SERVICE LIFE INS CO	TX	74004	(212) 598-8829	442,348,465	404,623,445	37,725,020	483	LI
FARM BUREAU LIFE INS CO	IA	63088	(515) 225-5400	6,622,861,518	6,169,230,037	453,631,481	17,128,339	DI LI VA VL
FARM BUREAU MUTUAL INS CO	IA	13773	Name changed	d 1/1/10, now knov	vn as FARM BUR	EAU PROPERTY	& CASUALT	Y INS CO
FARM BUREAU PROPERTY & CASUALTY INS CO	IA	13773	(515) 225-5400	1,571,994,207	936,745,194	635,249,013	52,921,362	CI MT PI SU VE
FARMERS AUTOMOBILE INS ASSOCIATION, THE	IL	24201	(309) 346-1161	998,610,937	580,840,468	417,770,470	0	CW MT PI SU VE
FARMERS INS CO OF ARIZONA	AZ	21598	(602) 863-8100	90,281,735	85,758,180	4,523,556	407,917,406	CI DI MT PI SU VE
FARMERS INS EXCHANGE	CA	21652	(213) 932-3200	15,066,753,344	11,387,960,359	3,678,792,984	70,655,870	CW DI MT PI SU VE
FARMERS NEW WORLD LIFE INS CO	WA	63177	(206) 232-8400	6,858,768,936	6,187,234,547	671,534,389	41,399,775	DI LI VA VL
FARMINGTON CASUALTY CO	CT	41483	(860) 277-0111	982,098,550	698,688,664	283,409,885	4,031,754	CW DI MT PI SU VE
FARMLAND MUTUAL INS CO	IA	13838	(515) 228-6700	385,921,232	223,190,275	162,730,957	356,235	CW MT PI SU VE
FCB REINSURANCE CO	AZ		(602) 254-5866	Fir	nancial Informatio	n Not Available †	-	UR
FCCI INS CO	FL	10178	(941) 907-3224	1,526,885,520	1,047,766,120	479,119,400	0	CW MT PI SU VE
FEDERAL INS CO	IN	20281	(908) 903-2000	31,062,634,346	16,745,371,046	14,317,263,300	60,911,624	CW DI MT PI SU VE
FEDERAL LIFE INS CO (MUTUAL)	IL	63223	(847) 520-1900	220,021,491	197,584,776	22,436,715	375,152	DI LI
FEDERAL MOTOR CARRIERS RRG, INC	DE	12938	(602) 952-9532	11,865,487	8,886,537	2,978,950	87,483	CI VE
FEDERATED LIFE INS CO	MN	63258	(507) 455-5200	1,099,178,719	851,670,216	247,508,503	758,203	DI LI
FEDERATED MUTUAL INS CO	MN	13935	(507) 455-5200	4,019,352,730	1,828,414,476	2,190,938,254	4,139,589	CW DI MT PI SU VE
FEDERATED RURAL ELECTRIC INS EXCHANGE	KS	11118	(913) 541-0150	383,327,811	266,884,558	116,443,253	1,637,162	CW DI MT PI SU VE
FEDERATED SERVICE INS CO	MN	28304	(507) 455-5200	366,775,411	205,586,216	161,189,194	1,278,768	CW DI MT PI SU VE
FFG INS CO	TX	43460	Name changed	d 9/23/10, now kno	own as ASPEN AM	IERICAN INS CO		
FIDELITY AND DEPOSIT CO OF MARYLAND	MD	39306	(847) 605-6000	236,535,096	43,266,777	193,268,319	12,441,793	CW MT PI SU VE

Company Names: Authorized Lines:

 CO = COMPANY
 CORP = CORPORATION
 INS = INSURANCE
 RRG = RISK RETENTION GROUP

 CE = CERTIFICATE OF EXEMPTION (WITH LINES OF AUTHORITY)
 CI = CASUALTY
 CP = CAPTIVE INSURER
 CW = CASUALTY WITH WORKERS' COMPENSATION
 DI = DISABILITY
 DS = DENTAL SERVICE

 HC = HEALTH CARE SERVICES ORGANIZATION
 HS = HOSPITAL SERVICE
 LC = LIFE CARE PROVIDER
 LP = LIFE CARE PROVIDER PROVISIONAL PERMIT

 LI = LIFE
 LR = LIFE AND DISABILITY REINSURANCE
 MG = MORTGAGE GUARANTY
 MR = MECHANICAL REIMBURSEMENT REINSURANCE
 MS = MEDICAL SERVICE

 MT = MARINE AND TRANSPORTATION OS = OPTOMETRIC SERVICE
 PD = PREPAID DENTAL PLAN
 PI = PROPERTY
 PL = PREPAID LEGAL

 RG = DOMESTIC RISK RETENTION GROUP
 SU = SURETY
 TI = TITLE
 UR = UNAFFILIATED CREDIT LIFE AND DISABILITY REINSURANCE
 VA = VARIABLE ANNUITY

 VE = VEHICLE
 VL = VARIABLE LIFE
 UR = UNAFFILIATED CREDIT LIFE AND DISABILITY REINSURANCE
 VA = VARIABLE ANNUITY

Financial information is as of 12/31/2010 unless alternative fiscal year end is indicated. † Fiscal year financial information due August 1 or November 1, 2011 pursuant to A.R.S. § 20-1083. ‡ Financial information was not required during this period or is not available due to regulatory action or notification of merger or withdrawal.

INSURERS AUTHO			TELEPHONE	ASSETS	LIABILITIES	CAPITAL & SURPLUS	ARIZONA PREMIUMS	AUTHORIZED LINES
FIDELITY AND GUARANTY INS CO	IA	35386	(651) 310-7911	46,794,487	27,628,471	19,166,016	226,460	CW MT PI SU VE
FIDELITY AND GUARANTY INS UNDERWRITERS, INC.	WI	25879	(651) 310-9711	180,975,279	79,867,760	101,107,519	25,697	CW DI MT PI SU VE
FIDELITY FIRST INS CO	TX	11134	(405) 848-0179	7,741,704	272,352	7,469,352	0	CW DI MT PI
FIDELITY INVESTMENTS LIFE INS CO	UT	93696	(617) 563-4395	16,672,983,973	15,933,684,409	739,299,564	43,368,577	DI LI VA VL
FIDELITY LIFE ASSOCIATION, A LEGAL RESERVE LIC	IL	63290	(630) 522-0392	480,524,498	284,161,821	196,362,677	1,503,858	DI LI
FIDELITY NATIONAL INS CO	CA	25180	(888) 333-2120	284,355,944	140,047,088	144,308,856	12,960,484	CI MT PI SU VE
FIDELITY NATIONAL PROPERTY AND CASUALTY INS CO.	NY	16578	(800) 849-6140	109,917,225	8,835,211	101,082,014	1,749,542	CI DI MT PI SU VE
FIDELITY NATIONAL TITLE INS CO	CA	51586	(904) 854-8100	1,326,417,510	1,090,145,020	236,272,490	63,185,145	TI
FIDELITY SECURITY LIFE INS CO	MO	71870	(816) 756-1060	664,364,827	554,945,918	109,418,909	13,691,055	DI LI
FINANCIAL AMERICAN LIFE INS CO	KS	71455	(305) 234-1771	53,459,191	35,897,561	17,561,630	4,390	DI LI
FINANCIAL AMERICAN PROPERTY AND CASUALTY IC	TX	21075	(305) 234-1771	9,674,954	712,558	8,962,396	0	CI DI MT PI SU VE
FINANCIAL ASSURANCE LIFE INS CO	TX	78093	(816) 391-2000	10,091,415	1,180,731	8,910,684	1,569	LI
FINANCIAL CASUALTY & SURETY, INC.	TX	35009	(713) 522-1100	19,737,294	9,569,143	10,168,151	150,995	SU
FINANCIAL GUARANTY INS CO	NY	12815	(212) 312-3000	1,898,923,234	4,126,007,127	(2,227,083,893)	0	SU
FINANCIAL INDEMNITY CO	CA	19852	(818) 313-8500	98,044,537	66,320,025	31,724,512	1,074,048	CI DI MT PI SU VE
FINANCIAL PACIFIC INS CO	CA	31453	(319) 399-5700	243,899,620	166,716,329	77,183,291	2,988,042	CI PI SU VE
FINANCIAL SECURITY ASSURANCE INC.	NY	18287	Name changed	d 11/9/09, now kno	own as ASSURED	GUARANTY M	UNICIPAL COR	P.
FIRE INS EXCHANGE	CA	21660	(213) 932-3200	2,200,428,263	1,491,567,237	708,861,026	0	CI MT PI SU
FIREMAN'S FUND INS CO	CA	21873	(415) 899-2000	9,385,263,745	6,655,517,187	2,729,746,558	14,035,713	CW DI MT PI SU VE
FIREMEN'S INS CO OF WASHINGTON, D.C.	DE	21784	(804) 285-2700	80,966,452	50,371,621	30,594,831	826,899	CW DI MT PI SU VE
FIRST ACCEPTANCE INS CO, INC.	TX	10336	(615) 327-4888	203,377,834	84,230,916	119,146,918	0	CI PI SU VE
FIRST ALLMERICA FINANCIAL LIFE INS CO	MA	69140	(508) 855-4194	1,479,570,559	1,290,569,799	189,000,760	175,606	DI LI
FIRST AMERICAN PROPERTY & CASUALTY INS CO	CA	37710	(714) 560-7850	85,951,544	44,171,210	41,780,334	8,489,774	CI MT PI VE
FIRST AMERICAN SPECIALTY INS CO	CA	34525	(714) 560-7850	107,201,016	56,351,434	50,849,582	0	CI MT PI VE
FIRST AMERICAN TITLE INS CO	CA	50814	(714) 800-3000	2,238,425,503	1,383,802,527	854,622,976	137,698,963	TI
FIRST AMTENN LIFE INS CO	AZ	72257	(602) 254-5866	22,088,980	58,917	22,030,064	0	LR
FIRST CATHOLIC SLOVAK LADIES ASSOC. OF THE USA, THE	OH	56332	(800) 464-4642	635,734,091	547,216,178	88,517,916	49,004	LI
FIRST CITIZENS/WHITE AND ASSOCIATES INS CO	AZ		(602) 200-6900	Fir	nancial Informatio	n Not Available	†	UR
FIRST COLONIAL INS CO	FL	29980	(904) 992-1776	312,039,450	171,934,074	140,105,377	733,086	CI MT PI VE
FIRST CONTINENTAL LIFE & ACCIDENT INS CO	TX	64696	(281) 313-7150	4,920,035	3,231,062	1,688,973	0	DI LI
FIRST DAKOTA INDEMNITY CO	SD	10351	(605) 361-4142	35,363,231	26,355,161	9,008,070	0	CW SU
FIRST FINANCIAL INS CO	IL	11177	(336) 586-2500	518,212,632	162,059,427	356,153,205	25,000	CI PI SU VE
FIRST GUARD INS CO	AZ	10676	(941) 485-6210	15,630,272	500,269	15,130,003	99,857	CI VE
FIRST HEALTH LIFE & HEALTH INS CO	TX	90328	(630) 737-7900	592,366,635	263,069,781	329,296,854	2,423,773	DI LI
FIRST INVESTORS LIFE INS CO	NY	63495	(212) 858-8200	1,152,919,698	1,124,444,909	28,474,789	2,555,118	DI LI VA VL
FIRST LIBERTY INS CORP, THE	IL	33588	(617) 357-9500	52,963,974	29,313,356	23,650,618	12,426,078	CW DI MT PI SU VE
FIRST NATIONAL INS CO OF AMERICA	WA	24724	(617) 357-9500	206,301,824	160,276,511	46,025,313	641,030	CW MT PI SU VE
FIRST NONPROFIT INS CO	IL	10859	(312) 715-3010	136,856,405	84,430,339	52,426,066	380,243	CW PI VE
FIRST PENN-PACIFIC LIFE INS CO	IN	67652	(260) 455-2000	1,894,354,076	1,689,407,779	204,946,297	3,791,352	DI LI VL

Company Names: Authorized Lines:

 CO = COMPANY
 CORP = CORPORATION
 INS = INSURANCE
 RRG = RISK RETENTION GROUP

 CE = CERTIFICATE OF EXEMPTION (WITH LINES OF AUTHORITY)
 CI = CASUALTY
 CP = CAPTIVE INSURER
 CW = CASUALTY WITH WORKERS' COMPENSATION
 DI = DISABILITY
 DS = DENTAL SERVICE

 HC = HEALTH CARE SERVICES ORGANIZATION
 HS = HOSPITAL SERVICE
 LC = LIFE CARE PROVIDER
 LP = LIFE CARE PROVIDER PROVISIONAL PERMIT

 LI = LIFE
 LR = LIFE AND DISABILITY REINSURANCE
 MG = MORTGAGE GUARANTY
 MR = MECHANICAL REIMBURSEMENT REINSURANCE
 MS = MEDICAL SERVICE

 MT = MARINE AND TRANSPORTATION
 OS = OPTOMETRIC SERVICE
 PD = PREPAID DENTAL PLAN
 PI = PROPERTY
 PL = PREPAID LEGAL

 RG = DOMESTIC RISK RETENTION GROUP
 SU = SURETY
 TI = TITLE
 UR = UNAFFILIATED CREDIT LIFE AND DISABILITY REINSURANCE
 VA = VARIABLE ANNUITY

 VE = VEHICLE
 VL = VARIABLE LIFE
 UR = UNAFFILIATED CREDIT LIFE AND DISABILITY REINSURANCE
 VA = VARIABLE ANNUITY

Financial information is as of 12/31/2010 unless alternative fiscal year end is indicated. † Fiscal year financial information due August 1 or November 1, 2011 pursuant to A.R.S. § 20-1083. ‡ Financial information was not required during this period or is not available due to regulatory action or notification of merger or withdrawal.

NAME	DOMICILE	NAIC #	TELEPHONE	ASSETS	LIABILITIES	CAPITAL & SURPLUS	ARIZONA PREMIUMS	AUTHORIZED LINES
FIRST PROFESSIONALS INS CO, INC.	FL	33383	(904) 354-5910	577,521,334	346,935,773	230,585,561	0	CW PI
FIRST PULASKI REINSURANCE CO	AZ		(602) 254-5866	Fin	ancial Informatio	n Not Available †	t	UR
FIRST REINSURANCE, INC.	AZ	60241	(920) 731-0400	1,986,321	70,369	1,915,952	0	LR
FIRST SEALORD SURETY, INC.	PA	28519	(610) 664-2259	12,060,162	1,424,544	10,635,619	18,853	SU
FIRST VOLUNTEER INS CO	AZ		(931) 484-8411	Fin	ancial Informatio	n Not Available †	t	UR
FIRSTCOMP INS CO	NE	27626	(402) 926-0099	299,239,681	231,561,336	67,678,345	0	CW
FLORISTS' MUTUAL INS CO	IL	13978	(618) 656-4240	158,387,242	108,188,417	50,198,825	237,740	CW MT PI SU VE
FOOTHILLS LIFE INS CO	AZ	90034	(513) 943-7200	385,619	139,105	246,514	0	LR
FOR LIFE INS CO	AZ		(847) 572-6864	Fin	ancial Informatio	n Not Available †	t	UR
FOREMOST INS CO GRAND RAPIDS, MICHIGAN	MI	11185	(616) 942-3000	1,537,338,303	638,050,675	899,287,628	41,983,213	CW DI MT PI SU VE
FOREMOST PROPERTY AND CASUALTY INS CO	MI	11800	(616) 942-3000	43,149,364	26,675,113	16,474,251	7,835,132	CW DI MT PI SU VE
FOREMOST SIGNATURE INS CO	MI	41513	(616) 942-3000	53,920,497	34,890,992	19,029,505	0	CW DI MT PI SU VE
FORETHOUGHT LIFE INS CO	IN	91642	(812) 934-7139	4,939,549,746	4,522,207,642	417,342,104	27,333,069	DI LI
FORT DEARBORN LIFE INS CO	IL	71129	(630) 824-6500	3,077,217,147	2,625,719,994	451,497,153	8,428,554	DI LI VA
FORT GATLIN ASSURANCE, INC.	AZ		(303) 388-5688	Fi	nancial Informatio	on Not Available		CP
FORT WAYNE MEDICAL SURETY CO, RISK RETENTION GROUP	AZ	12625	(602) 427-3251	3,685,932	1,810,811	1,875,121	0	RG
FORTRESS INS CO	IL	10801	(847) 384-0041	53,806,938	31,743,024	22,063,914	255,452	CI
FOUNDERS INS CO	IL	14249	(847) 768-0040	241,409,286	171,466,286	69,943,000	1,274,533	CI PI SU VE
FOX INS CO	AZ	10161	(212) 400-6100	8,175,246	4,368,754	3,806,492	120,933	SUSPENDED
FRANCHISE INS GROUP, INC.	AZ		(480) 682-4985	Fi	CP			
FRANK WINSTON CRUM INS, INC.	FL	11600	(727) 799-1150	52,449,183	37,756,476	14,692,707	0	CW
FRANKENMUTH MUTUAL INS CO	MI	13986	(989) 652-6121	927,032,985	543,711,417	383,321,569	0	CW MT PI SU VE
FREEDOM LIFE INS CO OF AMERICA	TX	62324	(817) 878-3300	31,423,839	17,461,334	13,962,505	1,821,824	DI LI
FREEDOM PLAZA LIFE CARE RETIREMENT COMMUNITY **	DE		(623) 876-2436	4,530,470,000	3,470,473,000	1,059,997,000	0	LC
FREEDOM SPECIALTY INS CO	ОН	22209	(614) 249-1545	10,509,895	1,546,225	8,963,670	0	CW MT PI SU VE
FREMONT LIFE INS CO	CA	62154	(415) 676-5036	Fin	ancial Informatio	n Not Available :	ŧ	CONSERVATORSHIP
FRIENDSHIP VILLAGE OF TEMPE **	AZ	95222	(480) 831-0880	128,207,050	148,228,920	(20,021,870)	0	LC
FRONTIER INS CO	NY	34266	(914) 796-2100	Fin	ancial Informatio	n Not Available :	÷	REHABILITATION
FSG REINSURANCE CO	AZ		(602) 254-5866	Fin	ancial Informatio	n Not Available †	t	UR
FUNERAL DIRECTORS LIFE INS CO	TX	99775	(325) 695-3412	714,454,659	648,458,557	65,996,102	1,798,997	LI
FUSB REINSURANCE, INC.	AZ		(931) 484-8411	Fin	ancial Informatio	n Not Available †	t	UR
FUTURAL LIFE INS CO	AZ	78549	(602) 200-6900	6,753,779	2,313,268	4,440,479	0	DI LI
GARDEN STATE LIFE INS CO	TX	63657	(713) 538-1037	101,184,959	76,579,188	24,605,771	544,402	DI LI
GARRISON PROPERTY AND CASUALTY INS CO	ΤX	21253	(210) 498-2211	568,426,764	409,931,103	158,495,661	24,265,405	CI MT PI VE
GATEWAY INS CO	MO	28339	(314) 373-3333	48,739,608	31,896,502	16,843,106	841,196	CW MT PI SU VE
GEICO CASUALTY CO	MD	41491	(301) 986-2500	830,585,393	463,898,290	366,687,103	2,428,477	VE
GEICO GENERAL INS CO	MD	35882	(301) 986-2500	173,566,617	70,411,229	103,155,388	154,403,876	CI DI MT PI SU VE
GEICO INDEMNITY CO	MD	22055	(301) 986-2500	5,813,793,083	3,541,511,805	2,272,281,278	82,241,429	CI PI VE
GENERAL AMERICAN LIFE INS CO	MO	63665	(813) 983-4100	11,178,237,934	10,234,264,625	943,973,309	9,170,508	DI LI VA VL

Company Names: Authorized Lines:

 CO = COMPANY
 CORP = CORPORATION
 INS = INSURANCE
 RRG = RISK RETENTION GROUP

 CE = CERTIFICATE OF EXEMPTION (WITH LINES OF AUTHORITY)
 CI = CASUALTY
 CP = CAPTIVE INSURER
 CW = CASUALTY WITH WORKERS' COMPENSATION
 DI = DISABILITY
 DS = DENTAL SERVICE

 HC = HEALTH CARE SERVICES ORGANIZATION
 HS = HOSPITAL SERVICE
 LC = LIFE CARE PROVIDER
 LP = LIFE CARE PROVIDER PROVISIONAL PERMIT

 LI = LIFE
 LR = LIFE AND DISABILITY REINSURANCE
 MG = MORTGAGE GUARANTY
 MR = MECHANICAL REIMBURSEMENT REINSURANCE
 MS = MEDICAL SERVICE

 MT = MARINE AND TRANSPORTATION OS = OPTOMETRIC SERVICE
 PD = PREPAID DENTAL PLAN
 PI = PROPERTY
 PL = PREPAID LEGAL

 RG = DOMESTIC RISK RETENTION GROUP
 SU = SURETY
 TI = TITLE
 UR = UNAFFILIATED CREDIT LIFE AND DISABILITY REINSURANCE
 VA = VARIABLE ANNUITY

 VE = VEHICLE
 VL = VARIABLE LIFE
 UR = UNAFFILIATED CREDIT LIFE AND DISABILITY REINSURANCE
 VA = VARIABLE ANNUITY

Financial information is as of 12/31/2010 unless alternative fiscal year end is indicated. † Fiscal year financial information due August 1 or November 1, 2011 pursuant to A.R.S. § 20-1083. ‡ Financial information was not required during this period or is not available due to regulatory action or notification of merger or withdrawal.

INSURERS AUTHO			TELEPHONE	ASSETS	LIABILITIES	CAPITAL & SURPLUS	Arizona <i>A</i> Premiums	AUTHORIZED LINES
GENERAL AUTOMOBILE INS CO, INC., THE	OH	13703	(615) 242-1961	26,051,872	15,735,885	10,315,987	0	VE
GENERAL CASUALTY CO OF WISCONSIN	WI	24414	(608) 837-4440	965,071,847	441,729,625	523,342,222	296,821	CW MT PI SU VE
GENERAL FIDELITY INS CO	SC	30007	(704) 387-0824	682,954,407	402,401,690	280,552,717	(361,478)	CI DI MT PI VE
GENERAL FIDELITY LIFE INS CO	SC	93521	(704) 387-1276	228,401,664	43,741,249	184,660,415	116,881	DI LI
GENERAL INS CO OF AMERICA	WA	24732	(617) 357-9500	2,079,615,242	1,670,004,095	409,611,147	1,241,467	CW DI MT PI SU VE
GENERAL RE LIFE CORP	CT	86258	(203) 352-3000	2,911,850,682	2,209,375,929	702,474,753	0	DI LI
GENERAL REINSURANCE CORP	DE	22039	(203) 328-5000	14,388,773,992	5,069,329,794	9,319,444,198	747,281	CW DI MT PI SU VE
GENERAL SECURITY INDEMNITY CO OF ARIZONA	AZ	20559	(212) 480-1900	206,059,548	160,271,950	45,787,598	556,157	CW DI MT PI SU VE
GENERAL SECURITY NATIONAL INS CO	NY	39322	(212) 480-1900	299,336,315	185,096,375	114,239,940	0	CI DI MT PI SU VE
GENERAL STAR NATIONAL INS CO	OH	11967	(203) 328-5000	279,972,856	105,949,045	174,023,811	725,171	CI MT PI SU VE
GENERALI (U.S. BRANCH)		11231	(212) 602-7600	54,937,542	29,418,933	25,518,609	131,847	CI DI MT PI SU VE
GENESIS INS CO	CT	38962	(203) 328-5000	188,470,233	77,964,701	110,505,532	1,056	CW DI MT PI SU VE
GENWORTH FINANCIAL ASSURANCE CORP	NC	37095	(919) 846-4100	33,736,144	13,388,022	20,348,122	0	CI
GENWORTH HOME EQUITY INS CORP	NC	41432	(919) 846-4100	12,156,930	142,801	12,014,129	0	CI
GENWORTH LIFE AND ANNUITY INS CO	VA	65536	(804) 662-2400	25,149,350,551	23,372,755,234	1,776,595,317	37,002,848	DI LI VA VL
GENWORTH LIFE INS CO	DE	70025	(804) 662-2400	33,585,118,972	30,601,566,325	2,983,552,647	41,888,542	DI LI
GENWORTH MORTGAGE INS CORP	NC	38458	(919) 846-4100	2,655,367,619	1,916,067,437	739,300,182	16,448,578	MG
GENWORTH MORTGAGE INS CORP OF N C	NC	16675	(919) 846-4100	485,096,854	351,392,417	133,704,437	0	MG
GENWORTH RESIDENTIAL MORTGAGE ASSURANCE CORP	NC	18759	(919) 846-4100	30,051,893	4,432,954	25,618,939	1,385	MG
GENWORTH RESIDENTIAL MORTGAGE INS CORP. OF N C	NC	29823	(919) 846-4100	217,056,985	103,360,517	113,696,468	129,755	MG
GEORGIA CASUALTY & SURETY CO	GA	11258	(404) 266-5500	38,601,133	19,177,046	19,424,087	0	CI MT SU VE
GEORGIA PEOPLES LIFE INS CO	AZ	87289	(602) 254-5866	3,825,681	414,761	3,410,920	0	LR
GEOVERA INS CO	CA	10799	(800) 324-6020	93,626,348	62,653,607	30,972,741	0	PI
GEOVERA SECURITY INS CO	AZ	12759	(800) 785-2658	35,586,995	16,869,658	18,717,337	0	CI PI
GERBER LIFE INS CO	NY	70939	(914) 272-4000	1,901,133,895	1,688,091,278	213,042,617	3,449,869	DI LI
GERMANTOWN INS CO	PA	11282	(215) 627-1752	78,492,902	40,032,471	38,460,431	0	DI
GLEANER LIFE INS SOCIETY	MI	56154	(517) 263-2244	1,318,516,136	1,235,416,085	83,100,051	2,006,845	DI LI
GLOBAL INTERNATIONAL INS CO, INC., A RRG	DC	10991	(202) 471-5944	17,981,503	692,798	17,288,705	13,380	CI
GLOBAL LIBERTY INS CO OF NEW YORK	NY	11092	(516) 576-8181	41,992,545	29,427,744	12,564,801	0	VE
GLOBAL ONE INS CO	AZ		(602) 337-6300	Fi	inancial Informati	on Not Available	e	CP
GLOBAL REINSURANCE CORP (U.S. BRANCH)	GERMANY	11266	(212) 754-7500	256,140,007	198,292,827	57,847,180	0	CI MT PI VE
GLOBAL REINSURANCE CORP OF AMERICA	NY	21032	(212) 754-7500	448,497,694	286,176,931	162,320,763	0	CI MT PI SU VE
GLOBE LIFE AND ACCIDENT INS CO	NE	91472	(405) 270-1400	3,029,553,612	2,610,978,611	418,575,001	7,933,288	DI LI
GMAC INS CO ONLINE, INC.	MO	11044	(336) 770-3610	43,910,959	34,811,517	9,099,442	2,983,222	CI MT PI VE
GNY CUSTOM INS CO	AZ	10814	(212) 683-9700	51,445,464	5,598,995	45,846,469	0	CW MT PI SU VE
GOLDEN BEAR INS CO	CA	39861	(209) 948-8191	97,450,526	61,042,273	36,408,253	0	CI
GOLDEN EAGLE INS CORP	NH	10836	(619) 744-6000	790,995,792	543,952,200	247,043,592	470,788	CW DI MT PI SU VE
GOLDEN INS CO, A RRG	NV	11145	(303) 388-5688	5,213,810	2,831,427	2,382,383	12,365	CI
GOLDEN RULE INS CO	IN	62286	(317) 290-8100	694,018,764	389,221,413	304,797,351	89,824,723	DI LI

Company Names: Authorized Lines:

 CO = COMPANY
 CORP = CORPORATION
 INS = INSURANCE
 RRG = RISK RETENTION GROUP

 CE = CERTIFICATE OF EXEMPTION (WITH LINES OF AUTHORITY)
 CI = CASUALTY
 CP = CAPTIVE INSURER
 CW = CASUALTY WITH WORKERS' COMPENSATION
 DI = DISABILITY
 DS = DENTAL SERVICE

 HC = HEALTH CARE SERVICES ORGANIZATION
 HS = HOSPITAL SERVICE
 LC = LIFE CARE PROVIDER
 LP = LIFE CARE PROVIDER PROVISIONAL PERMIT

 LI = LIFE
 LR = LIFE AND DISABILITY REINSURANCE
 MG = MORTGAGE GUARANTY
 MR = MECHANICAL REIMBURSEMENT REINSURANCE
 MS = MEDICAL SERVICE

 MT = MARINE AND TRANSPORTATION OS = OPTOMETRIC SERVICE
 PD = PREPAID DENTAL PLAN
 PI = PROPERTY
 PL = PREPAID LEGAL

 RG = DOMESTIC RISK RETENTION GROUP
 SU = SURETY
 TI = TITLE
 UR = UNAFFILIATED CREDIT LIFE AND DISABILITY REINSURANCE
 VA = VARIABLE ANNUITY

 VE = VEHICLE
 VL = VARIABLE LIFE
 UR = UNAFFILIATED CREDIT LIFE AND DISABILITY REINSURANCE
 VA = VARIABLE ANNUITY

Financial information is as of 12/31/2010 unless alternative fiscal year end is indicated. † Fiscal year financial information due August 1 or November 1, 2011 pursuant to A.R.S. § 20-1083. ‡ Financial information was not required during this period or is not available due to regulatory action or notification of merger or withdrawal.

NAME			TELEPHONE	ASSETS	31, 2010 - (c LIABILITIES	CAPITAL &		AUTHORIZED LINES
GOLDEN STATE MUTUAL LIFE INS CO	CA	63924	(213) 731-1131	Fir	nancial Informatio	SURPLUS	PREMIUMS ±	CONSERVATORSHIP
GOVERNMENT EMPLOYEES INS CO	MD	22063	(301) 986-2500	16,462,921,016	9,998,454,830	6,464,466,186	58,270,060	CI DI MT PI SU VE
GOVERNMENT PERSONNEL MUTUAL LIFE INS CO	TX	63967	(210) 357-2222	821,198,032	729,149,963	92,048,069	1,364,443	DI LI
GRAIN DEALERS MUTUAL INS CO	IN	22098	(317) 923-2453	18,746,022	11,084,169	7,661,853	938,559	CI DI MT PI SU VE
GRAMERCY INS CO	TX	43265	(888) 202-0422	49,788,120	33,767,225	16,020,895	120,160	CI MT PI SU VE
GRANDVIEW TERRACE RETIREMENT CENTER **	AZ	60192	(623) 975-8700	41,591,577	55,452,429	(13,860,852)	0	LC
granite Re, INC.	OK	26310	(405) 752-2600	30,414,106	15,818,924	14,595,182	51,390	SU
GRANITE STATE INS CO	PA	23809	(212) 770-7000	38,993,091	1,598,583	37,394,508	2,946,063	CW DI MT PI SU VE
GRAY CASUALTY & SURETY CO, THE	LA	10671	(504) 888-7790	16,606,332	1,849,347	14,756,984	0	CW SU
GRAY INS CO, THE	LA	36307	(504) 888-7790	318,089,107	210,114,028	107,975,079	0	CW MT PI SU VE
GREAT AMERICAN ALLIANCE INS CO	OH	26832	(800) 972-3008	29,299,873	26,178	29,273,695	1,134,191	CW MT PI SU VE
GREAT AMERICAN ASSURANCE CO	OH	26344	(800) 972-3008	17,685,220	16,402	17,668,818	8,775,451	CW MT PI SU VE
GREAT AMERICAN CONTEMPORARY INS CO	OH	10646	(800) 972-3008	10,834,443	600	10,833,843	0	CW MT PI VE
GREAT AMERICAN INS CO	OH	16691	(800) 972-3008	4,934,095,986	3,457,813,993	1,476,281,993	12,070,082	CW DI MT PI SU VE
GREAT AMERICAN INS CO OF NEW YORK	NY	22136	(800) 972-3008	62,467,893	6,050	62,461,843	3,288,715	CW MT PI SU VE
GREAT AMERICAN LIFE ASSURANCE CO	OH	62200	(512) 451-2224	18,988,618	11,034,467	7,954,151	0	DI LI
GREAT AMERICAN LIFE INS CO	OH	63312	(513) 357-3300	11,470,510,707	10,479,654,780	990,855,927	20,934,749	DI LI
GREAT AMERICAN SECURITY INS CO	OH	31135	(800) 972-3008	18,322,750	1,700	18,321,050	493	CW MT PI SU VE
GREAT AMERICAN SPIRIT INS CO	OH	33723	(800) 972-3008	20,189,854	7,529	20,182,325	4,567	CW DI MT PI SU VE
GREAT FIDELITY LIFE INS CO	IN	64076	(316) 794-2200	3,621,273	748,683	2,872,590	0	DI LI
GREAT MIDWEST INS CO	TX	18694	(713) 935-7400	78,783,267	28,777,320	50,005,947	0	CI DI MT PI SU VE
GREAT NORTHERN INS CO	IN	20303	(908) 903-2000	1,574,764,630	1,115,512,235	459,252,395	6,477,533	CW DI MT PI SU VE
GREAT NORTHWEST INS CO	IN	26654	(651) 325-0060	17,346,354	13,389,507	3,956,847	1,091,851	CI MT PI VE
GREAT REPUBLIC LIFE INS CO	WA	67482	(206) 285-1422	17,109,929	16,200,780	909,149	88,321	SUSPENDED
GREAT SOUTHEASTERN LIFE INS CO	AZ	84395	(602) 648-4040	491,680	195,696	295,984	0	LR
GREAT SOUTHERN LIFE INS CO	TX	90212	(816) 391-2000	248,157,004	212,337,006	35,819,998	837,505	DI LI
GREAT WEST CASUALTY CO	NE	11371	(402) 494-2411	1,571,927,943	1,073,096,533	498,831,410	9,389,344	CW MT SU VE
GREAT WESTERN INS CO	UT	71480	(801) 621-5688	494,789,375	456,327,762	38,461,612	10,221,341	LI
GREATER MISSOURI LIFE INS CO	AZ		(480) 429-5000	Fir	nancial Informatio	n Not Available	†	UR
GREATER NEW YORK MUTUAL INS CO	NY	22187	(212) 683-9700	849,996,047	444,832,385	405,163,662	214,713	CW DI MT PI SU VE
GREAT-WEST LIFE & ANNUITY INS CO	CO	68322	(303) 737-3000	45,084,620,875	43,931,966,818	1,152,654,057	59,058,062	DI LI VA VL
GREAT-WEST LIFE ASSURANCE CO	CANADA	80705	(303) 689-3000	99,934,585	80,653,213	19,281,372	934,706	DI LI
GREEK CATHOLIC UNION OF THE U.S.A	PA	56693	(724) 495-3400	810,809,677	789,356,323	21,453,354	31,934,021	LI
GREEN HILLS INS CO, A RRG	VT	11941	(802) 658-7849	21,517,005	11,604,059	9,912,946	44,137	CI
GREENWICH INS CO	DE	22322	(203) 964-5200	919,712,089	467,156,106	452,555,983	5,607,352	CW DI MT PI SU VE
GUARANTEE CO OF NORTH AMERICA USA, THE	MI	36650	(248) 281-0281	196,815,927	64,291,357	132,524,570	557,862	SU
GUARANTEE SECURITY LIFE INS CO OF ARIZONA	AZ	83232	(480) 607-1602	771,235	37,211	734,024	0	LR
GUARANTEE TRUST LIFE INS CO	IL	64211	(847) 699-0600	257,985,483	217,843,005	40,142,478	1,324,178	DI LI
GUARANTY INCOME LIFE INS CO	LA	64238	(504) 383-0355	492,027,969	470,923,992	21,103,977	427,419	DI LI

Company Names: Authorized Lines:

 CO = COMPANY
 CORP = CORPORATION
 INS = INSURANCE
 RRG = RISK RETENTION GROUP

 CE = CERTIFICATE OF EXEMPTION (WITH LINES OF AUTHORITY)
 CI = CASUALTY
 CP = CAPTIVE INSURER
 CW = CASUALTY WITH WORKERS' COMPENSATION
 DI = DISABILITY
 DS = DENTAL SERVICE

 HC = HEALTH CARE SERVICES ORGANIZATION
 HS = HOSPITAL SERVICE
 LC = LIFE CARE PROVIDER
 LP = LIFE CARE PROVIDER PROVISIONAL PERMIT

 LI = LIFE
 LR = LIFE AND DISABILITY REINSURANCE
 MG = MORTGAGE GUARANTY
 MR = MECHANICAL REIMBURSEMENT REINSURANCE
 MS = MEDICAL SERVICE

 MT = MARINE AND TRANSPORTATION OS = OPTOMETRIC SERVICE
 PD = PREPAID DENTAL PLAN
 PI = PROPERTY
 PL = PREPAID LEGAL

 RG = DOMESTIC RISK RETENTION GROUP
 SU = SURETY
 TI = TITLE
 UR = UNAFFILIATED CREDIT LIFE AND DISABILITY REINSURANCE
 VA = VARIABLE ANNUITY

 VE = VEHICLE
 VL = VARIABLE LIFE
 UR = UNAFFILIATED CREDIT LIFE AND DISABILITY REINSURANCE
 VA = VARIABLE ANNUITY

Financial information is as of 12/31/2010 unless alternative fiscal year end is indicated. † Fiscal year financial information due August 1 or November 1, 2011 pursuant to A.R.S. § 20-1083. ‡ Financial information was not required during this period or is not available due to regulatory action or notification of merger or withdrawal.

GLARDAN INS AND ANDULTY CO, NIC., THE DF SP378 (NOI 271-S33 UNEXTSANLAG 9431-391-32 2413-91-32 11,873-38 D111 GLARDAN LIFE INS CO OF MERCICA, THE W 6426 C22 995-000 33178.0300 23178.0307 24179-022 1129-3342	INSURERS AUTHOR			TELEPHONE	ASSETS	LIABILITIES	CAPITAL & SURPLUS	ARIZONA PREMIUMS	AUTHORIZED LINES
CLUCECENTERIN LIFE AND ANNUTY CO 0E 6400 (21) 233-116 233,118,820 2572,068,20 V0.193,522 0 0111 CUIDEDINE AMERICA INS CO IA 4231 (13) 233-116 2,733,716 7,375,708 9,842,738 18,8480 CIMTPI SUVE CUIDEDINE AMERICA INS CO IA 4203 (13) 233-106 2,733,716 7,375,708 19,324,700 0,204,250 0,0111 PSUVE 0,011 GUIDEONE AMERICA INS CO IA 1409 (11) 20,323,80 148,753,747 7,375,80 19,335,740 CIMTP SUVE GUIDEONE SUPECIALTY MUTUAL INS CO IA 1400 (40) 24,702,700 142,753,781 7,325,594 10,357,940 CIMTP SUVE MALLMARK INS CO AF 4003 (40) 37,4100 37,795,381 1,326,777,721 1,325,591 32,301 C/MTIF SUVE MARCVER AMERICAN INS CO, THE M1 2,925,296 (40) 71,4100 37,795,321 1,325,797 2,355,737 2,355,737 2,355,737 2,355,737 2,355,737 2,357,737 1,325,737 2,357,737 1,325,737 2,357,	GUARDIAN INS AND ANNUITY CO, INC., THE	DE	78778	(800) 221-3253	10,072,538,662	9,831,359,037			DI LI VA VL
GUIDFONE AMERICA INS CO IA 42331 (513) 945 7400 13,785,785 4,102,296 94,552,86 165,800 CIM F SLIVE GUIDECONE LUTTE INS CO IA 4088 (513) 267,000 22,737,400 7,257,700 73,267,700 75,760 72,273,700 75,760 72,273,700 75,760 72,273,700 75,760 72,273,700 75,760 72,273,700 75,760 72,273,700 75,760 72,273,700 75,760 72,273,700 75,760 72,773,700 75,760 72,773,700 73,770 75,760 72,773,700 75,760 74,773,700 71,753,700 71,713,700 74,773,700 71,753,700 71,713,700 74,773,700 71,713,800 71,714,710 71,713,720,720 72,723,700 72,723,7	GUARDIAN LIFE INS CO OF AMERICA, THE	NY	64246	(212) 598-8000	33,178,003,056	28,747,042,839	4,430,960,217	51,537,835	DI LI
CLUIDENDE LITE MIS CO IA 44000 (51) 207 5000 2,717,700 7,375,700 19,361,770 578,972 CLM CUIDEONE MUTUAL INS CO IA 10000 (51) 207,5000 1442,223,800 455,992,44 411,255,52 13,00,455 COM/INT PISUYE GUIDEONE MUTUAL INS CO IA 16000 107,324,1600 1442,223,800 1453,254 72,063,360 10,183,780 COM/INT PISUYE HALLMARK INS CO IA 60010 10/01 70,1646 4452,381 12,964,480 1916,650 0 IR HALLMARK INS CO, THE MH 2004 0090 85,7200 52,515,000 35,017,131 17,131,660 146,737,710 7,02,41 CIM/IP SUVE HARCO MATIONAL INS CO IA 25,825 2,712,400 35,017,131 17,131,660 146,737,170 7,02,41 CIM/IP SUVE HARCO MATIONAL INS CO IA 25,825 102,926,793 35,483,171 11,312,660 146,743,712 12,426,433 0,011,111,931,946 146,743,712 12,426,433 0,011,111,931,946 146,743,712 12,426,433	GUGGENHEIM LIFE AND ANNUITY CO	DE	83607	(317) 237-1156	2,763,188,832	2,572,595,259	190,593,572	0	DI LI
GLIDEONE MUTUAL INS CO N 1002 (519) 267-5000 107/27/307 495.992/47 411.296.542 1.026.642 CW IN/T PSU VE GLIDEONE SPECIAL TY MUTUAL INS CO A 1659 619 367.5000 222.013.588 486.841.778 83.184.748 867.472 CUM PSU VE HALLMARK INS CO AZ 0007 (97.91.464.600 222.50.728) 436.94.178 83.146.741 83.167.473 CUM PSU VE HALLMARK INS CO AZ 0007 (97.91.464.600 223.50.720 2498.646 10.75.757 24.57.141 3.20.81 CW/ IM PSU VE HANOVER MERCIAN INS CO. THE NH 2026 (90.183.720) 5.25.10.700 3.46.7.81 3.70.84 1.45.7.772 1.25.97.55 CW/ IM PSU VE HARLEYSVILLE INS CO PA 2632 7.19.56.500 14.25.66.31 10.79.8.7.74 3.67.8.17.81 7.44.8.9.7.72 1.25.97.55 CW/ IM PSU VE HARE EVSVILLE INS CO PA 2632 7.19.56.500 14.25.66.31 10.78.9.704 14.78.9.94 7.44.7.8.9 7.47.7.50 CW/ IM PSU VE	GUIDEONE AMERICA INS CO	IA	42331	(515) 267-5000	13,785,195	4,132,259	9,652,936	185,880	CI MT PI SU VE
Control Control No. No. Status No.	GUIDEONE ELITE INS CO	IA	42803	(515) 267-5000	26,737,470	7,375,700	19,361,770	576,972	CI PI
HALLMARK INS CO AZ 3403 (817) 348-160 221560/32 142,35,34 12,85,396 10,185,746 CIDINT PI SUPE HALLMARK LIFE INS CO AZ 6076 6407 70-1548 4.825,381 2,966,42 1,918,955 0 IR HANDVER MERICAN INS CO, THE MH 3064 6808 957,200 5,255,7000 3,510,7111 1,40,277,879 3,033,45 CW DMT PI VE HANCOR MERICAN INS CO, THE MH 32242 (80,837,240) 5,255,7000 3,510,7121 1,40,277,879 3,03,345 CW DMT PI VE HARCO NATIONALINS CO II 2243 (80,957,4400 315,06,7131 1,142,77,717 2,258,757 CMMT PI SUVE HARCO NATIONALINS CO PA 2352 (15,256,613) 107,86,774 34,617,819 7,47,730 CW MT PI SUVE HARTEORO CALLIVINS CO PA 4323 (21,256,6454) 116,88,640,233 18,479,386 124,063,31 18,479,386 7,47,730 CW DMT PI SUVE HARTEORO CALLIVINS CO CT 14246 9643,951,95000 22,166,9744 116,48,98,11	GUIDEONE MUTUAL INS CO	IA	15032	(515) 267-5000	1,047,237,809	635,959,247	411,278,562	1,020,625	CW DI MT PI SU VE
HALLMARK LIFE INS CO AZ 6007 (P40) 700 1560 4.402,381 2.906,26 1,911,095 0 I.R HALLMARK LIFE INS CO IM 3004 (680 837.200 2.527,237 25,76 26,251,481 32,201 CWM IFF IVE HANOVER MISCO, THE IM 2292 (600 857.200 3.550.712.161 1.742.779.89 3.078.35 CW UM IFF IVE HARCO NATIONAL INS CO III 2433 (217) 734-100 317.965.317 171.366.04 440.757.712 1.255.925 CW IMT IF SUP HARLEYSULLE INS CO PA 2832 (217) 256.000 137.881.794 34.617.819 71.04.24 CITI STOP HARLEYSULLE UTE INS CO PA 2424 (2015 5000 375.861.726 394.00.238 19.479.386 12.000 PI	GUIDEONE SPECIALTY MUTUAL INS CO	IA	14559	(515) 267-5000	232,013,588	148,844,178	83,169,410	607,472	CI MT PI SU VE
HANDVER AMERICAN INS CO, THE NH 3664 6.000 #S3-7200 26.271, 237 25.56 26.281, 401 32.301 CW MMT PLVE HANOVER AMERICAN INS CO, THE NH 22292 600 #35.7200 3.2510,712,181 1.142,797,189 3.070,345 CW DMT PLVE HARCO NATIONAL INS CO IL 2433 6477744100 317945,317 171,187,466 146,757,712 1.2556,25 CW MT PLVE HARLEYSVILLE INS CO PA 24362 (219,756-500) 142,516,613 107,788,794 34,617,897 74,627 CW MT PLVE HARREYSVILLE INS CO PA 2432 (139,756-500) 127,561,747 36,602,333 1474,738 CW DM TP SUVE HARREYORD CASUALTY INS CO IN 244,899 594-500 2216,495,441 124,403,437 711,461,07 36,672,48 CW DM TP SUVE HARTFORD FIRE INS CO IN 2442 860,594,5000 250,5746,594 111,16,899,543 13,956,857,001 16,297,333 CW DM TP SUVE HARTFORD INS CO IN 2742 860,547,500 250,574,6594 111,16,899,543 35,95	HALLMARK INS CO	AZ	34037	(817) 348-1600	221,560,920	148,735,524	72,825,396	10,185,769	CI DI MT PI SU VE
HANOVER INS CO, THE INI 22272 (500) 85:37200 5.253.510.000 3.510.712.181 1.742.797.819 3.078.346 CW IMI PI SU VE HARCO NATIONAL INS CO IL 2643 (847) 734-4100 317.445.317 11.157.466 146.757.712 1.255.925 CW MT PI SU VE HARLEYSVILLE INS CO PA 2580 (713) 255.900 172.516.133 107.981.744 314.97.989 742.003 OLI IMI PI SU VE HARLEYSVILLE INS CO PA 4522 (219) 255.900 375.817.749 364.02.383 19.479.386 12.4003 OLI IMI PI SU VE HARTEORD ACCIDENT AND INDEMNITY CO CT 2237 6400 947.5000 122.65495.44 12.44.031.437 74.2730 CW DIMI PI SU VE HARTEORD ACCIDENT AND INDEMNITY CO CT 1942 6400 947.5000 42.54.9544 12.44.031.437 971.64.517 34.64.742 CW DIM PI SU VE HARTEORD ACCIDENT AND INDEMNITY CO CT 1942 6401 947.5000 42.64.09.73841 13.73.67.333 657.7079.468 92.617.891 OLI IM PI SU VE HARTEORD ACCIDENT INS CO CT<	HALLMARK LIFE INS CO	AZ	60078	(940) 740-1568	4,825,381	2,906,426	1,918,955	0	LR
HARCO NATIONAL INS CO L 26433 (847) 734-4100 317,945,317 171,187,600 146,757,712 1,255,925 CW MT PI SU VE HARLEYSVILLE INS CO PA 2352 (215) 265,500 142,516,513 107,986,774 34,617,819 710,624 CIMT PI SU VE HARLEYSVILLE LIFE INS CO PA 64327 (215) 265,500 375,817,369 356,402,333 19,479,386 124,003 DLI HARTSOR CACIDENT AND INDEMNITY CO CT 22367 (840) 547,5000 176,754,535,3222 318,296,499 7,427,350 CW DIM TP ISU VE HARTFORD CASLIALTY INS CO IN 24242 (806) 547,5000 25,075,746,594 111,16,889,543 13,958,871,061 16,279,335 CW DIM TP ISU VE HARTFORD CASLIALTY INS CO CT 1962 (806) 547,5000 25,075,746,594 111,16,889,543 13,958,871,061 16,279,335 CW DIM TP ISU VE HARTFORD LIFE AND ACCIDENT INS CO CT 7815 (800) 945,822,16 149,90,290,161 43,524,1789 83,234,1743 CU ID IU VA, VI HARTFORD STEAM BOLER INSPECTION AND IC OF CT. THE CT	HANOVER AMERICAN INS CO, THE	NH	36064	(508) 853-7200	26,277,237	25,756	26,251,481	32,301	CW MT PI VE
HARLEYSULLE INS CO PA 23582 (21) 256-5000 142.516.613 107.998,794 34.617.817 710.624 CIMT PI SU VE HARLEYSULLE LIFE INS CO AZ (480) 951.4900 Financial Information Not Available † UR HARRIS LIFE INS CO AZ (480) 951.4900 Financial Information Not Available † UR HARTFORD ACCIDENT AND INDEMNITY CO CT 22357 (840) 951.4900 27.15.64.9544 1.244.003.32 971.64.100 3.64.7.33 CW DIMT PI SU VE HARTFORD CASCIDENT AND INDEMNITY CO CT 19462 (860) 951.500 2.215.64.9544 1.244.003.32 971.64.100 3.64.7.33 CW DIMT PI SU VE HARTFORD INS CO OF THE MIDWEST IN 37.47 6009 954.2812 4.30.201.801 3.98.8.7014 3.98.8.7014 3.98.8.7014 3.98.8.7014 3.98.8.7014 4.32.4168 CW DIMT PI SU VE HARTFORD INS CO OF THE MIDWEST IN 37.46 6009 954.281 4.40.201.8014 4.32.4168 CW DIMT PI SU VE HARTFORD LIFE AND ACCIDENT INS CO CT 71153 6609 954.2821.16 4.30.68.7707	HANOVER INS CO, THE	NH	22292	(508) 853-7200	5,253,510,000	3,510,712,181	1,742,797,819	3,078,345	CW DI MT PI SU VE
HARLEYSULLE LIFE INS CO PA 64327 (215) 256,5000 375,881,764 356,402.383 19,479,386 124,003 DLI HARLEYSULLE LIFE INS CO AZ ··· (480) 951-900 Financial Information Net Available † UR HARTFORD ACCIDENT AND INDEMNITY CO CT 2235 (860) 547-5000 2,215,649,544 1,240,03,437 971,464,107 34,647,44 CW DM TP ISUVE HARTFORD CASUALTY INS CO IN 29424 (860) 547,5000 2,215,649,544 1,240,03,437 971,464,107 34,647,443 CW DM TP ISUVE HARTFORD LIFE INS CO CT 1962 (860) 547,5000 2,215,649,544 1,214,003,437 971,464,107 34,674,743 CW DM TP ISUVE HARTFORD LIFE INS CO CT 1962 (860) 547,5000 2,215,649,541 11,168,89,543 15,970,948 92,677,941 DLI LIVA VL HARTFORD LIFE AND ANNUTY INS CO CT 71615 (860) 547,5000 7,242,644 55,971,44 43,236,143 DLI LIVA VL HARTFORD STEAM BOILER INSPECTION AND I C OF CT, THE CT 29809 7,274,264 55,957,44	HARCO NATIONAL INS CO	IL	26433	(847) 734-4100	317,945,317	171,187,606	146,757,712	1,255,925	CW MT PI SU VE
HARRIS LIFE INS CO AZ ··· (#80) 951-4900 Financial Information Not Available † UR HARTFORD ACCIDENT AND INDEMNITY CO CT 2237 (860) 947-5000 10.744.499.481 7.561.533.222 3.182.966.459 7.427.350 CW DI MT PI SU VE HARTFORD CASUALTY INS CO IN 29424 (860) 947-5000 22.575.746.544 1.116.889.543 13.968.857.051 16.249.335 CW DI MT PI SU VE HARTFORD LIFE INS CO CT 19482 (860) 947.5000 22.507.746.544 11.116.889.543 13.968.857.051 16.249.335 CW DI MT PI SU VE HARTFORD LIFE INS CO CT 7085 (860) 947.5000 422.990.778 11.30.97.916 309.592.812 45.54.148 CW PI VE HARTFORD LIFE AND ACCIDENT INS CO CT 71153 (860) 947.5000 7.86.26.921.220 69.564.382.116 4.062.539.104 48.754.931 DI LI VA VL HARTFORD LIFE INS CO CT 71153 (860) 947.5000 7.46.26.438.2116 4.062.539.104 48.754.931 DI LI VA VL HARTFORD UIFE INS CO CT 711426 6809.3278.616 <	HARLEYSVILLE INS CO	PA	23582	(215) 256-5000	142,516,613	107,898,794	34,617,819	710,624	CI MT PI SU VE
HARTFORD ACCIDENT AND INDEMNITY CO CT 22357 (846) 547-5000 10.744.489.481 7.561.533.222 3.182.964.459 7.427.380 CW DI MT PI SU VE HARTFORD ACCIDENT AND INDEMNITY CO IN 2424 (840) 547-5000 2.215.649.544 1.244.003.437 971.461.107 34.674.743 CW DI MT PI SU VE HARTFORD CASUALTY INS CO CT 19682 (860) 547-5000 422.690.728 113.077.916 399.592.812 43.524.168 CW PI VE HARTFORD LIFE AND ACCIDENT INS CO CT 78615 (860) 843.8216 14.990.730.841 8.373.651.433 6.577.079.408 92.617.891 DILI VA VL HARTFORD LIFE AND ANNUITY INS CO CT 7153 (860) 525.8555 148.900.286.076 143.068.772.089 5.831.525.987 33.236.143 DILI VA VL HARTFORD DIFE INS CO CT 11462 (860) 722.1866 7.742.064 5.3992.217 43.748.847 O CL MT PI HARTFORD DINDERWRITERS INS CO CT 11462 (860) 722.1866 7.742.064 5.3992.217 43.743.847 O CL MT PI VE HARTFORD DINDERWRITERS	HARLEYSVILLE LIFE INS CO	PA	64327	(215) 256-5000	375,881,769	356,402,383	19,479,386	124,003	DI LI
HARTFORD CASUALTY INS CO IN 294/2 (840) 547-5000 2.215, 649, 544 1.244, 03, 437 971, 64, 107 34, 674, 743 CW DIMT PISUVE HARTFORD FIRE INS CO CT 19682 (860) 547-5000 25, 075, 746, 594 11, 116, 889, 543 13, 995, 92, 812 43, 524, 168 CW DIMT PISUVE HARTFORD LIFE AND ACCIDENT INS CO CT 70815 (840) 943, 827.6 14, 950, 730, 841 8, 373, 651, 433 6, 577, 079, 408 92, 617, 891 DILL HARTFORD LIFE AND ANCIDENT INS CO CT 7153 (840) 943, 827.6 143, 960, 720.8 143, 666, 772, 099, 482, 579, 104 48, 754, 931 DILL VA VL HARTFORD LIFE AND ANNUITY INS CO CT 7153 (840) 722, 1866 97, 742, 044 55, 992, 17 43, 748, 847 0 CLIMT PI HARTFORD DERGENS CO CT 11462 (860) 722, 1866 1340, 558, 826 665, 915, 604 664, 641, 222 644, 642, 03, 996 33, 401, 527 CW DIMT PI SU VE HARTFORD UNDERWRITERS INS CO CT 3146 8640, 722, 1866 1340, 558, 826 655, 915, 604 664, 641, 203, 996 33, 401, 527	HARRIS LIFE INS CO	AZ		(480) 951-4900	Fi	nancial Informatic	n Not Available	†	UR
HARTFORD FIRE INS CO CT 19682 (840) 547-5000 25.075.745.594 11.116.889.543 13.968.857.051 16.299.335 CW DIMT PI SU VE HARTFORD INS CO OF THE MIDWEST IN 37478 (840) 547.5000 422.690.728 113.097.916 399.592.12 43.524.168 CW PI VE HARTFORD LIFE AND ACCIDENT INS CO CT 7851 (840) 954.75000 73.626.271.220 95.64.382.116 40.62.537.104 48.754.931 DI LI VA VL HARTFORD LIFE AND ANNUITY INS CO CT 7153 (840) 547.5000 14.306.877.009 58.31.525.987 33.26.143 DI LI VA VL HARTFORD LIFE INS CO CT 18072 (840) 52.9855 14.900.298.076 143.068.772.09 58.31.525.987 33.26.143 DI LI VA VL HARTFORD STEAM BOILER INSPECTION AND INS CO CT 11452 (840) 72.1866 13.405.55.826 685.915.644 64.200.3995 33.401.527 CW DI MT PI SU VE HARTFORD UNDERWRITERS INS CO CT 11452 (840) 72.1966 13.405.55.826 685.915.644 64.200.3995 33.401.527 CW DI MT PI SU VE HAULERS INS CO	HARTFORD ACCIDENT AND INDEMNITY CO	CT	22357	(860) 547-5000	10,744,489,681	7,561,533,222	3,182,956,459	7,427,350	CW DI MT PI SU VE
HARTFORD INS CO OF THE MIDWEST IN 37478 (840) 547-500 42.2690.728 113.097.916 39.592.812 43.524.168 CW PIVE HARTFORD LIFE AND ACCIDENT INS CO CI 70815 (840) 943-8216 14.950.730.841 8.373.651.433 6.577.079.408 92.617.891 DLI HARTFORD LIFE AND ANNUITY INS CO CI 71153 (840) 525-8555 148.900.298.076 143.068.772.099 5.831.525.987 33.236.143 DLI LIVA VL HARTFORD LIFE INS CO CI 11452 (840) 722-1866 97.742.044 53.993.217 43.748.847 0 CI MT PI HARTFORD STEAM BOILER INSPECTION AND INS CO CI 11452 (840) 722-1866 1.340.556.826 665.915.604 654.641.222 484.474 CI MT PI VE HARTFORD UNDERWRITERS INS CO CI 11452 (840) 722-1866 1.340.556.826 665.915.604 654.641.222 484.474 CI MT PI VE HALLERS INS CO, INC. TN 31550 (931) 81-5466 58.955.914 19.471.114 39.484.500 0 CI MT PI VE HELIFE INS CO IA 6	HARTFORD CASUALTY INS CO	IN	29424	(860) 547-5000	2,215,649,544	1,244,003,437	971,646,107	34,674,743	CW DI MT PI SU VE
HARTFORD LIFE AND ACCIDENT INS CO CT 70815 (840) 843-8216 14.950.730.841 8.373.651.433 6.577.079.408 92,617.891 DILL HARTFORD LIFE AND ANNUITY INS CO CT 71153 (840) 547-5000 73.626.921.20 69.564.382.116 4.062.539.104 48.754.931 DILLI VA VL HARTFORD LIFE AND ANNUITY INS CO CT 8807 22.1866 97.742.064 53.993.217 43.748.847 0 CIMT PL HARTFORD STEAM BOILER INSPECTION AND I C OF CT, THE CT 29800 (840) 722-1866 13.40.556.826 685.915.604 654.41.222 484.474 CIMT PL HARTFORD UNDERWRITERS INS CO CT 30104 (860) 747-5000 15.46.527.084 904.523.088 642.03.995 33.401.527 CW DIM TP IS U VE HAULERS INS CO, INC. TN 31550 (93) 381-5406 58.955.914 19.471.144 39.484.500 0 CIMT PLVE HBI LIFE INS CO AZ 82386 (622) 254-5866 2.166.032 118.462 2.049.570 0 LR HAULERS INS CO, INC. AZ 82368 (623) 254-586	HARTFORD FIRE INS CO	CT	19682	(860) 547-5000	25,075,746,594	11,116,889,543	13,958,857,051	16,299,335	CW DI MT PI SU VE
HARTFORD LIFE AND ANNUITY INS CO CT 71153 (860) 547-5000 73,826,921,220 69,564,382,116 4,062,539,104 48,754,931 DILI VA VL HARTFORD LIFE INS CO CT 88072 (860) 547-5000 143,068,772,089 5,331,525,987 33,226,143 DILI VA VL HARTFORD STEAM BOILER INSPECTION AND I C OF CT, THE CT 29890 (860) 722-1866 1,340,556,826 685,915,604 664,441,222 484,474 CI MT PI HARTFORD UNDERWRITERS INS CO CT 11452 (860) 722-1866 1,340,556,826 685,915,604 664,441,222 484,474 CI MT PI VE HARTFORD UNDERWRITERS INS CO CT 3104 (860) 547-5000 1,546,527,084 904,523,088 642,003,995 33,01,527 CW DIMT PI SU VE HAULERS INS CO, INC. TN 31550 (931) 381-5406 58,955,914 19,471,414 39,445,500 0 CI MT PI VE HBI LIFE INS CO A2 8236 (602) 254-586. 2,168,032 211,997,141 39,403,509 0 LIR HCC INS CO IA 3671 Name changed 3/19	HARTFORD INS CO OF THE MIDWEST	IN	37478	(860) 547-5000	422,690,728	113,097,916	309,592,812	43,524,168	CW PI VE
HARTFORD LIFE INS CO CT 88072 (860) 525-8555 148,900,298.076 143,068,772,089 5,831,525,987 33,236,143 DILLIVA VL HARTFORD STEAM BOILER INSPECTION AND I C OF CT, THE CT 29890 (860) 722-1866 97,742,064 53,993,217 43,748,847 0 CI IMT PI HARTFORD STEAM BOILER INSPECTION AND I S CO CT 11452 (860) 722-1866 1,340,556,826 686,915,604 654,641,222 484,474 CI MT PI VE HARTFORD STEAM BOILER INSPECTION AND INS CO CT 30104 (860) 547-5000 1,546,527,084 904,523,088 642,003,995 33,401,527 CW DIMT PI SU VE HAULERS INS CO, INC. TN 31550 (931) 381-5406 58,955,914 19,471,414 39,484,500 0 CI MT PI VE HBI LIFE INS CO AZ 8236 (602) 254-5866 2,168,032 118,462 2,049,570 0 LR HCC INS CO IA 36781 Name changed 3/19/10, now known as JOHN DEERE INS CO INS CO IN 9211 (713) 996-1200 608,334,420 217,997,143 390,337,277	HARTFORD LIFE AND ACCIDENT INS CO	CT	70815	(860) 843-8216	14,950,730,841	8,373,651,433	6,577,079,408	92,617,891	DI LI
HARTFORD STEAM BOILER INSPECTION AND I C OF CT, THE CT 29890 (860) 722-1866 97,742,064 53,993,217 43,748,847 0 CI MT PI HARTFORD STEAM BOILER INSPECTION AND INS CO CT 11452 (860) 722-1866 1,340,556,826 6685,915,604 654,641,222 484,474 CI MT PI VE HARTFORD UNDERWRITERS INS CO CT 31010 (860) 547-5000 1,546,527,084 904,523,088 642,003,995 33,401,527 CW DI MT PI SU VE HAULERS INS CO, INC. TN 31550 (931) 381-5406 58,955,914 19,471,414 39,484,500 0 CI MT PI VE HBI LIFE INS CO AZ 82368 (602) 254-5866 2,168,032 118,462 2,049,570 0 LR HCC INS CO IA 36781 Name changed 3/19/10, now known as JOHN DEERE INS CO INS CO IR 36781 Name changed 3/19/10, now known as JOHN DEERE INS CO IL DI MT PI SU VE HCC INS SERVICES CO IL 76811 (312) 653-6000 157,080,527 58,740,468 98,340,059 0 IL III H PI SU VE HEALTH CARE CASUALTY RRG, INC	HARTFORD LIFE AND ANNUITY INS CO	CT	71153	(860) 547-5000	73,626,921,220	69,564,382,116	4,062,539,104	48,754,931	DI LI VA VL
HARTFORD STEAM BOILER INSPECTION AND INS CO CT 11452 (860) 722-1866 1,340,556,826 665,915,604 654,641,222 484,474 CI MT PLVE HARTFORD UNDERWRITERS INS CO CT 30104 (860) 547-5000 1,546,527,084 904,523,088 642,003,995 33,401,527 CW DI MT PLVE HAULERS INS CO, INC. TN 31550 (931) 381-5406 588,955,914 19,471,414 39,484,500 0 CI MT PLVE HBI LIFE INS CO AZ 82368 (602) 254-5866 2,168,032 118,462 2,049,570 0 LR HCC INS CO IA 36781 Name changed 3/19/10, now known as JOHN DEERE INS CO V	HARTFORD LIFE INS CO	CT	88072	(860) 525-8555	148,900,298,076	143,068,772,089	5,831,525,987	33,236,143	DI LI VA VL
HARTFORD UNDERWRITERS INS COCT30104(860) 547-50001,546,527,084904,523,088642,003,99533,401,527CW DI MT PI SU VEHAULERS INS CO, INC.TN31550(931) 381-540658,955,91419,471,41439,484,5000CI MT PI SU VEHBI LIFE INS COAZ82368(602) 254-58662,168,032118,4622,049,5700LRHCC INS COIA36781Name changed 3/19/10, now known as JOHN DEERE INS COVVVVHCC LIFE INS COIN92711(713) 996-1200608,334,420217,997,143390,337,2779,080,403OI LIHCSC INS SERVICES COIL78611(312) 653-6000157,080,52758,740,46898,340,0590OI LIHEALTH CARE CASUALTY RRG, INC.DC12236(773) 864-828041,862,22140,366,1661,496,0550CI I MT PI SU VEHEALTH CARE SERVICE CORP., A MUTUAL LEGAL RESERVE CO.IL7647(312) 653-600012,718,574,3914,925,038,0077,793,536,3834,187,541OI LIHEALTH NET LIFE INS COCA66111(818) 676-8256680,510,059266,019,860414,490,199207,001,478OI LIHEALTH NET CORP., A MUTUAL LEGAL RESERVE CO.IL7640162,771,27080,306,03482,465,236686,299,275HCHEALTH NET OF ARIZONA, INC.AZ95206(602) 794-1400162,771,27080,306,03482,465,236686,299,275HCHEALTH MEAT OF ARIZONA, INC.AZ95206 <td< td=""><td>HARTFORD STEAM BOILER INSPECTION AND I C OF CT, THE</td><td>CT</td><td>29890</td><td>(860) 722-1866</td><td>97,742,064</td><td>53,993,217</td><td>43,748,847</td><td>0</td><td>CI MT PI</td></td<>	HARTFORD STEAM BOILER INSPECTION AND I C OF CT, THE	CT	29890	(860) 722-1866	97,742,064	53,993,217	43,748,847	0	CI MT PI
HAULERS INS CO, INC. TN 31550 (931) 381-5406 58,955,914 19,471,414 39,484,500 0 CIMT PLVE HBI LIFE INS CO AZ 82368 (602) 254-5866 2,168,032 118,462 2.049,570 0 LR HCC INS CO IA 36781 Name changed 3/19/10, now known as JOHN DEERE INS CO V	HARTFORD STEAM BOILER INSPECTION AND INS CO	CT	11452	(860) 722-1866	1,340,556,826	685,915,604	654,641,222	484,474	CI MT PI VE
HBILIFE INS CO AZ 82368 6(02) 254-5866 2,168,032 118,462 2,049,570 0 LR HCC INS CO IA 36781 Name changed 3/19/10, now known as JOHN DEERE INS CO HCC LIFE INS CO IN 92711 (713) 996-1200 608,334,420 217,997,143 390,337,277 9,080,403 DI LI HCS INS SERVICES CO IN 92711 (713) 996-1200 608,334,420 217,997,143 390,337,277 9,080,403 DI LI HD-GERLING AMERICA INS CO IL 78611 (312) 653-6000 157,080,527 58,740,468 98,340,059 0 DI LI HEALTH CARE CASUALTY RRG, INC. DC 12236 (773) 864-8280 41,862,221 40,366,166 1,496,055 0 CI DI MT PI SU VE HEALTH CARE SERVICE CORP., A MUTUAL LEGAL RESERVE CO. IL 70670 (312) 653-6000 12,718,574,391 4,925,038,007 7,793,536,383 4,187,541 DI HEALTH NET UF EINS CO CA 6411 (818) 676-8256 680,510,059 266,019,860 414,490,199 207,001,478 DI II HEALTH CARE SERVICE CORP., A MUTUAL LEGAL RESERVE CO. L 70670 </td <td>HARTFORD UNDERWRITERS INS CO</td> <td>CT</td> <td>30104</td> <td>(860) 547-5000</td> <td>1,546,527,084</td> <td>904,523,088</td> <td>642,003,995</td> <td>33,401,527</td> <td>CW DI MT PI SU VE</td>	HARTFORD UNDERWRITERS INS CO	CT	30104	(860) 547-5000	1,546,527,084	904,523,088	642,003,995	33,401,527	CW DI MT PI SU VE
HCC INS CO IA 36781 Name changed 3/19/10, now known as JOHN DEERE INS CO HCC LIFE INS CO IN 92711 (713) 996-1200 608,334,420 217,997,143 390,337,277 9,080,403 DI LI HCSC INS SERVICES CO IL 78611 (312) 653-6000 157,080,527 58,740,468 98,340,059 0 DI LI HDI-GERLING AMERICA INS CO IL 41343 (312) 580-1900 223,482,769 116,623,445 106,859,327 431,794 CI DI MT PI SU VE HEALTH CARE CASUALTY RRG, INC. DC 12236 (773) 864-8280 41,862,221 40,366,166 1,496,055 0 CI HEALTH CARE INDUSTRY LIABILITY RECIPROCAL INS CO, RRG DC 11832 (734) 996-2700 154,307,271 146,823,351 7,483,920 71,875 CI HEALTH CARE SERVICE CORP., A MUTUAL LEGAL RESERVE CO. IL 70670 (312) 653-6000 12,718,574,391 4,925,038,007 7,793,536,383 4,187,541 DI HEALTH NET UIFE INS CO CA 66141 (818) 676-8256 680,510,059 266,019,860 414,490,199 207,01,478 DI LI HEALTH NET OF ARIZONA, INC. AZ	HAULERS INS CO, INC.	TN	31550	(931) 381-5406	58,955,914	19,471,414	39,484,500	0	CI MT PI VE
HCC LIFE INS CO IN 92711 (713) 996-1200 608,334,420 217,997,143 390,337,277 9,080,403 DI LI HCSC INS SERVICES CO IL 78611 (312) 653-6000 157,080,527 58,740,468 98,340,059 0 DI LI HDI-GERLING AMERICA INS CO IL 41343 (312) 580-1900 223,482,769 116,623,445 106,859,327 431,794 CI DI MT PI SU VE HEALTH CARE CASUALTY RRG, INC. DC 12236 (773) 864-8280 41,862,221 40,366,166 1,496,055 0 CI HEALTH CARE INDUSTRY LIABILITY RECIPROCAL INS CO, RRG DC 11832 (734) 996-2700 154,307,271 146,823,351 7,483,920 71,875 CI HEALTH CARE SERVICE CORP., A MUTUAL LEGAL RESERVE CO. IL 70670 (312) 653-6000 12,718,574,391 4,925,038,007 7,793,536,383 4,187,541 DI HEALTH NET LIFE INS CO CA 66141 (818) 676-8256 680,510,059 266,019,860 414,490,199 207,001,478 DI LI HEALTH NET OF ARIZONA, INC. AZ 95206 (602) 794-1400 162,771,270 80,306,034 82,465,236 686,2	HBI LIFE INS CO	AZ	82368	(602) 254-5866	2,168,032	118,462	2,049,570	0	LR
HCSC INS SERVICES CO IL 78611 (312) 653-6000 157,080,527 58,740,468 98,340,059 0 DI LI HDI-GERLING AMERICA INS CO IL 41343 (312) 580-1900 223,482,769 116,623,445 106,859,327 431,794 CI DI MT PI SU VE HEALTH CARE CASUALTY RRG, INC. DC 12236 (773) 864-8280 41,862,221 40,366,166 1,496,055 0 CI HEALTH CARE INDUSTRY LIABILITY RECIPROCAL INS CO, RRG DC 11832 (734) 996-2700 154,307,271 146,823,351 7,483,920 71,875 CI HEALTH CARE SERVICE CORP., A MUTUAL LEGAL RESERVE CO. IL 70670 (312) 653-6000 12,718,574,391 4,925,038,007 7,793,536,383 4,187,541 DI HEALTH NET LIFE INS CO CA 66141 (818) 676-8256 680,510,059 266,019,860 414,490,199 207,001,478 DI LI HEALTH NET OF ARIZONA, INC. AZ 95206 602) 794-1400 162,771,270 80,306,034 82,465,236 686,299,275 HC HEALTH CARE CAPTIVE INS CO AZ ···· (602) 427-3200 Financial Information Not Available CP	HCC INS CO	IA	36781	Name changed	d 3/19/10, now kno	own as JOHN DE	ERE INS CO		
HDI-GERLING AMERICA INS CO IL 41343 (312) 580-1900 223,482,769 116,623,445 106,859,327 431,794 CI DI MT PI SU VE HEALTH CARE CASUALTY RRG, INC. DC 12236 (773) 864-8280 41,862,221 40,366,166 1,496,055 0 CI HEALTH CARE INDUSTRY LIABILITY RECIPROCAL INS CO, RRG DC 11832 (734) 996-2700 154,307,271 146,823,351 7,483,920 71,875 CI HEALTH CARE SERVICE CORP., A MUTUAL LEGAL RESERVE CO. IL 70670 (312) 653-6000 12,718,574,391 4,925,038,007 7,793,536,383 4,187,541 DI HEALTH NET LIFE INS CO CA 66141 (818) 676-8256 680,510,059 266,019,860 414,490,199 207,001,478 DI LI HEALTH NET OF ARIZONA, INC. AZ 95206 (602) 794-1400 162,771,270 80,306,034 82,465,236 686,299,275 HC HEALTHCARE CAPTIVE INS CO AZ (602) 427-3200 Financial Information Not Available CP HEALTHCARE SINS CO OK 92908 (817) 255-3100 8,952,363 34,387 8,917,976 0 DI LI <td>HCC LIFE INS CO</td> <td>IN</td> <td>92711</td> <td>(713) 996-1200</td> <td>608,334,420</td> <td>217,997,143</td> <td>390,337,277</td> <td>9,080,403</td> <td>DI LI</td>	HCC LIFE INS CO	IN	92711	(713) 996-1200	608,334,420	217,997,143	390,337,277	9,080,403	DI LI
HEALTH CARE CASUALTY RRG, INC. DC 12236 (773) 864-8280 41,862,221 40,366,166 1,496,055 0 CI HEALTH CARE INDUSTRY LIABILITY RECIPROCAL INS CO, RRG DC 11832 (734) 996-2700 154,307,271 146,823,351 7,483,920 71,875 CI HEALTH CARE SERVICE CORP., A MUTUAL LEGAL RESERVE CO. IL 70670 (312) 653-6000 12,718,574,391 4,925,038,007 7,793,536,383 4,187,541 DI HEALTH NET LIFE INS CO CA 66141 (818) 676-8256 680,510,059 266,019,860 414,490,199 207,001,478 DI LI HEALTH NET OF ARIZONA, INC. AZ 95206 (602) 794-1400 162,771,270 80,306,034 82,465,236 686,299,275 HC HEALTHCARE CAPTIVE INS CO AZ (602) 427-3200 Financial Information Not Available CP HEALTHMARKETS INS CO OK 92908 (817) 255-3100 8,952,363 34,387 8,917,976 0 DI LI	HCSC INS SERVICES CO	IL	78611	(312) 653-6000	157,080,527	58,740,468	98,340,059	0	DI LI
HEALTH CARE INDUSTRY LIABILITY RECIPROCAL INS CO, RRG DC 11832 (734) 996-2700 154,307,271 146,823,351 7,483,920 71,875 CI HEALTH CARE SERVICE CORP., A MUTUAL LEGAL RESERVE CO. IL 70670 (312) 653-6000 12,718,574,391 4,925,038,007 7,793,536,383 4,187,541 DI HEALTH NET LIFE INS CO CA 66141 (818) 676-8256 680,510,059 266,019,860 414,490,199 207,001,478 DI LI HEALTH NET OF ARIZONA, INC. AZ 95206 (602) 794-1400 162,771,270 80,306,034 82,465,236 686,299,275 HC HEALTHCARE CAPTIVE INS CO AZ (602) 427-3200 Financial Information Not Available CP HEALTHMARKETS INS CO OK 92908 (817) 255-3100 8,952,363 34,387 8,917,976 0 DI LI	HDI-GERLING AMERICA INS CO	IL	41343	(312) 580-1900	223,482,769	116,623,445	106,859,327	431,794	CI DI MT PI SU VE
HEALTH CARE SERVICE CORP., A MUTUAL LEGAL RESERVE CO. IL 70670 (312) 653-6000 12,718,574,391 4,925,038,007 7,793,536,383 4,187,541 DI HEALTH NET LIFE INS CO CA 66141 (818) 676-8256 680,510,059 266,019,860 414,490,199 207,001,478 DI LI HEALTH NET OF ARIZONA, INC. AZ 95206 (602) 794-1400 162,771,270 80,306,034 82,465,236 686,299,275 HC HEALTHCARE CAPTIVE INS CO AZ (602) 427-3200 Financial Information Not Available CP HEALTHMARKETS INS CO OK 92908 (817) 255-3100 8,952,363 34,387 8,917,976 0 DI LI	HEALTH CARE CASUALTY RRG, INC.	DC	12236	(773) 864-8280	41,862,221	40,366,166	1,496,055	0	CI
HEALTH NET LIFE INS CO CA 66141 (818) 676-8256 680.510.059 266.019.860 414.490.199 207.001,478 DI Li HEALTH NET OF ARIZONA, INC. AZ 95206 (602) 794-1400 162,771,270 80.306,034 82,465,236 686,299,275 HC HEALTH CARE CAPTIVE INS CO AZ (602) 427-3200 Financial Information Not Available CP HEALTHMARKETS INS CO OK 92908 (817) 255-3100 8,952,363 34,387 8,917,976 0 DI LI	HEALTH CARE INDUSTRY LIABILITY RECIPROCAL INS CO, RRG	DC	11832	(734) 996-2700	154,307,271	146,823,351	7,483,920	71,875	CI
HEALTH NET OF ARIZONA, INC. AZ 95206 (602) 794-1400 162,771,270 80,306,034 82,465,236 686,299,275 HC HEALTH CARE CAPTIVE INS CO AZ ···· (602) 427-3200 Financial Information Not Available CP HEALTHMARKETS INS CO OK 92908 (817) 255-3100 8,952,363 34,387 8,917,976 0 DI Li	HEALTH CARE SERVICE CORP., A MUTUAL LEGAL RESERVE CO	D. IL	70670	(312) 653-6000	12,718,574,391	4,925,038,007	7,793,536,383	4,187,541	DI
HEALTHCARE CAPTIVE INS CO AZ (602) 427-3200 Financial Information Not Available CP HEALTHMARKETS INS CO OK 92908 (817) 255-3100 8,952,363 34,387 8,917,976 0 DI LI	HEALTH NET LIFE INS CO	CA	66141	(818) 676-8256	680,510,059	266,019,860	414,490,199	207,001,478	DI LI
HEALTHMARKETS INS CO OK 92908 (817) 255-3100 8,952,363 34,387 8,917,976 O DI LI	HEALTH NET OF ARIZONA, INC.	AZ	95206	(602) 794-1400	162,771,270	80,306,034	82,465,236	686,299,275	HC
	HEALTHCARE CAPTIVE INS CO	AZ		(602) 427-3200	F	inancial Informati	on Not Available	:	CP
HEALTHSPRING LIFE & HEALTH INS CO, INC. TX 12902 (615) 291-7000 265,076,775 124,010,442 141,066,333 462,265 DI	HEALTHMARKETS INS CO	OK	92908	(817) 255-3100	8,952,363	34,387	8,917,976	0	DI LI
	HEALTHSPRING LIFE & HEALTH INS CO, INC.	TX	12902	(615) 291-7000	265,076,775	124,010,442	141,066,333	462,265	DI

Company Names: Authorized Lines:

 CO = COMPANY
 CORP = CORPORATION
 INS = INSURANCE
 RRG = RISK RETENTION GROUP

 CE = CERTIFICATE OF EXEMPTION (WITH LINES OF AUTHORITY)
 CI = CASUALTY
 CP = CAPTIVE INSURER
 CW = CASUALTY WITH WORKERS' COMPENSATION
 DI = DISABILITY
 DS = DENTAL SERVICE

 HC = HEALTH CARE SERVICES ORGANIZATION
 HS = HOSPITAL SERVICE
 LC = LIFE CARE PROVIDER
 LP = LIFE CARE PROVIDER PROVISIONAL PERMIT

 LI = LIFE
 LR = LIFE AND DISABILITY REINSURANCE
 MG = MORTGAGE GUARANTY
 MR = MECHANICAL REIMBURSEMENT REINSURANCE
 MS = MEDICAL SERVICE

 MT = MARINE AND TRANSPORTATION OS = OPTOMETRIC SERVICE
 PD = PREPAID DENTAL PLAN
 PI = PROPERTY
 PL = PREPAID LEGAL

 RG = DOMESTIC RISK RETENTION GROUP
 SU = SURETY
 TI = TITLE
 UR = UNAFFILIATED CREDIT LIFE AND DISABILITY REINSURANCE
 VA = VARIABLE ANNUITY

 VE = VEHICLE
 VL = VARIABLE LIFE
 UR = UNAFFILIATED CREDIT LIFE AND DISABILITY REINSURANCE
 VA = VARIABLE ANNUITY

Financial information is as of 12/31/2010 unless alternative fiscal year end is indicated. † Fiscal year financial information due August 1 or November 1, 2011 pursuant to A.R.S. § 20-1083. ‡ Financial information was not required during this period or is not available due to regulatory action or notification of merger or withdrawal.

INSURERS AUTH				DECEMBER	, ,	,		
NAME	DOMICILE	NAIC #	TELEPHONE	ASSETS	LIABILITIES	CAPITAL & SURPLUS	ARIZONA PREMIUMS	AUTHORIZED LINES
HEARTLAND INS CO OF AMERICA	IL	42870	(505) 243-5444	Fir	nancial Informatio	n Not Available :	ŧ	SUSPENDED
HEARTLAND NATIONAL LIFE INS CO	IN	66214	(816) 478-0120	6,289,270	2,453,906	3,835,364	145	DI LI
HERITAGE CASUALTY INS CO	IL	32077	(847) 605-3000	82,097,207	15,583,247	66,513,960	0	CI DI MT PI SU VE
HERITAGE INDEMNITY CO	CA	39527	(308) 987-5500	199,192,479	114,526,029	84,666,450	724,337	CI MT PI VE
HERITAGE LIFE INS CO	AZ	64394	(877) 898-9494	9,075,793	1,050,298	8,025,495	0	DI LI
HERITAGE UNION LIFE INS CO	AZ	62421	(804) 212-2818	6,448,226	199,745	6,248,481	114,142	DI LI
HIGHLANDS INS CO	TX	22489	(609) 896-1921	Fir	nancial Informatio	n Not Available :	ŧ	REHABILITATION
HILLSTAR INS CO	IN	10068	(205) 870-4000	7,061,305	952,320	6,108,985	(2,622)	CI PI VE
HISCOX INS CO INC.	IL	10200	(312) 380-5555	67,630,365	12,545,323	55,085,042	341,006	CI DI MT PI SU VE
HITCHCO REINSURANCE CO	AZ		(931) 484-8411	Fir	nancial Informatio	n Not Available	t	UR
HM HEALTH INS CO	PA	71768	(412) 544-8190	179,785,868	113,230,572	66,555,296	0	DI LI
HM LIFE INS CO	PA	93440	(800) 328-5433	415,173,191	226,015,069	189,158,122	7,949,129	DI LI
HNC REINSURANCE CO	AZ		(602) 254-5866	Fir	nancial Informatio	n Not Available	t	UR
HOLYOKE MUTUAL INS CO IN SALEM	MA	14206	(978) 744-6123	200,321,761	112,993,982	87,327,779	83,261	CI MT PI SU VE
HOME CONSTRUCTION INS CO, A RRG	NV	11950	(202) 471-5944	6,033,530	4,011,570	2,021,960	0	CI
HOMEOWNERS OF AMERICA INS CO	TX	12536	(972) 607-4241	10,502,131	6,393,637	4,108,494	0	CI MT PI VE
HOMESITE INDEMNITY CO	KS	20419	(617) 832-1300	81,412,087	59,151,232	22,260,855	10,797,666	CI MT PI SU VE
HOMESITE INS CO	CT	17221	(617) 832-1300	170,249,284	120,703,011	49,546,273	0	CW DI MT PI SU VE
HOMESTEADERS LIFE CO	IA	64505	(515) 288-7481	1,937,096,043	1,830,655,449	106,440,594	1,212,027	DI LI
HORACE MANN INS CO	IL	22578	(217) 789-2500	370,753,622	215,885,564	154,868,058	1,008,454	CI MT PI VE
HORACE MANN LIFE INS CO	IL	64513	(217) 789-2500	5,554,461,199	5,231,598,338	322,862,861	10,424,150	DI LI VA
HORACE MANN PROPERTY & CASUALTY INS CO	IL	22756	(217) 789-2500	220,873,658	129,764,827	91,108,831	3,474,893	CI PI VE
HOSPITALITY INS SOLUTIONS, INC.	AZ		(602) 952-9532	Fi	nancial Informati	on Not Available		CP
HOUSEHOLD LIFE INS CO	MI	93777	(908) 203-2640	769,222,180	387,092,921	382,129,259	1,872,136	DI LI
HOUSEHOLD LIFE INS CO OF ARIZONA	AZ	64360	(908) 203-2620	821,429,685	761,457,148	59,972,537	0	LR
HOUSING AUTHORITY PROPERTY INS, A MUTUAL CO	VT	10069	(203) 272-8220	163,620,301	55,284,346	108,335,955	207,688	CI MT PI SU VE
HOUSING AUTHORITY RRG, INC.	VT	26797	(203) 272-8220	297,850,915	141,671,031	156,179,884	127,939	CI
HOUSING ENTERPRISE INS CO, INC.	VT	11206	(203) 272-8220	42,669,416	17,174,784	25,494,632	11,978	CI MT PI VE
HOUSTON GENERAL INS CO	TX	38849	(781) 332-7000	32,994,072	15,650,122	17,343,950	0	CW MT PI SU VE
HOUSTON GENERAL INS EXCHANGE	TX	11988	(617) 725-6000	25,200,143	4,788,008	20,412,135	755,606	CI DI MT PI VE
HSBC INS CO OF DELAWARE	DE	28657	(800) 443-7187	219,235,921	15,720,813	203,515,108	330	CI DI MT PI
HUDSON INS CO	DE	25054	(212) 978-2800	667,930,697	297,026,685	370,904,012	3,539,931	CI DI MT PI SU VE
HUMANA HEALTH PLAN, INC.	KY	95885	(502) 580-2052	509,907,987	229,026,143	280,881,844	194,255,303	HC
HUMANA INS CO	WI	73288	(502) 580-1000	4,864,669,884	2,258,103,827	2,606,566,057	355,436,543	DI LI
HUMANADENTAL INS CO	WI	70580	(502) 580-1000	102,033,952	39,356,317	62,677,635	8,964,613	DI LI
HUNTINGTON CAPTIVE INS CO	AZ		(602) 200-6900	Fi	inancial Informati	on Not Available		СР
HUNTINGTON NATIONAL LIFE INS CO, THE	AZ	92150	(602) 200-6900	11,072,414	1,088,556	9,983,856	0	LR
IA AMERICAN LIFE INS CO	GA	91693	(480) 473-5546	171,851,033	98,268,693	73,582,341	17,719	DI LI
ICI MUTUAL INS CO, A RRG	VT	11268	(802) 860-1958	303,134,831	102,950,801	200,184,030	1,409,935	CI

Company Names: Authorized Lines:

 CO = COMPANY
 CORP = CORPORATION
 INS = INSURANCE
 RRG = RISK RETENTION GROUP

 CE = CERTIFICATE OF EXEMPTION (WITH LINES OF AUTHORITY)
 CI = CASUALTY
 CP = CAPTIVE INSURER
 CW = CASUALTY WITH WORKERS' COMPENSATION
 DI = DISABILITY
 DS = DENTAL SERVICE

 HC = HEALTH CARE SERVICES ORGANIZATION
 HS = HOSPITAL SERVICE
 LC = LIFE CARE PROVIDER
 LP = LIFE CARE PROVIDER PROVISIONAL PERMIT

 LI = LIFE
 LR = LIFE AND DISABILITY REINSURANCE
 MG = MORTGAGE GUARANTY
 MR = MECHANICAL REIMBURSEMENT REINSURANCE
 MS = MEDICAL SERVICE

 MT = MARINE AND TRANSPORTATION OS = OPTOMETRIC SERVICE
 PD = PREPAID DENTAL PLAN
 PI = PROPERTY
 PL = PREPAID LEGAL

 RG = DOMESTIC RISK RETENTION GROUP
 SU = SURETY
 TI = TITLE
 UR = UNAFFILIATED CREDIT LIFE AND DISABILITY REINSURANCE
 VA = VARIABLE ANNUITY

 VE = VEHICLE
 VL = VARIABLE LIFE
 UR = UNAFFILIATED CREDIT LIFE AND DISABILITY REINSURANCE
 VA = VARIABLE ANNUITY

Financial information is as of 12/31/2010 unless alternative fiscal year end is indicated. † Fiscal year financial information due August 1 or November 1, 2011 pursuant to A.R.S. § 20-1083. ‡ Financial information was not required during this period or is not available due to regulatory action or notification of merger or withdrawal.

NAME	DOMICILE	NAIC #	TELEPHONE	ASSETS	LIABILITIES	CAPITAL & SURPLUS	ARIZONA PREMIUMS	AUTHORIZED LINES
IDEALIFE INS CO	CT	97764	(203) 352-3000	19,362,114	4,961,636	14,400,478	58,070	DI LI
IDS PROPERTY CASUALTY INS CO	WI	29068	(920) 330-5100	982,620,143	571,277,557	411,342,586	32,493,496	CI DI MT PI VE
ILCO *	TX	63487	(800) 366-6565	741,147,425	699,478,590	41,668,835	246,885	DI LI
ILLINOIS MUTUAL LIFE INS CO	IL	64580	(309) 674-8255	1,211,616,881	1,107,564,857	104,052,024	1,677,445	DI LI
ILLINOIS NATIONAL INS CO.	IL	23817	(212) 770-7000	66,127,136	1,925,543	64,201,593	301,162	CW MT PI VE
IMPERIAL FIRE AND CASUALTY INS CO	LA	44369	(337) 942-5691	89,545,214	57,616,336	31,928,878	839,062	CI PI VE
IMPERIUM INS CO	DE	35408	(212) 702-3700	666,802,976	446,737,308	220,065,668	961,359	CW DI MT PI SU VE
INDEMNITY CO OF CALIFORNIA	CA	25550	(714) 263-3300	23,177,607	6,729,680	16,447,927	80,278	SU
INDEMNITY INS CO OF NORTH AMERICA	PA	43575	(215) 640-1000	394,593,927	251,429,827	143,164,100	(699,109)	CW DI MT PI SU VE
INDEMNITY INS CORP OF DC, RRG	DC	12018	(410) 472-6000	39,567,596	24,656,623	14,910,973	640,106	CI
INDEMNITY NATIONAL INS CO	MS	18468	(865) 934-4360	17,190,491	4,392,732	12,797,759	800	CI MT PI SU VE
INDEPENDENCE AMERICAN INS CO	DE	26581	(212) 355-4141	72,503,156	25,111,077	47,392,079	2,561,626	CI DI PI
INDEPENDENCE LIFE AND ANNUITY CO	RI	64602	(781) 237-6030	126,461,240	67,882,678	58,578,562	0	DI LI VA VL
INDEPENDENCE ONE LIFE INS CO	AZ	89621	(248) 473-3000	2,424,573	2,150	2,422,423	0	LR
INDEPENDENT INNOVATIVE CAPTIVE INS CO, INC.	AZ		(480) 563-2315	Fi	inancial Informati	on Not Available		CP
INDEPENDENT ORDER OF FORESTERS, THE (U.S. BRANCH)	CANADA	58068	(416) 429-3000	3,108,391,895	2,829,918,742	278,473,153	4,561,220	DI LI
INDIANA LUMBERMENS MUTUAL INS CO	IN	14265	(317) 875-3600	98,183,293	65,680,317	32,502,976	156,262	CW MT PI SU VE
INDIVIDUAL ASSURANCE CO, LIFE, HEALTH & ACCIDENT	MO	81779	(913) 432-1451	44,746,383	34,446,175	10,300,208	3,021	DI LI
INDUSTRIAL ALLIANCE PACIFIC I & F SVS INC (U.S. BRANCH)	CANADA	84514	(888) 473-5540	555,765,527	540,072,070	15,693,457	3,299,189	DI LI
INFINITY AUTO INS CO	OH	11738	(972) 501-8300	11,301,849	1,403,502	9,898,347	1,284,352	CI DI MT PI SU VE
INFINITY CASUALTY INS CO	OH	21792	(205) 782-2040	7,937,486	1,088,019	6,849,467	(9)	VE
INFINITY INS CO	IN	22268	(205) 870-4000	1,419,419,432	944,067,715	475,351,717	14,805,418	CI MT PI VE
INFINITY PREMIER INS CO	IN	37001	(205) 870-4000	6,691,001	971,966	5,719,035	58	VE
INFINITY SAFEGUARD INS CO	OH	16802	(205) 870-4000	6,286,137	990,970	5,295,167	263	VE
INFINITY SECURITY INS CO	IN	38873	(205) 870-4000	7,481,976	970,810	6,511,166	(2,570)	CI PI VE
INFINITY SELECT INS CO	IN	20260	(205) 870-4000	6,900,144	971,930	5,928,214	17,487,533	VE
INFINITY SPECIALTY INS CO	OH	31925	(205) 870-4000	8,865,986	972,065	7,893,921	1,627	CI PI VE
INFINITY STANDARD INS CO	IN	12599	(205) 870-4000	8,770,673	980,647	7,790,026	1,982,650	CI MT PI SU VE
ING LIFE INS AND ANNUITY CO	CT	86509	(770) 980-5100	68,943,230,012	67,275,899,622	1,667,330,390	51,173,797	DI LI VA VL
ING USA ANNUITY AND LIFE INS CO	IA	80942	(770) 980-5100	73,377,046,115	71,652,350,258	1,724,695,857	57,386,085	DI LI VA VL
INLAND INS CO	NE	23264	(402) 435-4302	182,926,226	43,853,765	139,072,461	0	SU
INNOVATIVE PHYSICIAN SOLUTIONS, A RRG	AZ	12320	(602) 337-6302	5,120,797	2,748,188	2,372,609	0	RG
INSTIL HEALTH INS CO	SC	12168	(877) 446-7845	84,765,928	30,420,213	54,345,715	0	DI
INSURA PROPERTY AND CASUALTY INS CO	IL	38806	(972) 728-6300	28,181,882	1,135,590	27,046,292	0	CI MT PI SU VE
INSURANCE CO OF ILLINOIS	IL	26700	(617) 357-9500	48,833,587	1,671,338	47,162,249	0	CI DI MT PI SU VE
INSURANCE CO OF NORTH AMERICA	PA	22713	(215) 640-1000	811,425,093	507,688,941	303,736,152	10,462	CW DI MT PI SU VE
INSURANCE CO OF THE STATE OF PENNSYLVANIA, THE	PA	19429	(212) 770-7000	4,641,718,607	2,570,792,115	2,070,926,492	11,390,188	CW DI MT PI SU VE
INSURANCE CO OF THE WEST	CA	27847	(858) 350-2400	869,868,636	494,825,985	375,042,651	934,397	CW MT PI SU VE

Company Names: Authorized Lines:

 CO = COMPANY
 CORP = CORPORATION
 INS = INSURANCE
 RRG = RISK RETENTION GROUP

 CE = CERTIFICATE OF EXEMPTION (WITH LINES OF AUTHORITY)
 CI = CASUALTY
 CP = CAPTIVE INSURER
 CW = CASUALTY WITH WORKERS' COMPENSATION
 DI = DISABILITY
 DS = DENTAL SERVICE

 HC = HEALTH CARE SERVICES ORGANIZATION
 HS = HOSPITAL SERVICE
 LC = LIFE CARE PROVIDER
 LP = LIFE CARE PROVIDER PROVISIONAL PERMIT

 LI = LIFE LAND DISABILITY REINSURANCE
 MG = MORTGAGE GUARANTY
 MR = MECHANICAL REIMBURSEMENT REINSURANCE
 MS = MEDICAL SERVICE

 MT = MARINE AND TRANSPORTATION
 OS = OPTOMETRIC SERVICE
 PD = PREPAID DENTAL PLAN
 PI = PROPERTY
 PL = PREPAID LEGAL

 RG = DOMESTIC RISK RETENTION GROUP
 SU = SURETY
 TI = TITLE
 UR = UNAFFILIATED CREDIT LIFE AND DISABILITY REINSURANCE
 VA = VARIABLE ANNUITY

 VE = VEHICLE
 VL = VARIABLE LIFE
 UR = UNAFFILIATED CREDIT LIFE AND DISABILITY REINSURANCE
 VA = VARIABLE ANNUITY

Financial information is as of 12/31/2010 unless alternative fiscal year end is indicated. † Fiscal year financial information due August 1 or November 1, 2011 pursuant to A.R.S. § 20-1083. ‡ Financial information was not required during this period or is not available due to regulatory action or notification of merger or withdrawal.

NITEGON NATIONAL INS CO NC 2742 979, 790, 790, 790, 790, 790, 790, 790,	INSURERS AUTHORIZED			TELEPHONE	ASSETS	JI, 2010 - (C	CAPITAL & SURPLUS	ARIZONA PREMIUMS	AUTHORIZED LINES
INTERNATIONAL CREDIT OF NOR THI AMERICA REINSURANCE INC NV 31480 (#64) 494-623 2.362.312 464.41 1.197.10 110.461 SUB INTERNATIONAL LEPLITY INS CO NV 4401 64197 64197 62196.4720 22496.468 715.244.826 494.710.62 882.06 GUI IM SUE INTERNATIONAL LEPLITY INS CO MV 4401 64197 6219.647.00 1,70.47 2,841.00 91.72.80 2.644.20 1,70.47 2,841 4,443.76 6.0 GUI IM SUE INVESTORS SCINDATI DIS CO 440 64197 6012.258.47 31.130.00 1,702.47 3.133.708 4.643.73 1,702.40 1,703 GUI IM SUE INVESTORS GROWTH LIPE INS CO 476 46087 602.252.48 508.452.47 31.130.00 19.732.26 10.93 GUI IU 1.004.1004.151.00 17.02 GUI IU 10.93 GUI IU 10.44 4.449.4 4.00 1.01 10.44 4.449.4 4.00 1.01 1.014.1 1.024.1 10.11 1.014.1 1.014.1 1.014.1 1.014.	INTEGON NATIONAL INS CO	NC	29742	(910) 770-2000	254,648,393	187,841,394			CI MT PI VE
INTERNATIONAL FIDE INTY INS CO IN II III SUP OPI 04 4731 SPA4.06 VEX.940.06 SEX.00 SEX.00 INTRAFENOAL LEE INS CO MI IVI0 VEX.953 SEX.00 <	INTEGRITY LIFE INS CO	OH	74780	(513) 629-1800	5,909,710,570	5,380,500,550	529,210,020	8,771,637	DI LI VA
NUMBALERICAL LEFE NS CO NV Add1 All 10, 11, 357, 492 32, 366, 377 21, 36, 369 9, 215, 728 5, 686 OIL LII INTERPID INS CO All 144 944, 999, 4622 29, 382, 59 1, 446, 299 22, 444, 209 C11, 608 CI 11/16 S1, 31, 31, 446 0 CI MIF PSUE INVESTORS CONSOLUTED INS CO H8 8619 713, 59, 490 32, 312, 452 8, 465, 24 7, 446, 40 1, 702, 41 31, 31, 300, 40 18, 399, 398 16, 311 INVESTORS CONVOLUTED INS CO H8 4619, 497, 499, 499, 292, 203 31, 312, 492 8, 465, 40 16, 312, 492 8, 466, 41 47, 398, 401 16, 311 16, 312, 492 16, 313, 492 16, 313, 492 16, 313, 492 16, 311 16, 312, 492 16, 311 16, 313, 493 16, 311 16, 313, 493 16, 311 16, 314 16, 314 16, 314 16, 314 16, 314 16, 314 16, 314 16, 314 16, 314 16, 314 16, 314 16, 314 16, 314 16, 314 16, 314 16, 314 16, 314 16, 314 16, 314	INTERNATIONAL CREDIT OF NORTH AMERICA REINSURANCE INC.	NY	34860	(866) 459-4262	2,862,382	964,943	1,897,439	110,981	SU
INTERPIDINS CO MI Interv (P48) 971-663	INTERNATIONAL FIDELITY INS CO	NJ	11592	(201) 624-7200	229,995,658	135,294,626	94,701,032	883,016	SU
NAMEWENESS NS CO AZ 1718 6721 3.021 1.026.17 3.031 1.98.78 0 CHTP VE NVESTORS CONSOLIDATED INS CO H4 8199 7.139.294045 15.846.294 7.249.A42 1.276 0111 NVESTORS GROWTH LIFE INS CO AZ 8049 802.322.311 33.328.02 18.98.710 0.131 0.01 0.01 NVESTORS GROWTH LIFE INS CO K4 9409 902.322.910 313.190.020 18.98.721 33.33.18 0.10.33 0.01.01 NVESTORS SCORP CO K4 9409 802.922 84.014.43 47.98.440 0 0 111 NVESTORS TITLE INS CO AZ K4 6409 B264433 31.88.29.23 84.011.15 33.28.7.83 10.98.40 0 0 111 RONNENDES Frame/off Information Net Available C 4.99 84.94.292.33 31.88.28.33 11.24.515 23.98.28 60.110 111 1.010.44.14 1.021.14 1.010.14 1.010.14 1.010.14 1.010.14 1.010.14	INTRAMERICA LIFE INS CO	NY	64831	(631) 357-8920	32,856,397	23,640,669	9,215,728	5,406	DI LI
NUMESTORS CONSULTATED INS CO NH 8119 (713) 529-0805 15.864.296 8.615.294 7.249 042 1.276 DLI LI INVESTORS CRONDILLIATED INS CO AZ 8374 (619) 497-079 22.289.033 13.332.492 8.976.071 0 IXR INVESTORS INS CORP DE 6479 (640) 226.223.281 350.652.778 33.170.071 19.033 DEI LI INVESTORS TINS CO NE 6479 (640) 240.6490 212.379.496 20.041.1175 33.287.718 910.333 DEI LI INVESTORS TINS CO AZ	INTREPID INS CO	MI	10749	(248) 991-6632	29,382,529	1,948,299	27,434,230	(21,500)	CI MT PI SU VE
NVESTORS GROWTH LIFE INS CO AZ 6944 (6)1 499 709 22.290,03 13.332,92 8,956,071 0 IR NVESTORS HERITAGE LIFE INS CO KY 6494 (60) 223,224 336,462,778 331,180,00 19,392,740 14.391 IDI LI INVESTORS HERITAGE LIFE INS CO MC 6492 (90) 946,220 156,627,93 56,074,464 47,084,60 0 TI INVESTORS TITLE INS CO AZ - (50) 926,4203 56,074,46 47,084,60 0 TI IOWA MDWEST INS CO AZ - (50) 926,4233 124,037,154 20,406,331 72,390,37 55,758 CIMP IV V CR RONWOOD INS CO FY Enting 013/200 AZ - (60) 42,2323 3382,683 11,243,75 22,822,88 (8,218) DI LI JACKSON NATIONAL LIFE INS CO M 6556 (7),315,500 93,064,292 84,411,1286 4,361,92,700 30,856,365 OI LI VA VL JAMESTOMN INS CO, A RRG SC 15490 (40,71,231 124,347 133,1421 187,776<	INVERNESS INS CO	AZ	12176	(972) 664-7000	1,702,617	3,831	1,698,786	0	CI MT PI VE
NUMENTORS INFORMATION ON OWNERS NUMENTORS INTERTIACE LIFE INS CO KV 64694 923222321 330.542.778 331.150.020 19.392.769 14.891 DLI LI INVESTORS INS CORP DE 6499 900.486.4990 311.799.895 240.411,175 33.382,718 919.333 DLI LI INVESTORS TITLE INS CO AZ	INVESTORS CONSOLIDATED INS CO	NH	85189	(713) 529-0045	15,864,296	8,615,254	7,249,042	1,276	DI LI
INVESTORS INS CORP DE 64797 900 266 4979 313,779,975 280,411,175 31,328,718 91,033 DLI LI INVESTORS TITLE INS CO NC 50349 (P19) 948 2200 105,882,923 56,974,463 47,788,460 0 TH IOWA MDWEST INS CO AZ 44 5646 566,537,154 226,6633 123,930,823 55,758 CLIMP IVE IRONSORDS SPECIALTY INS CO AZ 5446 6640 266,6600 596,537,144 226,463,33 713,930,823 55,758 CLIMP IVE IRONSOND INS CO PY Ending 01/1/2000 AZ 546 6640 492,333 33,825,833 11,243,575 2266,226 66,2149 0111 JAL 567,575 31,550 50,550,550 50,550,550 50,510,530 51,517,583 154,273 31,659 0114 VV JAL JAR 567,567 31,342,112,886 43,172,776 50,650,503 D114 VV JAL JAL S6,500,503 D114 VV JAL JAL S6,500,503 D114 VV JAL JAL S6,500,713,750 50,510,7	INVESTORS GROWTH LIFE INS CO	AZ	85944	(651) 439-7098	22,289,033	13,332,962	8,956,071	0	LR
INVESTORS TITLE INS CO NC 50369 (919) 966-2200 105.862,923 58.074.463 47.788.460 0 TIT IOWA MIDWEST INS CO A2 ···· (513) 284-430 Financial Information Not Available † UR IRONSHORE SPECIALTY INS CO A2 22445 (446) 826-6400 556.337,154 322.403.31 273.938.23 55.788 CIMT PVE IRONSHORE SPECIALTY INS CO FP Ending/013/1201 A2 ··· (602) 427.321 Financial Information Not Available CP JAIL C. LIFE INS CO FR 69696 (57) 429.333 33.825.833 31.425.757 22.582.236 (62.10) DUIL VA VL JACKSON NATIONAL LIFE INS CO M 6506 F1199 (43) 766-2327 7.303.20 5.787.863 1.542.73 37.899 CIVE VL/VL JEFERSON INS CO M 10451 (202) 987.762 1.784.474.34 1.737.160.220 31.314.11 1.877.77 DILLVA VL JEFERSON NATIONAL LIFE INS CO M 64017 6029 87.7026 1.746.474.941 1.737.160.220 31.314.11 1.877.77 <td>INVESTORS HERITAGE LIFE INS CO</td> <td>KY</td> <td>64904</td> <td>(502) 223-2361</td> <td>350,542,778</td> <td>331,150,020</td> <td>19,392,760</td> <td>14,391</td> <td>DI LI</td>	INVESTORS HERITAGE LIFE INS CO	KY	64904	(502) 223-2361	350,542,778	331,150,020	19,392,760	14,391	DI LI
IDAMAMIDUST INS CO AZ ··· (51) 286-430 Financial Information Not Available † UR IRONSHORE SPECIAL TY INS CO AZ 2545 640 826-660 556.337.154 222.406.331 273.490.823 55.58 CI IMT P VE IRONSHORE SPECIAL TY INS CO FY Endrig 010312010 AZ ··· 6021 427.3251 Financial Information Not Available CP JIMLC, LIFE INS CO FR 89756 (74) 429.2333 33.825.833 11.245.75 22.882.258 (8.219) DILI JACKSON NATIONAL LIFE INS CO FM 6505 (73) 315.500 93.805.642.552 97.443.112.88 4.361.927.07 30.86.80.0.60 OI LI VA VL JAMESTONN INS CO RRG SC 11649 (804) 673.719 97.93.0.20 59.108.01 11.842.744 4.564.102 CI DI M TP VE JEFEFERSON INS CO TV 14454 (92) 72.54.756 7.444.441 1.737.766.20 1.341.777 DUIL VA VL JEVELERS MUTUAL INS CO TV 45090 (41) 27.3711 47.242.896 371.706.837 90.720.69 27.065.127 <t< td=""><td>INVESTORS INS CORP</td><td>DE</td><td>64939</td><td>(904) 260-6990</td><td>313,739,895</td><td>280,411,175</td><td>33,328,718</td><td>910,333</td><td>DI LI</td></t<>	INVESTORS INS CORP	DE	64939	(904) 260-6990	313,739,895	280,411,175	33,328,718	910,333	DI LI
IRONSHORE SPECIALTY INS CO AZ 2545 640 256.337,114 262.466.31 273.930.823 55,788 CIMT PIVE IRONWOOD INS CO FY Ending 01312070 AZ	INVESTORS TITLE INS CO	NC	50369	(919) 968-2200	105,862,923	58,074,463	47,788,460	0	TI
IRONWOOD INS CO FY Ending 0131/201 AZ ··· (6/2) Financial Information Not Available CP JIML C. LIFE INS CO FL 8998 (95)4 242333 33.825.83 11.243.575 22.582.268 (82.18) DLI LI JACKSON NATIONAL LIFE INS CO ML 6506 (517) 381.5500 92.805.042.592 89.443.112.886 4.341.979.706 30.8659.636 DLI LVA VL JARESTOWN INS CO, A RRG SC 11589 (48.97 762.227 7.30.3020 5.787.583 1.542.373 37.897 CDI MT PV E JEFFERSON NATIONAL LIFE INS CO YV 1436 (92.07 27.426 2.73.35.901 91.91.31.691 18.842.744 4.566.102 CDI MT PV E JEFFERSON NATIONAL LIFE INS CO YV 14354 (92.07 27.4326 2.73.35.901 91.91.31.691 16.842.749 1.64.707 CLIT PV E JEH INS CO YV 462 ···· (60.21 47.3251 Financial Information Not Available CP JOHN ALERE INS CO WV 4588 (41.07 7.301) 44.242.849 3.87.4200 10.05.89 2.84.67.1	IOWA-MIDWEST INS CO	AZ		(515) 286-4300	Fir	nancial Informatio	n Not Available	†	UR
JMLIC. LIFE INS CO FL 89958 (954) 429-233 33.825,833 11.243.575 22.582,238 (62.18) DITI JACKSON NATIONAL LIFE INS CO MI 65056 (517) 381-550 93.805,942,592 89.443,112.886 4,361,929,706 306,850,636 DITI VA VL JAMESTOWN INS CO, A RAG SC 11589 (43) 766-2227 7,330,30 5,787,563 1,542,737 37.899 CI VE JEFFERSON INS CO NY 11630 (804) 673,7189 27.951,045 9,108,301 18.842,744 4,586,102 CI DI MT PI VE JEFFERSON NATIONAL LIFE INS CO NY 14354 (920) 725-4326 237,335,990 91,131,694 146,204,297 1,674,707 CI MT PI VE JEHELERS MUTUAL INS CO WI 45606 (14) 277-3011 472,428,986 317,706,837 100,720,059 22,665,127 DI LI JOHN ALDEN LIFE INS CO WI 65638 (14) 277-3011 472,428,986 317,706,837 100,720,059 22,665,127 DI LI JOHN ALDEN LIFE INS CO MA 93610 (617) 663.3163	IRONSHORE SPECIALTY INS CO	AZ	25445	(646) 826-6600	556,337,154	282,406,331	273,930,823	55,758	CI MT PI VE
JACKSON NATIONAL LIFE INS CO MI 65056 65171 381-5500 93,805,042,592 94,443,112,886 4,361,929,706 306,850,635 DI LI VA VL JAMESTOWN INS CO, A RRG SC 1159 (843) 766-2327 7,303,320 5,787,583 1,542,737 37,889 CI VE JEFFERSON INS CO NY 11630 (804) 673-7189 22,951,045 9,108,001 18,842,744 4,566,102 CI DI MT PI VE JEFFERSON INATIONAL LIFE INS CO TK 64017 (502) 587,7626 1,768,474,341 1,737,160,220 31,314,121 1,847,776 OILI VA VL JEWELERS MUTUAL INS CO WI 14354 (920) 725,4326 237,335,990 91,131,694 146,204,297 1,614,707 CI MT PI VE JOHN ALDEN LIFE INS CO WI 6508 (141) 277,3011 472,426,896 371,706,837 100,70,099 27,065,127 DI LI VA VL JOHN ALDEN LIFE INS CO MA 93010 (67) 63-3163 7,615,641,218 7,155,75449 461,845,769 558,371 DI LI VA VL JOHN HANCOCK LIFE INS CO MA 93010 <t< td=""><td>IRONWOOD INS CO FY Ending 01/31/201</td><td>0 AZ</td><td></td><td>(602) 427-3251</td><td>Fi</td><td>inancial Information</td><td>on Not Available</td><td>3</td><td>CP</td></t<>	IRONWOOD INS CO FY Ending 01/31/201	0 AZ		(602) 427-3251	Fi	inancial Information	on Not Available	3	CP
JAMESTOWN INS CO, A RRG SC 1158 (843) 764-2327 7.33.0.320 5.787.583 1.142.737 37.89 CLEVE JEFFERSON INS CO NY 1160 (804) 673-7189 27.951.045 9.103.01 18.842.744 4.566.102 CLEDIMT PLVE JEFFERSON NATIONAL LIFE INS CO TX 4007 (502) 587.7626 1.768.474.341 1.737.160.220 31.314.121 1.877.776 DLI LIVA VL JEWELERS MUTUAL INS CO WI 4354 (202) 752-4326 237.335.990 91.131.694 146.204.297 1.614.707 CLIMT PLVE JUH NS CORP AZ ··· (602) 427.3251 Financial Information Not Available CP JOHN ALDEN LIFE INS CO M 4508 (617) 663.3163 7.615.641.218 7.153.795.449 461.845.769 558.371 DLIL VL JOHN HANCOCK LIFE & HEALTH INS CO MA 9361 (617) 663.3163 7.615.641.218 7.153.795.449 461.845.769 558.371 DLIL VL JOHN HANCOCK LIFE INS CO MA 9361 (617) 663.3163 7.615.641.218 7.156.673.777	J.M.I.C. LIFE INS CO	FL	89958	(954) 429-2333	33,825,833	11,243,575	22,582,258	(8,218)	DI LI
JEFFERSON INS CO NY 11630 (804) 673-7199 27.951.045 9,108,301 18.842.744 4,586.102 CI DI MT PI VE JEFFERSON NATIONAL LIFE INS CO TX 64017 (502) 587.7626 1.768.474.341 1.737.160.220 31.314.121 1.877.776 DI LI VA VL JEWELERS MUTUAL INS CO WI 14354 (202) 725-4326 227.335.990 91.131.694 146.204.297 1.674.707 CI MT PI VE JEMELERS MUTUAL INS CO WI 6402 427.3251 Financial Information Not Available CP JOHN ALDEN LIFE INS CO WI 65080 (410) 271.3011 472.426.896 371.706.837 100.720.059 27.065.127 DI LI VL JOHN ALDEN LIFE INS CO MA 93610 (617) 663.3163 7.615.641.218 7.153.795.449 461.845.769 558.371 DI LI VL JOHN HANCOCK LIFE & HEALTH INS CO MA 93610 (617) 7663.313 7.615.641.218 7.153.795.449 461.845.769 569.371 DI LI VL JOHN HANCOCK LIFE & HEALTH INS CO AZ 79995 (602) 206.06400 9.736.223 <	JACKSON NATIONAL LIFE INS CO	MI	65056	(517) 381-5500	93,805,042,592	89,443,112,886	4,361,929,706	306,850,636	DI LI VA VL
JEFFERSON NATIONAL LIFE INS CO TX 64017 (502) 587-7626 1.768,474.341 1.737,160.220 31.314.121 1.877,776 DILI VA VL JEWELESS MUTUAL INS CO WI 14354 (202) 725-4326 237.335,990 91,131,694 146.204.297 1,674,707 CIMT PISU JLH INS CORP AZ (602) 427-3251 Financial Information Not Available CP JOHN ALDEN LIFE INS CO WI 65080 (414) 271-3011 472,426.896 371,706.837 100.720.059 27.065.127 DILI VA VL JOHN ALDEN LIFE INS CO IA 3678 (515) 267.3000 38,473.000 100.055.89 28,467.411 0 CID IP ISU JOHN HANCOCK LIFE & HEALTH INS CO IA 3678 (517) 26.300 34,473.000 100.055.89 28,467.411 0 CID IP ISU JOHN HANCOCK LIFE INS CO (U S A) MI 65838 (617) 65.3163 7.615.641.218 7.153.795.449 461.845.769 586.371 DI LI VA VL JOHN HANCOCK LIFE INS CO (U S A) MI 65838 (637) 570.200 21,463.190.328	JAMESTOWN INS CO, A RRG	SC	11589	(843) 766-2327	7,330,320	5,787,583	1,542,737	37,859	CI VE
JEWELERS MUTUAL INS CO WI 14354 (202) 725-4326 237,335.990 91,131,694 146,204,297 1,674,707 CI NT PISU JLH INS CORP AZ (602) 427-3251 Financial Information Not Available CP JOHN ALDEN LIFE INS CO WI 65680 (414) 271-3011 472,426,896 371,706,837 100,720,059 27,665,127 DI LI JOHN DEERE INS CO IA 36781 (515) 267-3000 38,473,00 10.005,589 28,467,411 0 CI DI PISU JOHN HANCOCK LIFE & HEALTH INS CO IA 36781 (617) 663.3163 7,615,641,218 7,153,795,449 461.845,769 558.371 DI LI VL JOHN HANCOCK LIFE INS CO (U.S.A) MI 6583 (617) 572-6000 214.163,190,328 208,966.516.551 5,176,673,777 280,021.168 DI LI VL JRD IFE INS CO AZ 7999 (602) 200-6900 9,736,253 4,537,999 5,198,255 0 LR KANAWHA INS CO SC 6510 (803) 283,530 1,109,036,432 1,028,030,608 80382,824	JEFFERSON INS CO	NY	11630	(804) 673-7189	27,951,045	9,108,301	18,842,744	4,586,102	CI DI MT PI VE
ILH INS CORP AZ ··· (602) 427-3251 Financial Information Not Available CP JOHN ALDEN LIFE INS CO WI 65080 (414) 271-3011 472.426.896 371.706.837 100.720.099 27.065.127 DILI ILI JOHN ALDEN LIFE INS CO IA 36781 (515) 267-3000 38.473.000 10.005.599 28.467.411 0 CI DI PI SU JOHN HANCOCK LIFE & HEALTH INS CO MA 93610 (617) 663.3163 7.615.611.218 7.153.795.449 461.845.769 558.371 DI LI VL JOHN HANCOCK LIFE & HEALTH INS CO MA 93610 (617) 672.4000 214.163.190.328 208.966.516.551 5.176.673.777 280.021.168 DI LI VL JOHN HANCOCK LIFE & HEALTH INS CO AZ 7995 (602) 200-6900 9.736.253 4.537.999 5.196.673.777 280.021.168 DI LI VA LI JRD LIFE INS CO AZ 7995 (602) 200-6900 9.736.253 4.537.999 5.196.255 0 RE KANAWHA INS CO SC 65110 (803) 283-5300 1.109.036.432 1.208.203.608 8	JEFFERSON NATIONAL LIFE INS CO	ΤX	64017	(502) 587-7626	1,768,474,341	1,737,160,220	31,314,121	1,877,776	DI LI VA VL
JOHN ALDEN LIFE INS CO WI 65080 (414) 271-3011 472,426,896 371,706,837 100,720,059 27,065,127 DLI JOHN ALDEN LIFE INS CO IA 36781 (515) 267-3000 38,473,000 10,005,589 28,467,411 0 CI DI PI SU JOHN MANCOCK LIFE & HEALTH INS CO MA 9301 (617) 663-3163 7,615,641,218 7,153,795,449 461,845,769 558,371 DI LI VA JOHN MANCOCK LIFE INS CO (U.S.A.) MI 6838 (617) 572-600 214,163,190,328 208,965,16551 5,176,673,777 280,021,168 DI LI VA VL JRD LIFE INS CO AZ 7995 (602) 200-6900 9,736,253 4,537,999 5,198,255 0 LR KANAWHA INS CO SC 6510 (803) 283-5300 1,109,036,432 1028,203,608 80,832,824 2,755,811 DI LI VA VL KANASAS GITY LIFE INS CO KS 15962 (785) 228-0000 161,936,249 21,264,965 140,671,285 7,375 CI SU KELLEY LIFE INS CO AZ ' (480) 607-1602 Financial I	JEWELERS MUTUAL INS CO	WI	14354	(920) 725-4326	237,335,990	91,131,694	146,204,297	1,674,707	CI MT PI SU
JOHN DEERE INS CO IA 36781 (515) 267-3000 38,473,000 10.005,589 28,467,411 0 CI DI PI SU JOHN DEERE INS CO MA 93610 (617) 663-3163 7,615,641,218 7,153,795,449 461,845,769 558,371 DI LI VA JOHN HANCOCK LIFE INS CO (U.S.A.) MI 6583 (617) 572-6000 214,163,190,328 208,986,516,551 5,176,673,777 280,021,168 DI LI VA JRD LIFE INS CO AZ 79995 (602) 200-6900 9,736,253 4,537,999 5,198,255 0 LR KANAWHA INS CO SC 65110 (803) 283-5300 1,109,036,432 1,028,203,608 80,832,824 2,755,811 DI LI VA KANSAS BANKERS SURETY CO, THE KS 15962 (785) 228 0000 161,936,249 21,264,965 140,671,285 7,375 CI SU KANSAS CITY LIFE INS CO AZ (480) 607-1602 Financial Information Not Available † UR KEMPER RASUALTY INS CO L 2713 Name changed 9/30/10, now known as LUMBERMENS CASUALTY INS CO CI IT PI VE	JLH INS CORP	AZ		(602) 427-3251	Fi	inancial Information	on Not Available	9	CP
JOHN HANCOCK LIFE & HEALTH INS CO MA 93610 (617) 663-3163 7,615,641,218 7,153,795,449 461,845,769 558,371 DI LI VA JOHN HANCOCK LIFE INS CO (U.S.A) MI 6588 (617) 572-600 214,163,190,328 208,986,516,551 5,176,673,777 280,021,168 DI LI VA VL JRD LIFE INS CO AZ 7995 (602) 200-6900 9,736,253 4,537,999 5,198,255 0 LR KANAWHA INS CO SC 65110 (803) 283-5300 1,109,036,432 1,028,203,608 80.832,824 2,755,811 DI LI VA VL KANSAS BANKERS SURETY CO, THE KS 15962 (785) 228-0000 161,936,249 21,264,965 140,671,285 7,375 CI SU KANSAS CITY LIFE INS CO MO 65129 (816) 753-7000 3,235,013,314 2,912,554,213 322,459,103 4,197,303 DI LI VA VL KELLEY LIFE INS CO AZ ···· (480) 607-1602 Financial Information Not Available † UR KELLEY LIFE INS CO L 1914 (904) 245-5600 116.835,074 88.824,278	JOHN ALDEN LIFE INS CO	WI	65080	(414) 271-3011	472,426,896	371,706,837	100,720,059	27,065,127	DI LI
JOHN HANCOCK LIFE INS CO (U.S.A.) M 65838 (617) 572-6000 214,163,190,328 208,986,516,551 5,176,673,777 280,021,168 D LI VA VL JRD LIFE INS CO AZ 7999 (602) 200-6900 9,736,253 4,537,999 5,198,255 0 LR KANAWHA INS CO SC 65110 (803) 283-5300 1,109,036,432 1,028,203,608 80,832,824 2,755,811 D LI VA VL KANSAS BANKERS SURETY CO, THE KS 15962 (785) 228.0000 161,936,249 21,264,965 140,671,285 7,375 C I SU KANSAS CITY LIFE INS CO MO 65129 (816) 753-700 3,235013,314 2,912,554,213 322,459,103 4,197,303 D LI VA VL KELLEY LIFE INS CO AZ ···· (480) 607-1602 Financial Information Not Available † UR KEMPER CASUALTY INS CO L 2713 Name changed 9/30/10, now known as LUMBERMENS CASUALTY INS CO C I MT PI VE KEMPER INDEPENDENCE INS CO L 10914 (904) 245 5600 116,835,074 88.824,278 28.010,797 17.843,986 C I MT PI V	JOHN DEERE INS CO	IA	36781	(515) 267-3000	38,473,000	10,005,589	28,467,411	0	CI DI PI SU
IRECONSISTION OF CRUCK AZ 79995 6(02) 200-6900 9,736,253 4,537,999 5,198,255 0 LR KANAWHA INS CO SC 65110 (803) 283-5300 1,109,036,432 1,028,203,608 80,832,824 2,755,811 DLL KANSAS BANKERS SURETY CO, THE KS 15962 (785) 228-0000 161,936,249 21,264,965 140,671,285 7,375 CL SU KANSAS CITY LIFE INS CO MO 65129 (816) 753-7000 3,235,013,314 2,912,554,213 322,459,103 4,197,303 DL LVA VL KELLEY LIFE INS CO AZ ···· (480) 607-1602 Financial Information Not Available † UR KEMPER CASUALTY INS CO L 2713 Name changed 9/30/10, now know as LUMBERMENS CASUALTY INS CO CL MT PI VE KEMPER INVESTORS LIFE INS CO L 10914 (904) 245-5600 116.835,074 88,824,278 28,010,797 17,843,986 CL MT PI VE KEMPER INVESTORS LIFE INS CO L 10914 (904) 245-5600 13,823,611 8,273,609 5,550,002 1,668,506 VE	JOHN HANCOCK LIFE & HEALTH INS CO	MA	93610	(617) 663-3163	7,615,641,218	7,153,795,449	461,845,769	558,371	DI LI VL
KANAWHA INS CO SC 65110 (803) 283-5300 1,109,036,432 1,028,203,608 80,832,824 2,755,811 DI LI KANAWHA INS CO KS 1562 (785) 228-0000 161,936,249 21,264,965 140,671,285 7,375 CI SU KANSAS BANKERS SURETY CO, THE KS 15962 (785) 228-0000 161,936,249 21,264,965 140,671,285 7,375 CI SU KANSAS CITY LIFE INS CO MO 65129 (816) 753-7000 3,235,013,314 2,912,554,213 322,459,103 4,197,303 DI LI VA VL KELLEY LIFE INS CO AZ ···· (480) 607-1602 Financial Information Not Available † UR KEMPER CASUALTY INS CO IL 27138 Name changed 9/30/10, now known as LUMBERMENS CASUALTY INS CO CI MT PI VE KEMPER INVESTORS LIFE INS CO IL 10914 9049 245-5600 116,835,074 88,824,278 28,010,797 17,843,986 CI MT PI VE KEMPER INVESTORS LIFE INS CO IL 90557 Name changed 8/23/10, now known as ZURICH AMERICAN LIFE INS CO VE KEMPER INS CO 1.648,506 VE<	JOHN HANCOCK LIFE INS CO (U.S.A.)	MI	65838	(617) 572-6000	214,163,190,328	208,986,516,551	5,176,673,777	280,021,168	DI LI VA VL
KANSAS BANKERS SURETY CO, THE KS 1596 (785) 228-000 161,936,249 21,264,965 140,671,285 7,375 C I SU KANSAS CITY LIFE INS CO M0 65129 (816) 753-7000 3,235,013,314 2,912,554,213 322,459,103 4,197,303 D I LI VA VL KELLEY LIFE INS CO AZ ··· (480) 607-1602 Financial Information Not Available † UR KEMPER CASUALTY INS CO IL 2713 Name changed 9/30/10, now know as LUMBERMENS CASUALTY INS CO CI MT PI VE KEMPER INDEPENDENCE INS CO IL 10914 (904) 245-5600 116,835,074 88,824,278 28,010,797 17,843,986 CI MT PI VE KEMPER INVESTORS LIFE INS CO IL 9057 Name changed 8/23/10, now know as ZURICH AMERICAN LIFE INS CO VE KLEIN LIFE INS CO KS 12966 (13) 663-5500 13,823.611 8,273,609 5,550,002 1,668,506 VE KLEIN LIFE INS CO KS 12966 (13) 663-5500 13,823.611 8,273,609 5,550,002 1,668,506 VE KNIGHTBROOK INS CO DE 1	JRD LIFE INS CO	AZ	79995	(602) 200-6900	9,736,253	4,537,999	5,198,255	0	LR
KINDERD BURKEND COLUMBUS MO 65129 (816) 753-7000 3,235,013,314 2,912,554,213 322,459,103 4,197,303 DI LI VA VL KELLEY LIFE INS CO AZ ···· (480) 607-1602 Financial Information Not Available † UR KEMPER CASUALTY INS CO IL 27138 Name changed 9/30/10, now known as LUMBERMENS CASUALTY INS CO CI MT PI VE KEMPER INDEPENDENCE INS CO IL 10914 (904) 245-5600 116,835,074 88,824,278 28,010,797 17,843,966 CI MT PI VE KEMPER INVESTORS LIFE INS CO IL 90557 Name changed 8/23/10, now known as ZURICH AMERICAN LIFE INS CO VE KEY INS CO KS 12966 (913) 663-5500 13,823,611 8,273,609 5,550,002 1,668,506 VE KLEIN LIFE INS CO AZ ···· (480) 607-1602 Financial Information Not Available † UR KNIGHTBROOK INS CO DE 13722 (570) 682-9429 51,497,088 23,415,700 28,081,385 457,143 CI DI MT PI SU VE KNIGHTBROOK INS CO DE 13722 (570) 682-9429 <td< td=""><td>KANAWHA INS CO</td><td>SC</td><td>65110</td><td>(803) 283-5300</td><td>1,109,036,432</td><td>1,028,203,608</td><td>80,832,824</td><td>2,755,811</td><td>DI LI</td></td<>	KANAWHA INS CO	SC	65110	(803) 283-5300	1,109,036,432	1,028,203,608	80,832,824	2,755,811	DI LI
KELLEY LIFE INS CO AZ ···· (480) 607-1602 Financial Information Not Available † UR KEMPER CASUALTY INS CO IL 27138 Name changed 9/30/10, now known as LUMBERMENS CASUALTY INS CO III 68,824,278 28,010,797 17,843,986 CI MT PI VE KEMPER INDEPENDENCE INS CO IL 10914 (904) 245-5600 116,835,074 88,824,278 28,010,797 17,843,986 CI MT PI VE KEMPER INDEPENDENCE INS CO IL 90557 Name changed 8/23/10, now known as ZURICH AMERICAN LIFE INS CO VE KEY INS CO KS 12966 (913) 663-5500 13,823,611 8,273,609 5,550,002 1,668,506 VE KLEIN LIFE INS CO AZ ···· (480) 607-1602 Financial Information Not Available † UR KNIGHTBROOK INS CO DE 13722 (570) 682-9429 51,497,088 23,415,700 28,881,385 457,143 CI DI MT PI SU VE KNIGHTS OF COLUMBUS CT 5803 (203) 752-4000 16,861,960,910 15,132,007,737 1,729,953,173 5,777,837 DIL	KANSAS BANKERS SURETY CO, THE	KS	15962	(785) 228-0000	161,936,249	21,264,965	140,671,285	7,375	CI SU
KEMPER CASUALTY INS CO IL 27138 Name changed 9/30/10, now known as LUMBERMENS CASUALTY INS CO KEMPER INDEPENDENCE INS CO IL 10914 (904) 245-5600 116,835,074 88,824,278 28,010,797 17,843,986 CI MT PI VE KEMPER INVESTORS LIFE INS CO IL 9057 Name changed 8/23/10, now known as ZURICH AMERICAN LIFE INS CO VE KEY INS CO KS 12966 (913) 663-5500 13,823,611 8,273,609 5,550,002 1,668,506 VE KLEIN LIFE INS CO KS 12966 (913) 663-5500 13,823,611 8,273,609 5,550,002 1,668,506 VE KLEIN LIFE INS CO KS 12966 (913) 663-5500 13,823,611 8,273,609 5,550,002 1,668,506 VE KLEIN LIFE INS CO AZ ···· (480) 607-1602 Financial Information Not Available † UR KNIGHTBROOK INS CO DE 13722 (570) 682-9429 51,497,088 23,415,700 28,081,385 457,143 CI DI MT PI SU VE KNIGHTS OF COLUMBUS C1 5803 (203) 752-4000	KANSAS CITY LIFE INS CO	MO	65129	(816) 753-7000	3,235,013,314	2,912,554,213	322,459,103	4,197,303	DI LI VA VL
KEMPER INDEPENDENCE INS CO IL 10914 (904) 245-5600 116,835,074 88,824,278 28,010,797 17,843,986 CI MT PI VE KEMPER INVESTORS LIFE INS CO IL 90557 Name changed 8/23/10, now known as ZURICH AMERICAN LIFE INS CO KEY INS CO KS 12966 (913) 663-5500 13,823,611 8,273,609 5,550,002 1,668,506 VE KLEIN LIFE INS CO AZ ···· (480) 607-1602 Financial Information Not Available † UR KNIGHTBROOK INS CO DE 13722 (570) 682-9429 51,497,088 23,415,700 28,081,385 457,143 CI DI MT PI SU VE KNIGHTS OF COLUMBUS CT 5803 (203) 752-4000 16,861,960,910 15,132,007,737 1,729,953,173 5,777,837 DI LI	KELLEY LIFE INS CO	AZ		(480) 607-1602	Fir	nancial Informatio	n Not Available	†	UR
KEMPER INVESTORS LIFE INS CO IL 90557 Name changed 8/23/10, now known as ZURICH AMERICAN LIFE INS CO KEY INS CO KS 12966 (913) 663-5500 13,823,611 8,273,609 5,550,002 1,668,506 VE KLEIN LIFE INS CO AZ (480) 607-1602 Financial Information Not Available † UR KNIGHTBROOK INS CO DE 13722 (570) 682-9429 51,497,088 23,415,700 28,081,385 457,143 CI DI MT PI SU VE KNIGHTS OF COLUMBUS CT 5803 (203) 752-4000 16,861,960,910 15,132,007,737 1,729,953,173 5,777,837 DI LI	KEMPER CASUALTY INS CO	IL	27138	Name change	d 9/30/10, now kno	own as LUMBERM	ENS CASUALT	Y INS CO	
KEY INS CO KS 12966 (913) 663-5500 13,823,611 8,273,609 5,550,002 1,668,506 VE KLEIN LIFE INS CO AZ ··· (480) 607-1602 Financial Information Not Available † UR KNIGHTBROOK INS CO DE 13722 (570) 682-9429 51,497,088 23,415,700 28,081,385 457,143 CI DI MT PI SU VE KNIGHTS OF COLUMBUS CT 5803 (203) 752-4000 16,861,960,910 15,132,007,737 1,729,953,173 5,777,837 DI LI	KEMPER INDEPENDENCE INS CO	IL	10914	(904) 245-5600	116,835,074	88,824,278	28,010,797	17,843,986	CI MT PI VE
KLEIN LIFE INS CO AZ ··· (480) 607-1602 Financial Information Not Available † UR KNIGHTBROOK INS CO DE 13722 (570) 682-9429 51,497,088 23,415,700 28,081,385 457,143 CI DI MT PI SU VE KNIGHTS OF COLUMBUS CT 5803 (203) 752-4000 16,861,960,910 15,132,007,737 1,729,953,173 5,777,837 DI LI	KEMPER INVESTORS LIFE INS CO	IL	90557	Name change	d 8/23/10, now kno	own as ZURICH A	MERICAN LIFE	INS CO	
KNIGHTBROOK INS CO DE 13722 (570) 682-9429 51,497,088 23,415,700 28,081,385 457,143 CI DI MT PI SU VE KNIGHTS OF COLUMBUS CT 5803 (203) 752-4000 16,861,960,910 15,132,007,737 1,729,953,173 5,777,837 DI LI	KEY INS CO	KS	12966	(913) 663-5500	13,823,611	8,273,609	5,550,002	1,668,506	VE
KNIGHTS OF COLUMBUS CT 58033 (203) 752-4000 16,861,960,910 15,132,007,737 1,729,953,173 5,777,837 DI LI	KLEIN LIFE INS CO	AZ		(480) 607-1602	Fir	nancial Informatio	n Not Available	†	UR
	KNIGHTBROOK INS CO	DE	13722	(570) 682-9429	51,497,088	23,415,700	28,081,385	457,143	CI DI MT PI SU VE
LA LOMA VILLAGE ** AZ ··· (623) 975-8700 46,035,260 64,345,875 (18,310,615) 0 LC	KNIGHTS OF COLUMBUS	СТ	58033	(203) 752-4000	16,861,960,910	15,132,007,737	1,729,953,173	5,777,837	DI LI
	LA LOMA VILLAGE **	AZ		(623) 975-8700	46,035,260	64,345,875	(18,310,615)	0	LC

Company Names: Authorized Lines:

 CO = COMPANY
 CORP = CORPORATION
 INS = INSURANCE
 RRG = RISK RETENTION GROUP

 CE = CERTIFICATE OF EXEMPTION (WITH LINES OF AUTHORITY)
 CI = CASUALTY
 CP = CAPTIVE INSURER
 CW = CASUALTY WITH WORKERS' COMPENSATION
 DI = DISABILITY
 DS = DENTAL SERVICE

 HC = HEALTH CARE SERVICES ORGANIZATION
 HS = HOSPITAL SERVICE
 LC = LIFE CARE PROVIDER
 LP = LIFE CARE PROVIDER PROVISIONAL PERMIT

 LI = LIFE LAND DISABILITY REINSURANCE
 MG = MORTGAGE GUARANTY
 MR = MECHANICAL REIMBURSEMENT REINSURANCE
 MS = MEDICAL SERVICE

 MT = MARINE AND TRANSPORTATION
 OS = OPTOMETRIC SERVICE
 PD = PREPAID DENTAL PLAN
 PI = PROPERTY
 PL = PREPAID LEGAL

 RG = DOMESTIC RISK RETENTION GROUP
 SU = SURETY
 TI = TITLE
 UR = UNAFFILIATED CREDIT LIFE AND DISABILITY REINSURANCE
 VA = VARIABLE ANNUITY

 VE = VEHICLE
 VL = VARIABLE LIFE
 UR = UNAFFILIATED CREDIT LIFE AND DISABILITY REINSURANCE
 VA = VARIABLE ANNUITY

Financial information is as of 12/31/2010 unless alternative fiscal year end is indicated. † Fiscal year financial information due August 1 or November 1, 2011 pursuant to A.R.S. § 20-1083. ‡ Financial information was not required during this period or is not available due to regulatory action or notification of merger or withdrawal.

INSURERS AUTHORI			TELEPHONE	ASSETS	LIABILITIES	CAPITAL & SURPLUS	ARIZONA PREMIUMS	AUTHORIZED LINES
LAFAYETTE LIFE INS CO, THE	IN	65242	(765) 477-7411	2,598,700,309	2,486,660,149	112,040,160	12,132,820	DI LI
LANCER INS CO	IL	26077	(516) 431-4441	501,375,059	345,050,389	156,324,670	4,101,689	CI MT PI SU VE
LANCET INDEMNITY RRG, INC.	NV	13014	(702) 678-6868	7,993,898	5,987,407	2,006,491	0	CI
LANDCAR CASUALTY CO	UT	37109	(801) 563-4100	23,530,347	7,506,959	16,023,386	501,258	CI
LANDCAR LIFE INS CO	UT	92274	(801) 563-4150	44,040,055	12,197,421	31,842,634	81,700	DI LI
LANDMARK INS CO	CA	35637	(617) 330-1100	545,909,867	369,167,264	176,742,603	395	CI MT PI SU VE
LAURIER INDEMNITY CO	WI	35246	(402) 827-3424	7,572,751	9,487	7,563,264	0	CW SU
LEADING INS GROUP INS CO., LTD.(U.S.BRANCH)		37800	(201) 720-2110	117,872,113	67,968,026	49,904,087	0	CI MT PI VE
LENDERS PROTECTION ASSURANCE CO RISK RETENTION GRP	NE	11500	(888) 453-5125	2,649,593	276,989	2,372,605	11,921	CI
LEWER LIFE INS CO	МО	71595	(816) 753-4390	27,744,089	18,747,032	8,997,057	5,775	DI LI
LEWIS & CLARK LTC RRG, INC.	NV	11947	(678) 781-2400	21,281,805	16,702,096	4,579,710	0	CI
LEXINGTON NATIONAL INS CORP	MD	37940	(410) 625-0800	55,409,913	36,390,570	19,019,343	48,300	SU
LEXON INS CO	ΤX	13307	(502) 253-6500	121,249,655	81,888,909	39,360,746	389,023	SU
LIBERTY AMERICAN SELECT INS CO	FL	32760	(610) 617-7900	27,875,596	1,741,045	26,134,551	0	CI PI
LIBERTY BANKERS LIFE INS CO	OK	68543	(469) 522-4400	1,113,571,855	1,027,706,378	85,865,477	1,201,497	DI LI
LIBERTY INS CORP	IL	42404	(617) 357-9500	1,421,193,156	1,145,022,495	276,170,661	22,870,251	CW MT PI VE
LIBERTY INS UNDERWRITERS INC.	NY	19917	(617) 654-3095	180,715,683	81,546,319	99,169,364	5,265,746	CI MT PI SU VE
LIBERTY LIFE ASSURANCE CO OF BOSTON	NH	65315	(603) 749-2600	14,160,737,501	13,523,084,107	637,653,394	18,058,237	DI LI VL
LIBERTY LIFE INS CO	SC	61492	(864) 609-3600	4,995,353,912	4,717,390,447	277,963,465	32,179,860	DI LI VA VL
LIBERTY MUTUAL FIRE INS CO	WI	23035	(617) 357-9500	4,825,276,385	3,620,920,193	1,204,356,192	106,115,043	CW DI MT PI SU VE
LIBERTY MUTUAL INS CO	MA	23043	(617) 357-9500	36,701,548,343	22,938,257,314	13,763,291,029	62,251,775	CW DI MT PI SU VE
LIBERTY NATIONAL LIFE INS CO	NE	65331	(205) 325-2722	6,954,204,736	6,001,014,083	953,190,653	3,031,896	DI LI
LIBERTY PERSONAL INS CO	NH	11746	(617) 357-9500	107,523,798	2,677,397	104,846,401	0	CI DI MT PI SU VE
LIFE INS CO OF NORTH AMERICA	PA	65498	(215) 761-1000	5,815,739,495	4,973,997,428	841,742,067	40,999,607	DI LI
LIFE INS CO OF THE SOUTHWEST	TX	65528	(802) 229-3333	9,165,314,382	8,613,838,106	551,476,276	16,339,092	DI LI VA VL
LIFE OF AMERICA INS CO	TX	81132	(214) 631-6310	10,254,443	8,811,286	1,443,157	13,399	DI LI
LIFE OF THE SOUTH INS CO	GA	97691	(904) 350-9660	58,407,152	43,101,219	15,305,933	65,581	DI LI
LIFECARE ASSURANCE CO	AZ	91898	(818) 887-4436	1,199,538,996	1,134,180,323	65,358,672	0	DI LI
LIFESECURE INS CO	MI	77720	(810) 220-7700	119,182,743	105,723,435	13,459,308	71,391	DI LI
LIFESHIELD NATIONAL INS CO.	OK	99724	(405) 236-2640	59,387,519	42,908,004	16,479,515	1,180	DI LI
LIFEWISE ASSURANCE CO	WA	94188	(425) 918-4000	94,783,316	42,493,519	52,289,797	246,813	DI LI
LIFEWISE HEALTH PLAN OF ARIZONA *	WA	65105	(425) 918-4000	6,067,176	354,277	5,712,899	1,039,496	DI LI
LIFEWISE HEALTH PLAN OF ARIZONA, INC.	WA	65105	Name changed	d 10/1/10, now kno	own as ACADEME	e, INC.		
LINCOLN BENEFIT LIFE CO	NE	65595	(847) 402-5000	2,396,597,118	2,085,766,867	310,830,251	46,725,748	DI LI VA VL
LINCOLN GENERAL INS CO	PA	33855	(717) 757-0000	398,774,120	395,394,013	3,380,107	489,376	CW MT PI SU VE
LINCOLN HERITAGE LIFE INS CO	IL	65927	(602) 957-1650	762,114,501	661,569,690	100,544,811	7,250,499	DI LI
LINCOLN LIFE & ANNUITY CO OF NEW YORK	NY	62057	(315) 428-8400	9,910,887,444	9,116,828,499	794,058,945	783,620	DI LI
LINCOLN MUTUAL LIFE AND CASUALTY INS CO	ND	65641	(701) 282-1807	33,939,008	21,453,646	12,485,361	2,970	DI LI
LINCOLN NATIONAL LIFE INS CO, THE	IN	65676	(219) 455-2000	158,433,198,169	151,967,630,703	6,465,567,466	364,817,262	DI LI VA VL

Company Names: Authorized Lines:

 CO = COMPANY
 CORP = CORPORATION
 INS = INSURANCE
 RRG = RISK RETENTION GROUP

 CE = CERTIFICATE OF EXEMPTION (WITH LINES OF AUTHORITY)
 CI = CASUALTY
 CP = CAPTIVE INSURER
 CW = CASUALTY WITH WORKERS' COMPENSATION
 DI = DISABILITY
 DS = DENTAL SERVICE

 HC = HEALTH CARE SERVICES ORGANIZATION
 HS = HOSPITAL SERVICE
 LC = LIFE CARE PROVIDER
 LP = LIFE CARE PROVIDER PROVISIONAL PERMIT

 LI = LIFE
 LR = LIFE AND DISABILITY REINSURANCE
 MG = MORTGAGE GUARANTY
 MR = MECHANICAL REIMBURSEMENT REINSURANCE
 MS = MEDICAL SERVICE

 MT = MARINE AND TRANSPORTATION OS = OPTOMETRIC SERVICE
 PD = PREPAID DENTAL PLAN
 PI = PROPERTY
 PL = PREPAID LEGAL

 RG = DOMESTIC RISK RETENTION GROUP
 SU = SURETY
 TI = TITLE
 UR = UNAFFILIATED CREDIT LIFE AND DISABILITY REINSURANCE
 VA = VARIABLE ANNUITY

 VE = VEHICLE
 VL = VARIABLE LIFE
 UR = UNAFFILIATED CREDIT LIFE AND DISABILITY REINSURANCE
 VA = VARIABLE ANNUITY

Financial information is as of 12/31/2010 unless alternative fiscal year end is indicated. † Fiscal year financial information due August 1 or November 1, 2011 pursuant to A.R.S. § 20-1083. ‡ Financial information was not required during this period or is not available due to regulatory action or notification of merger or withdrawal.

NAME	S AUTHORIZED IN A		TELEPHONE	ASSETS	31, 2010 - (c LIABILITIES	CAPITAL & SURPLUS	Arizona <i>A</i> Premiums	AUTHORIZED LINES
LM GENERAL INS CO	IL	36447	(617) 357-9500	35,251,832	28,554,174	6,697,658	476,027	CI DI MT PI VE
LM INS CORP	IL	33600	(617) 357-9500	254,910,628	110,362,069	144,548,559	1,994,737	CW DI MT PI SU VE
LM PERSONAL INS CO	IL	36439	(212) 208-2802	39,755,913	30,230,116	9,525,797	0	CW DI MT PI SU VE
LM PROPERTY AND CASUALTY INS CO	IN	32352	(617) 357-9500	91,584,444	55,737,272	35,847,172	0	CW DI MT PI SU VE
LONDON LIFE REINSURANCE CO	PA	76694	(215) 542-7200	515,576,240	443,934,430	71,641,810	0	DI LI
LONGEVITY INS CO	TX	68446	(800) 223-2440	8,317,847	8,440	8,309,407	26,138	DI LI
LOYA INS CO	TX	11198	(915) 590-5692	224,189,740	106,080,815	118,108,925	0	CI DI MT PI SU VE
LOYAL AMERICAN LIFE INS CO	OH	65722	(512) 451-2224	452,928,452	415,044,506	37,883,946	730,195	DI LI
LOYAL CHRISTIAN BENEFIT ASSOCIATION	PA	56758	(814) 453-4331	167,397,009	163,194,328	4,202,681	59,897	LI
LUMBERMENS CASUALTY INS CO	IL	27138	(847) 320-2000	15,797,261	4,371,562	11,425,699	0	CI DI MT PI SU VE
LUMBERMENS MUTUAL CASUALTY CO	IL	22977	(847) 320-2000	900,555,180	865,690,529	34,864,651	(23,289)	CW DI MT PI SU VE
LUMBERMEN'S UNDERWRITING ALLIANCE	МО	23108	(561) 994-1900	339,438,606	251,391,905	88,046,701	1,815,187	CW MT PI SU VE
LYNDON PROPERTY INS CO	МО	35769	(636) 536-5600	389,289,163	203,954,493	185,334,670	4,048,808	CI DI MT PI SU VE
LYNDON SOUTHERN INS CO	DE	10051	(904) 350-9660	44,654,493	29,334,377	15,320,116	66,179	CI DI MT PI SU VE
M&T LIFE INS CO	AZ	91111	(602) 254-5866	31,209,553	2,489,360	28,720,193	0	LR
MADISON NATIONAL LIFE INS CO, INC.	WI	65781	(608) 238-2691	801,707,676	627,536,306	174,171,370	4,150,912	DI LI
MAGELLAN LIFE INS CO	DE	97292	(314) 387-5602	5,469,499	844,384	4,625,116	0	DI LI
MAIDEN REINSURANCE CO	МО	11054	(856) 359-2400	925,603,158	662,879,201	262,723,957	0	CW DI MT PI VE
MAJESTIC INS CO	CA	42269	(415) 362-7000	295,372,450	237,430,846	57,941,604	2,840,915	CW
MANHATTAN LIFE INS CO, THE	NY	65870	(713) 529-0045	343,724,953	304,176,399	39,548,554	92,613	DI LI
MANHATTAN NATIONAL LIFE INS CO	IL	67083	(513) 357-3300	207,765,435	191,517,783	16,247,652	420,775	DI LI
MANUFACTURERS ALLIANCE INS CO	PA	36897	(610) 397-5000	177,552,041	106,125,500	71,426,541	438,946	CW DI MT PI SU VE
MAPFRE INS CO	NJ	23876	(973) 443-0443	38,770,957	12,310,060	26,460,897	2,790,696	CW DI MT PI SU VE
MARATHON FINANCIAL INS CO, INC. A RRG	DE	11117	(618) 628-3090	13,801,164	11,277,654	2,523,510	0	CI
MARICOPA CAPTIVE INS CO, INC.	FY Ending 03/31/2010 AZ		(480) 682-4985	Fi	nancial Informati	on Not Available	9	CP
MARKEL AMERICAN INS CO	VA	28932	(804) 527-2700	497,163,964	368,450,186	128,713,778	3,219,057	CI MT PI VE
MARKEL INS CO	IL	38970	(800) 431-1270	732,491,366	538,415,490	194,075,876	2,385,661	CW DI MT PI SU VE
MARQUETTE INDEMNITY & LIFE INS CO	AZ	87394	(602) 254-5866	8,421,627	3,653,651	4,767,976	0	DI LI
MARQUETTE NATIONAL LIFE INS CO	TX	71072	(407) 995-8000	8,744,430	3,401,566	5,342,864	195,419	DI LI
MARYLAND CASUALTY CO	MD	19356	(847) 605-6000	155,065,485	25,783,457	129,282,028	4,507,723	CW DI MT PI SU VE
MASSACHUSETTS BAY INS CO	NH	22306	(508) 853-7200	53,612,317	353,485	53,258,832	1,420,412	CW MT PI SU VE
MASSACHUSETTS MUTUAL LIFE INS CO	MA	65935	(413) 788-8411	129,290,315,834	118,937,915,367	10,352,400,467	74,705,977	DI LI VA VL
MAX AMERICA INS CO	DE	21296	Name changed	d 11/4/10, now kno	own as ALTERRA	AMERICA INS (0	
MAXUM CASUALTY INS CO	DE	10784	(678) 597-4500	17,043,126	3,328,084	13,715,042	1,116,024	CI MT PI SU VE
MBIA INS CORP	NY	12041	(914) 273-4545	3,458,449,732	2,383,747,572	1,074,702,160	22,179	SU
MCCARTHY LIFE INS CO	AZ		(847) 572-6864	Fir	nancial Informatio	n Not Available	†	UR
MEDAMERICA INS CO	PA	69515	(412) 919-8114	552,616,198	515,319,257	37,296,948	1,078,767	DI LI
MEDAMERICA MUTUAL RRG, INC.	HI	26257	(925) 949-0101	59,924,983	36,338,543	23,586,440	760,700	CI
MEDCO CONTAINMENT LIFE INS CO	PA	63762	(201) 269-3400	260,085,594	121,536,461	138,549,133	3,398,300	DI LI

Company Names: Authorized Lines:

 CO = COMPANY
 CORP = CORPORATION
 INS = INSURANCE
 RRG = RISK RETENTION GROUP

 CE = CERTIFICATE OF EXEMPTION (WITH LINES OF AUTHORITY)
 CI = CASUALTY
 CP = CAPTIVE INSURER
 CW = CASUALTY WITH WORKERS' COMPENSATION
 DI = DISABILITY
 DS = DENTAL SERVICE

 HC = HEALTH CARE SERVICES ORGANIZATION
 HS = HOSPITAL SERVICE
 LC = LIFE CARE PROVIDER
 LP = LIFE CARE PROVIDER PROVISIONAL PERMIT

 LI = LIFE
 LR = LIFE AND DISABILITY REINSURANCE
 MG = MORTGAGE GUARANTY
 MR = MECHANICAL REIMBURSEMENT REINSURANCE
 MS = MEDICAL SERVICE

 MT = MARINE AND TRANSPORTATION OS = OPTOMETRIC SERVICE
 PD = PREPAID DENTAL PLAN
 PI = PROPERTY
 PL = PREPAID LEGAL

 RG = DOMESTIC RISK RETENTION GROUP
 SU = SURETY
 TI = TITLE
 UR = UNAFFILIATED CREDIT LIFE AND DISABILITY REINSURANCE
 VA = VARIABLE ANNUITY

 VE = VEHICLE
 VL = VARIABLE LIFE
 UR = UNAFFILIATED CREDIT LIFE AND DISABILITY REINSURANCE
 VA = VARIABLE ANNUITY

Financial information is as of 12/31/2010 unless alternative fiscal year end is indicated. † Fiscal year financial information due August 1 or November 1, 2011 pursuant to A.R.S. § 20-1083. ‡ Financial information was not required during this period or is not available due to regulatory action or notification of merger or withdrawal.

MEGA LIFE AND HEALTH INS CO, THE OK PMOS (817) 255-3100 990,842,165 299,048,882 291,713,2183 12,121,113 MEMBERS HEALTH INS CO IN 9457 7313,389,7872 28,393,997 48,704 28,991,293 0 MEMBERS LIFE INS CO IA 84126 6407,223,8481 35,557,997 31,396,519 24,471,776 14,490 MEMIC LODEMNITY CO NH 1030 603,045,600 163,005,837 100,705,22 63,135,014 12,812 MEMORIAL CAPTIVE INS CO AZ	INSURERS AUTHOR			TELEPHONE	ASSETS	LIABILITIES	CAPITAL &		AUTHORIZED LINES
NEDICAL NAMAGEMENT CAPTINE INS CO AZ ···· (407) 477.300 Financial Information Not Available MEDICAL PROTECTIVE CO, THE IN 1184 (219) 456.902 2.271.144.431 151.454.998 765.707.455 14.995.68 MEDICAL PROTECTIVE CO, THE IN 1184 (219) 457.9128 112.427.327 65.271.571 65.405.407 3.405.252 14.095.53 140.925 100.275.91 140.8022 2.41.71.328 72.127.113 12.127.113<	MEDICAL INS EXCHANGE OF CALIFORNIA	CA	32433	(510) 428-9411	369,758,924	211,832,115			CI
NERGAL PROTECTIVE C0, THE IN IN OTING C0 State Add Protective C0, THE IN State Add Protective C0, THE IN State Add Protective C0, THE IN State Add Protective C0, THE State Add Prot	MEDICAL INS UNDERWRITERS RRG, INC.	AZ	12576	(602) 337-6302	955,027	179,783	775,244	0	RG
MEDICO IN SCO NE 31119 (422 597 46/3) (6.72 1578 36.967.10 299.238 MEDICU IS NS CO TX 17244 (13) 879-8128 112.986.218 81.486.022 21.419.246 1.491.247 1.491.247 1.491.247 1.491.247 1.491.247 1.491.247 1.491.247 1.491.247 1.491.247 1.491.247 1.491.247 1.491.247 1.491.247 1.491.247 1.491.247 1.491.247 1.491.247 1.491.247 1.491.	MEDICAL MANAGEMENT CAPTIVE INS CO	AZ		(602) 427-3200	F	inancial Informati	on Not Available	;	CP
MEDICUS INS CO IX 12/14 G12 JUN-528 112/06-288 81.486.022 31.4192.46 1901.525 MEDIARC CASUAL IY INS CO VT 22241 (TD) 455-1300 95.459.037 56.231.447 34.20.952 440.095 CT M MECALITE AND HEALTH INS CO IN 9458 9713285-1500 5901.842.156 2940.08.822 291.773.283 12.211.13 MEMBERS LIFE AND HEALTH INS CO IN 9457 6313.087.152 28.399.997 48.70.40 2.8471.06 14.400 MEMBERS LIFE AND HEALTH INS CO IN 1030 6023.095.6401 163.665.37 100.6519 2.4471.06 14.400 MEMORIAL CAPTIVE INS CO MP 2244 692.447.923 14.380.718 5.156.468 9.256.450 0 CW MT I MENORITE MUTUAL AD ASSOCIATION MP 33.80 602.024.474 14.380.718 5.156.468 9.256.450 0 CW MT I MENORITE MUTUAL AD ASSOCIATION MP 33.80 62.332.61 11.360.222 6.177.332 396.147 MERINAN CTEVENEN MEMORITE CO </td <td>MEDICAL PROTECTIVE CO, THE</td> <td>IN</td> <td>11843</td> <td>(219) 485-9622</td> <td>2,271,164,453</td> <td>1,515,456,998</td> <td>755,707,455</td> <td>10,995,988</td> <td>CI</td>	MEDICAL PROTECTIVE CO, THE	IN	11843	(219) 485-9622	2,271,164,453	1,515,456,998	755,707,455	10,995,988	CI
MEDIARC CASULTY INS CO VT 2241 0703 453-1300 96.396.497 58.236.687 38.420.952 64.006 CI MEGA LIFE AND HEALTH INS CO, THE OK 9788 68172 28.797.977 48.704 28.897.977 48.704 28.897.977 48.704 28.897.977 48.704 28.897.973 10.4751.973.283 12.121.113 MEMBERS LIFE INS CO IA 86126 6608.288.581 55.51.597 31.096.519 24.471.076 14.860 14.866.837 10.04.5519 24.471.076 14.860 MEMORAL CATIVE INS CO MP 1203 6603.288.561 55.51.597 31.09.718 5.126.66 9.254.650 0 CVI MT MENDATION INS CO MP 2424 6702.487.9973 14.380.718 5.126.66 9.254.650 0 CVI MT MENDATINE MUTUAL AD ASSOCIATION MP 2494 671.9188 20.327.614 11.31.022 9.07.732 39.61.47 MERASTAR INS CO L 1498 6119.248.0719 86.422.49 33.151.11 4.866.877 14.21.681.5	MEDICO INS CO	NE	31119	(402) 391-6900	102,627,357	65,721,578	36,905,780	299,328	DI LI
MEGALIFE AND FAUTHINS CO, THE OK 97055 6(17) 255-3100 900.842, 165 290.068,882 291.773.283 12.121.113 MEMBERS HEALTH INS CO IN 94537 921.393,9972 48,704 28.991,793 0 MEMBERS HEALTH INS CO IN 94537 921.398,5179 31.306,519 24,471,076 14.4890 MEMIC INDEMNITY CO INI 1000 6031.965-660 158,055,373 101.0170(12) 63.135.014 12.812 MEMORIAL CAPTIVE INS CO AZ 6623.422-3234 Financial Information Not Available MENDARIS CO MA 3566 6801.422-0794 121.051,223 95.306,899 26.644,325 8.279.066 0 CVI MT MENDARIA INS CO IN 5299 Name changed 82/4/10, now known as EVERENCE ASSOCIATION, INC. MERCHANTS BONDINC CO (MUTUAL) IN 4979 11.150,222 9.77.392 395.147 MERCHANTS BONDINC CO (MUTUAL) IN 14944 15192.41471 9.402,402 1.21.5185 CO II MERCHANTS BONDINC CO (MUTUAL) IN 14944 15192	MEDICUS INS CO	TX	12754	(512) 879-5128	112,905,288	81,486,022	31,419,266	1,901,525	CI
MEMBERS HEALTH NS CO IN 9459 (931) 38-7672 28.99.997 48.704 28.99.293 0 MEMBERS LIFE INS CO IA B126 600) 238-861 55.567.577 31.096.519 24.417.076 14.969 MEMCI INDEMNITY CO M4 1038 603 495-6401 164.865.837 100,470.823 64.135.014 12.812 MEMORIAL CAPTIVE INS CO AZ 602.927.3234 Financial Information NoL Available MENDOTA INS CO MA 2846 (92.047.9933 5.136.643 9.254.050 0 CV MIT MENDOTA INS CO MA 2840 600.422.0794 12.195.123 9.03.997 264.430 8.279.060 CI MENONTE MUTUAL AD ASSOCIATION M 9794 Name Changed 28/410, non-known as EVERENCE ASSOCIATION, INC. MERCINNESCO 14.1996 012.43171 78.642.299 33.151.121 65.491.49 24.41.495 0.048.77 MERCINN SCO IL 11946 012.243.9171 78.642.299 33.151.121 65.491.49 14.255.87 0.01 MERCINN SCO <td>MEDMARC CASUALTY INS CO</td> <td>VT</td> <td>22241</td> <td>(703) 652-1300</td> <td>95,659,639</td> <td>56,238,687</td> <td>39,420,952</td> <td>640,096</td> <td>CI MT SU VE</td>	MEDMARC CASUALTY INS CO	VT	22241	(703) 652-1300	95,659,639	56,238,687	39,420,952	640,096	CI MT SU VE
MEMBERS IF INS CO IA B612 6683 284-861 55.57/57 31.096.519 24.471.076 14.969 MEMCI INDEMNITY CO IM 1130 6633 695-6601 163.465.837 100.701.823 63.115.014 12.812 MEMORIAL CAPTIVE INS CO AZ	MEGA LIFE AND HEALTH INS CO, THE	OK	97055	(817) 255-3100	590,842,165	299,068,882	291,773,283	12,121,113	DI LI
MEMIC INDEMNITY CO NH 1100 (603) 695-6601 163.605.837 100.470.823 63.135.014 12.812 MEMORIAL CAPTIVE INS CO AZ (602) 477.3334 Financial Information Not Available MENDAKOTA INS CO MN 2454 (952) 487.9953 14.330.718 5.126.668 9.256.059 0 CW MT I MENDATINE KUTUAL AD ASSOCIATION MI 3560 6804 422.094 12.1951.223 9.3366.899 26.464.325 8.227.066 CH MENDATINE MUTUAL AD ASSOCIATION MI 51791 Name changed 8/24/10, now known as EVERENCE ASSOCIATION, INC. MERASTAR INS CO L 3198 (312.641.700 40.381.200 25.577501 14.803.699 241.486 CL1 MERCURY CASUALTY CO CA 1196 (233.971.660 2.333.322.231 377.537.060 755.964.827 43.138.512 66.491.148 50.68.979 MERCURY CASUALTY CO CA 1196 (233.971.660 2.333.322.31 40.471.414 7.860.837 32.418.337 0 CW MT I MERDIAN SECURITY INS CO IN 105	MEMBERS HEALTH INS CO	IN	94587	(931) 388-7872	28,939,997	48,704	28,891,293	0	DI LI
MEMORIAL CAPTIVE INS CO AZ (602) 427-3234 Financial Information Not Available MENDAKOTA INS CO NN 22454 (952) 467-953 14.380,718 5,126.668 9,254.050 0 CW INT I MENDOTA INS CO MN 33660 0000 422.0194 121.951.223 95,306.899 26.644.325 8,279.066 CH MENNONITE MUTUAL AID ASSOCIATION IN 57991 Name changed 8/24/10, now known as EVERENCE ASSOCIATION, INC. MERASTAR INS CO IL 31966 (312) 661-1700 40.381.202 9,177.392 396.147 MERASTAR INS CO IL 31966 312 661-1700 40.381.202 9,177.392 396.147 MERCHAY CASUALTY CO CA 1196 6321 997-1060 255.372.511 11.480.3499 241.486 CI I MERCURY CASUALTY CO CA 1190 29797-1060 255.372.514 137.57.516 14.25.547 800.196 MERCURY CASUALTY CO CA 1190 20.9797-1062 27.885.129 13.375.727.01 14.25.547 800.196 MERCURY CASUALTY CO	MEMBERS LIFE INS CO	IA	86126	(608) 238-5851	55,567,597	31,096,519	24,471,076	14,960	DI LI
MENDAKCIAL INS CO MN 22454 (952) 487.9453 14.380.718 5.126.668 9.254.050 0 CW MT1 MENDAKTA INS CO MN 3366 (800) 422.0794 121.951.223 95.366.899 26.644.325 8.279.066 CH MENDAKTA INS CO IN 57791 Name changed 8224/10, now known as EVERENCE ASSOCIATION, INC. MERASTAR INS CO II. 3196 (312.661.4700 40.381.200 25.577.501 14.803.699 241.486 CH MERCHARTS BONDING CO (MUTUAL) IA 1449 (512.248.917) 96.642.299 33.151.121 65.491.148 5.048.979 MERCIPY CASUALTY CO CA 1196 (23.397.460 97.596.6.27 14.215.815 CH MERIDIAN SCURITY INS CO IN 10502 (61.40.464.5000 80.479.174 34.256.67 92.61.337 0 CM H MERIDIAN SCURITY INS CO IN 1052 (61.40.445.800 80.479.174 34.256.67 30.01.96 MERIDIAN SCURITY INS CO IN 233.351.412.444.803 24.882.321 10.556.67 14.413.705	MEMIC INDEMNITY CO	NH	11030	(603) 695-6601	163,605,837	100,470,823	63,135,014	12,812	CW
MERDOTA INS CO MN 33456 (800) 422 4794 121,951,223 95,306,899 26,644,325 8,279,066 CLI MENNONITE MUTUAL AID ASSOCIATION IN 57991 Name changed 8/24/10, now known as EVERENCE ASSOCIATION, INC. MENNONITE MUTUAL AID ASSOCIATION IN 57991 Name changed 8/24/10, now known as EVERENCE ASSOCIATION, INC. MERASTAR INS CO IL 31968 (312) 661-4700 40.381,200 25,577,501 14,803,699 241,466 CLI MERCHANTS BONDING CO (MUTUAL) IA 14444 (512) 243,8171 98,442,269 33,3151,121 66,491,148 5,048,979 MERCURY CASUALTY CO CA 11908 (232) 927-1660 2,353,322,234 1,377,357,606 975,964,627 14,215,815 CLI MERIDIAN CITIZENS MUTUAL INS CO IN 10502 (614) 464-5000 2,378,217 10,556,67 344,217,05 0 CLI MIT MERIDIAN SECURITY INS CO IN 6595 (714) 449,80337 32,618,337 0 CLI MIT MERIDIAN SECURITY INS CO CA 24821 (74,922,800) 244,982,3	MEMORIAL CAPTIVE INS CO	AZ		(602) 427-3234	F	inancial Informati	on Not Available	•	CP
MENNONITE MUTUAL AID ASSOCIATION IN 57991 Name changed 8/24/10, now known as EVERENCE ASSOCIATION, INC. MENTAL HEALTH RRG, INC. VT 44233 (802) 860-1958 20.327.614 11,150.222 9,177.392 396,147 MERASTAR INS CO IL 31968 (312) 661-470 40.381.200 25.577.501 14.803.699 241.486 CI I MERCHANTS BONDING CO (MUTUAL) IA 1444 (515) 243.8171 96.842.269 33,151.121 66.491.148 5.048.979 MERCURY CASUALTY CO CA 11908 (232) 937.1060 2.353.322.234 1.377.357.606 975.964.627 14.215.815 CI I MERIDIAN CITIZENS MUTUAL INS CO IN 10502 (614) 464-5000 80.479.174 47.860.837 32.618.337 0 CI M HT MERIDIAN SCOURCTICUT INS CO IN 6595 601.491.44 613.922.272 110.550.647 134.431.705 0 CI D I MERIDIAN INS CO CA 2482 (949.22.800) 244.982.372 110.550.647 134.431.705 0 CI D I MERITE INS CO	MENDAKOTA INS CO	MN	22454	(952) 487-9953	14,380,718	5,126,668	9,254,050	0	CW MT PI SU VE
MENTAL HEALTH RRG, INC. VT 44237 (802) 860-1958 20.327.614 11.150.222 9.177.392 396.147 MERASTAR INS CO IL 31966 (312) 661-1700 40.381.200 25.577.501 14.803.699 241.466 C11 MERCHANTS BONDING CO (MUTUAL) IA 14494 (515) 243.8171 98.642.269 33.151.121 65.491.148 5.048,979 MERCURY CASUALTY CO CA 11090 (223) 937.1060 2.353.322.241 1.377.357.606 975.964.627 14.215.815 C11 MERIDIAN CITIZENS MUTUAL INS CO IN 10502 (614) 464-5000 2.488.129 18.583.534 9.02.595 0 C11 MERIDIAN SECURITY INS CO IN 6597 (812) 424.8031 646.278.361 305.052.794 341.225.567 800.196 MERTIFLAN INS CO CA 24821 (949) 222.8000 244.982.372 110.550.667 134.431.705 0 C1D1 MERRITLEYN INS CO AR 79022 Name changed 71/1/10, now known as TRANSAMERICA ADVISORS LIFE INS CO METIFE INS CO OF CONNECTICUT CT 877	MENDOTA INS CO	MN	33650	(800) 422-0794	121,951,223	95,306,899	26,644,325	8,279,066	CI MT PI VE
MERASTAR INS CO IL 31968 G12 661-4700 40.381,200 25.577,501 14,803,699 241,466 C1/I MERASTAR INS CO IA 14494 (515) 243,8171 98,642,269 33,151,121 65,491,148 5.048,979 MERCURY CASUALTY CO CA 11068 (23) 937,1660 2,353,322,234 1,377,357,666 975,964,627 14,215,815 C11 MERDIAN CITIZENS MUTUAL INS CO IN 10502 (614) 464,5000 20,486,129 18,583,534 9,302,595 0 C11 MERIDIAN SECURITY INS CO IN 2333 (14) 464,5000 80,479,174 47,860,837 32,618,337 0 CW MTI MERIT LIFE INS CO. IN 65951 (612) 424,8031 646,278,361 305,052,794 341,225,567 800,196 MERITLE INS CO AR 79022 Name changed 71/1/10, now known as TRANSAMERICA ADVISORS LIFE INS CO METIFIE INS CO A81,202,203 5,104,852,826 26,022,521 DI METLIFE INS CO AR 7902 Name changed 71/1/10, now known as TRANSAMERICA ADVISORS LIFE INS CO METIFIE INS	MENNONITE MUTUAL AID ASSOCIATION	IN	57991	Name changed	1 8/24/10, now kno	own as EVERENC	E ASSOCIATIO	N, INC.	
MERCHANTS BONDING CO (MUTUAL) IA 14449 (515) 243-8171 98,642.269 33.151.121 65.491.148 5.048,979 MERCURY CASUALTY CO CA 11908 (232) 937-1060 2,353,322.234 1,377,357,060 975,964,627 14.215,815 CI I MERIDIAN CITIZENS MUTUAL INS CO IN 10850 (614) 464-5000 27,886,129 18,583,534 9,302.595 0 CW MT MERIDIAN SECURITY INS CO IN 2533 (614) 464-5000 804,979,174 47,860,837 32,618,337 0 CW MT MERIT LIFE INS CO. IN 65951 (812) 424-8031 646,278,361 305,052,774 341,225,67 800,196 MERITPLAN INS CO CA 24281 (94) 922-8000 244,982,372 105,0667 13,4,431,05 0 CI IN MERRILLYNCH LIFE INS CO AR 79022 Name changed 7/1/10, now known as TRANSAMERICA ADVISORS LIFE INS CO METLIFE INS CO 640,969,575,41 63,592,122,635 5,104,852,826 26,022,521 DI METLIFE INS CO OF CONNECTICUT CT 87726 660,656-3000	MENTAL HEALTH RRG, INC.	VT	44237	(802) 860-1958	20,327,614	11,150,222	9,177,392	396,147	CI
Marken of section of the only Marken o	MERASTAR INS CO	IL	31968	(312) 661-4700	40,381,200	25,577,501	14,803,699	241,486	CI MT PI VE
MERIDIAN CITIZENS MUTUAL INS CO IN 10502 (614) 464-5000 27,886,129 18,583,534 9,302,595 0 CI II MERIDIAN SECURITY INS CO IN 23353 (614) 464-5000 80,479,174 47,860,837 32,618,337 0 CW MT II MERIDIAN SECURITY INS CO IN 65951 (812) 424-8031 664,6278,361 305,052,794 341,225,567 800,196 MERITLIFE INS CO. CA 24821 (949) 222-8000 244,982,372 110,550,667 134,431,705 0 CI DI MERRILL LYNCH LIFE INS CO AR 79022 Name changed 7/1/10, now known as TRANSAMERICA ADVISORS LIFE INS CO METIFE INS CO OF CONNECTICUT CT 87726 660) 656-3000 68,696,975,461 63,592,122,635 5,104,852,826 2,602,521 DI METROPOLITAN CASUALTY INS CO MO 93513 (813) 983-4100 13,065,144,443 12,566,559,716 498,584,727 16,810,266 DI METROPOLITAN CASUALTY INS CO RI 40169 (401) 827,2400 24,983,716,577 346,479 28,032,100 1,312,249 CI IM TI	MERCHANTS BONDING CO (MUTUAL)	IA	14494	(515) 243-8171	98,642,269	33,151,121	65,491,148	5,048,979	CI SU
MERIDIAN SECURITY INS CO IN 23353 (614) 464-5000 80,479,174 47,860,837 32,618,337 0 CW MT I MERIDIAN SECURITY INS CO IN 65951 (812) 424-8031 646,278,361 305,052,794 341,225,567 800,196 MERITPLAN INS CO CA 24821 (949) 222 8000 244,982,372 110,550,667 134,431,705 0 CI DI MERRILL LYNCH LIFE INS CO AR 7902 Name changed 7/1/10, now known as TRANSAMERICA ADVISORS LIFE INS CO METLIFE INS CO OF CONNECTICUT CI 87726 6606,656-300 68,696,975,661 63,592,122,635 51,04,852,826 26,022,521 DI METLIFE INVESTORS INS CO MO 9351 (813) 983-4100 13,065,144,431 12,566,559,716 498,584,727 16,810,266 DI METROPOLITAN CASUALTY INS CO RI 40169 401) 827-2563 46,909,545 401,677 46,507,868 35,234,905 CI M TI METROPOLITAN CASUALTY INS CO RI 33996 (401) 827-2400 33,767,769 303,260 CI M TI METROPOLITAN GEN	MERCURY CASUALTY CO	CA	11908	(323) 937-1060	2,353,322,234	1,377,357,606	975,964,627	14,215,815	CI MT PI VE
MERIT LIFE INS CO. IN 65951 (812) 424-8031 646,278,361 305,052,794 341,225,567 800,196 MERITPLAN INS CO CA 24821 (949) 222.8000 244,982,372 110,550,667 134,431,705 0 CI DI H MERITPLAN INS CO AR 79022 Name changed 7/1/10, now known as TRANSAMERICA ADVISORS LIFE INS CO MERTLIFE INS CO OF CONNECTICUT CT 87726 (860) 656-3000 68,696,975,461 63,592,122,635 5,104,852,826 26,022,521 DI METLIFE INS CO OF CONNECTICUT CT 87726 (860) 656-3000 68,696,975,461 63,592,122,635 5,104,852,826 26,022,521 DI METLIFE INVESTORS INS CO MO 93513 (813) 983-4100 53,056,314 52,698,974,881 1,454,081,433 299,079,902 DI METROPOLITAN CASUALTY INS CO RI 40169 (401) 827-2563 46,909,545 401,677 46,507,868 35,234,905 CI N METROPOLITAN CASUALTY INS CO RI 25321 (401) 827-2400 28,378,579 346,479 28,032,100 1,312,249	MERIDIAN CITIZENS MUTUAL INS CO	IN	10502	(614) 464-5000	27,886,129	18,583,534	9,302,595	0	CI MT PI VE
MERITPLAN INS CO CA 24821 (949) 222-8000 244,982,372 110,550,667 134,431,705 0 CI DIA MERRILL LYNCH LIFE INS CO AR 79022 Name changed 7//10, now known as TRANSAMERICA ADVISORS LIFE INS CO METRIJE INS CO OF CONNECTICUT CT 87726 6600,656-3000 68.696,975.461 63.592,122.635 5,104.852.826 26.022.521 DI METLIFE INVESTORS INS CO MO 93513 (813) 983-4100 13.065,144.443 12,566.559,716 498,584,727 16,810.266 DI METLIFE INVESTORS USA INS CO DE 61050 (813) 983-4100 54,153.056,314 52,698,974,881 1,454,081,433 299,079,902 DI METROPOLITAN CASUALTY INS CO RI 40169 (401) 827-2663 46,999,545 401,677 46,507,868 35,234,905 CI MT METROPOLITAN DIRECT PROPERTY AND CASUALTY INS CO. RI 25321 (401) 827-2400 315,63,257 795,488 30,767,769 303,260 METROPOLITAN GROUP PROPERTY AND CASUALTY INS CO. RI 3439 (401) 827-2400 394,430,456 86,388,674	MERIDIAN SECURITY INS CO	IN	23353	(614) 464-5000	80,479,174	47,860,837	32,618,337	0	CW MT PI SU VE
MERRILL LYNCH LIFE INS CO AR 79022 Name changed 7/1/10, now known as TRANSAMERICA ADVISORS LIFE INS CO METLIFE INS CO OF CONNECTICUT CT 87726 (860) 656-3000 68,696,975,461 63,592,122,635 5,104,852,826 26,022,521 DI METLIFE INVESTORS INS CO MO 93513 (813) 983-4100 13,065,144,443 12,566,559,716 498,584,727 16,810,266 DI METLIFE INVESTORS USA INS CO DE 61050 (813) 983-4100 54,153,056,314 52,698,974,881 1.454,081,433 299,079,902 DI METROPOLITAN CASUALTY INS CO RI 40169 (401) 827-2563 46,909,545 401,677 46,507,868 35,234,905 CI IN METROPOLITAN DIRECT PROPERTY AND CASUALTY INS CO. RI 25321 (401) 827-2400 28,378,579 346,479 28,032,100 1,312,249 CI INT INTOPOLITAN GENERAL INS CO RI 34339 (401) 827-2400 31,563,257 795,488 30,677,769 303,260 METROPOLITAN GENERAL INS CO RI 34339 (401) 827-2400 31,563,257 795,488 30,61,782 26,164,119	MERIT LIFE INS CO.	IN	65951	(812) 424-8031	646,278,361	305,052,794	341,225,567	800,196	DI LI
METLIFE INS CO OF CONNECTICUT CT 87726 (860) 656-3000 68,696,975,461 63,592,122,635 5,104,852,826 26,022,521 DI METLIFE INVESTORS INS CO MO 93513 (813) 983-4100 13,065,144,443 12,566,559,716 498,584,727 16,810,266 DI METLIFE INVESTORS USA INS CO DE 61050 (813) 983-4100 54,153,056,314 52,698,974,881 1,454,081,433 299,079,902 DI METROPOLITAN CASUALTY INS CO RI 40169 (401) 827-2563 46,909,545 401,677 46,507,868 35,234,905 CI M METROPOLITAN DIRECT PROPERTY AND CASUALTY INS CO. RI 25321 (401) 827-2400 28,378,579 346,479 28,032,100 1,312,249 CI MT H METROPOLITAN GENERAL INS CO RI 39950 (401) 827-2400 31,563,257 795,488 30,767,769 303,260 METROPOLITAN GENERAL INS CO RI 34339 (401) 827-2400 394,430,456 86,388,674 308,041,782 26,164,119 CI MT H METROPOLITAN GENERAL INS CO RI 34339 (4	MERITPLAN INS CO	CA	24821	(949) 222-8000	244,982,372	110,550,667	134,431,705	0	CI DI MT PI VE
METLIFE INVESTORS INS CO MO 93513 (813) 983-4100 13.065,144,443 12,566,559,716 498,584,727 16,810,266 DI METLIFE INVESTORS USA INS CO DE 61050 (813) 983-4100 54,153,056,314 52,698,974,881 1,454,081,433 299,079,902 DI METROPOLITAN CASUALTY INS CO RI 40169 (401) 827-2563 46,909,545 401,677 46,507,868 35,234,905 CI M METROPOLITAN DIRECT PROPERTY AND CASUALTY INS CO. RI 25321 (401) 827-2400 28,378,579 346,479 28,032,100 1,312,249 CI MT F METROPOLITAN GENERAL INS CO RI 39950 (401) 827-2400 31,563,257 795,488 30,767,769 303,260 METROPOLITAN GROUP PROPERTY AND CASUALTY INS CO. RI 34339 (401) 827-2400 394,430,456 86,388,674 308,041,782 26,164,119 CI MT F METROPOLITAN LIFE INS CO NY 65978 (212) 578-2211 316,204,246,915 302,966,842,621 13,217,404,294 646,977,504 DI METROPOLITAN PROPERTY AND CASUALTY INS CO RI	MERRILL LYNCH LIFE INS CO	AR	79022	Name changed	1 7/1/10, now know	wn as TRANSAME	ERICA ADVISOR	S LIFE INS CC)
METLIFE INVESTORS USA INS CO DE 61050 (813) 983-4100 54,153,056,314 52,698,974,881 1,454,081,433 299,079,902 DI METROPOLITAN CASUALTY INS CO RI 40169 (401) 827-2563 46,909,545 401,677 46,507,868 35,234,905 CI MT METROPOLITAN DIRECT PROPERTY AND CASUALTY INS CO. RI 25321 (401) 827-2400 28,378,579 346,479 28,032,100 1,312,249 CI MT M METROPOLITAN GENERAL INS CO RI 39950 (401) 827-2400 31,563,257 795,488 30,767,769 303,260 METROPOLITAN GROUP PROPERTY AND CASUALTY INS CO. RI 34339 (401) 827-2400 31,563,257 795,488 30,767,769 303,260 METROPOLITAN LIFE INS CO RI 34339 (401) 827-2400 394,430,456 86,388,674 308,041,782 26,164,119 CI MT METROPOLITAN PROPERTY AND CASUALTY INS CO. RI 2429 8(401) 827-2400 394,430,456 86,388,674 308,041,782 26,164,119 CI MT METROPOLITAN PROPERTY AND CASUALTY INS CO RI 26298 (401) 827-2400 4,900,892,670 3,055,570,489 1,845,322,181 <td< td=""><td>METLIFE INS CO OF CONNECTICUT</td><td>CT</td><td>87726</td><td>(860) 656-3000</td><td>68,696,975,461</td><td>63,592,122,635</td><td>5,104,852,826</td><td>26,022,521</td><td>DI LI VA VL</td></td<>	METLIFE INS CO OF CONNECTICUT	CT	87726	(860) 656-3000	68,696,975,461	63,592,122,635	5,104,852,826	26,022,521	DI LI VA VL
METROPOLITAN CASUALTY INS CO RI 40169 (401) 827-2563 46,909,545 401,677 46,507,868 35,234,905 CI M METROPOLITAN DIRECT PROPERTY AND CASUALTY INS CO. RI 25321 (401) 827-2400 28,378,579 346,479 28,032,100 1,312,249 CI MT M METROPOLITAN GENERAL INS CO RI 39950 (401) 827-2400 31,563,257 795,488 30,767,769 303,260 METROPOLITAN GENERAL INS CO RI 34339 (401) 827-2400 394,430,456 86,388,674 308,041,782 26,164,119 CI MT M METROPOLITAN LIFE INS CO RI 34339 (401) 827-2400 394,430,456 86,388,674 308,041,782 26,164,119 CI MT M METROPOLITAN LIFE INS CO NY 65978 (212) 578-2211 316,204,246,915 302,986,842,621 13,217,404,294 646,977,504 DI METROPOLITAN PROPERTY AND CASUALTY INS CO RI 26298 (401) 827-2400 4,900,892,670 3,055,570,489 1,845,322,181 27,880,891 CI MT M METROPOLITAN TOWER LIFE INS CO DE 97136 (212) 578-2211 4,953,820,850 4,149,306,363 804,514,487	METLIFE INVESTORS INS CO	MO	93513	(813) 983-4100	13,065,144,443	12,566,559,716	498,584,727	16,810,266	DI LI VA VL
METROPOLITAN DIRECT PROPERTY AND CASUALTY INS CO. RI 25321 (401) 827-2400 28,378,579 346,479 28,032,100 1,312,249 CI MT f METROPOLITAN GENERAL INS CO RI 39950 (401) 827-2400 31,563,257 795,488 30,767,769 303,260 METROPOLITAN GROUP PROPERTY AND CASUALTY INS CO. RI 34339 (401) 827-2400 394,430,456 86,388,674 308,041,782 26,164,119 CI MT f METROPOLITAN LIFE INS CO NY 65978 (212) 578-2211 316,204,246,915 302,986,842,621 13,217,404,294 646,977,504 DI METROPOLITAN PROPERTY AND CASUALTY INS CO RI 26298 (401) 827-2400 4,900,892,670 3,055,570,489 1,845,322,181 27,880,891 CI MT f METROPOLITAN PROPERTY AND CASUALTY INS CO DE 97136 (212) 578-2211 4,953,820,850 4,149,306,363 804,514,487 2,089,944 2 METROPOLITAN TOWER LIFE INS CO DE 97136 (212) 578-2211 4,953,820,850 4,149,306,363 804,514,487 2,089,944 MGA INS CO, INC. TX 40150 (972) 629-4301 209,097,824 110,006,269 99,091,555 </td <td>METLIFE INVESTORS USA INS CO</td> <td>DE</td> <td>61050</td> <td>(813) 983-4100</td> <td>54,153,056,314</td> <td>52,698,974,881</td> <td>1,454,081,433</td> <td>299,079,902</td> <td>DI LI VA VL</td>	METLIFE INVESTORS USA INS CO	DE	61050	(813) 983-4100	54,153,056,314	52,698,974,881	1,454,081,433	299,079,902	DI LI VA VL
METROPOLITAN GENERAL INS CO RI 39950 (401) 827-2400 31,563,257 795,488 30,767,769 303,260 METROPOLITAN GENERAL INS CO RI 34339 (401) 827-2400 394,430,456 86,388,674 308,041,782 26,164,119 CI M METROPOLITAN LIFE INS CO NY 65978 (212) 578-2211 316,204,246,915 302,986,842,621 13,217,404,294 646,977,504 DI METROPOLITAN PROPERTY AND CASUALTY INS CO RI 26298 (401) 827-2400 4,900,892,670 3,055,570,489 1,845,322,181 27,880,891 CI MT 6 METROPOLITAN TOWER LIFE INS CO DE 97136 (212) 578-2211 4,953,820,850 4,149,306,363 804,514,487 2,089,944 MEAROPOLITAN TOWER LIFE INS CO DE 97136 (212) 578-2211 4,953,820,850 4,149,306,363 804,514,487 2,089,944 MGA INS CO, INC. TX 40150 (972) 629-4301 209,097,824 110,006,269 99,091,555 16,203,981 CI MT 6 MGIC ASSURANCE CORP WI 22594 (414) 347-6480 43,496,842 1,311,776 42,185,066 0	METROPOLITAN CASUALTY INS CO	RI	40169	(401) 827-2563	46,909,545	401,677	46,507,868	35,234,905	CI MT PI VE
METROPOLITAN GROUP PROPERTY AND CASUALTY INS CO. RI 34339 (401) 827-2400 394,430,456 86,388,674 308,041,782 26,164,119 CI M METROPOLITAN LIFE INS CO NY 65978 (212) 578-2211 316,204,246,915 302,986,842,621 13,217,404,294 646,977,504 DI METROPOLITAN PROPERTY AND CASUALTY INS CO RI 26298 (401) 827-2400 4,900,892,670 3,055,570,489 1,845,322,181 27,880,891 CI MT F METROPOLITAN TOWER LIFE INS CO DE 97136 (212) 578-2211 4,953,820,850 4,149,306,363 804,514,487 2,089,944 MGA INS CO, INC. TX 40150 (972) 629-4301 209,097,824 110,006,269 99,091,555 16,203,981 CI MT F MGIC ASSURANCE CORP WI 22594 (414) 347-6410 10,317,906 513,946 9,803,960 0	METROPOLITAN DIRECT PROPERTY AND CASUALTY INS CO.	RI	25321	(401) 827-2400	28,378,579	346,479	28,032,100	1,312,249	CI MT PI SU VE
METROPOLITAN LIFE INS CO NY 65978 (212) 578-2211 316,204,246,915 302,986,842,621 13,217,404,294 646,977,504 DI METROPOLITAN PROPERTY AND CASUALTY INS CO RI 26298 (401) 827-2400 4,900,892,670 3,055,570,489 1,845,322,181 27,880,891 CI MT 6 METROPOLITAN TOWER LIFE INS CO DE 97136 (212) 578-2211 4,953,820,850 4,149,306,363 804,514,487 2,089,944 MGA INS CO, INC. TX 40150 (972) 629-4301 209,097,824 110,006,269 99,091,555 16,203,981 CI MT 6 MGIC ASSURANCE CORP WI 22594 (414) 347-6480 43,496,842 1,311,776 42,185,066 0	METROPOLITAN GENERAL INS CO	RI	39950	(401) 827-2400	31,563,257	795,488	30,767,769	303,260	CI PI VE
METROPOLITAN PROPERTY AND CASUALTY INS CO RI 26298 (401) 827-2400 4,900.892,670 3.055,570.489 1.845,322,181 27,880.891 CI MT F METROPOLITAN TOWER LIFE INS CO DE 97136 (212) 578-2211 4,953,820,850 4,149,306,363 804,514,487 2,089,944 MGA INS CO, INC. TX 40150 (972) 629-4301 209,097,824 110,006,269 99,091,555 16,203,981 CI MT F MGIC ASSURANCE CORP WI 22594 (414) 347-6410 10,317,906 513,946 9,803,960 0	METROPOLITAN GROUP PROPERTY AND CASUALTY INS CO.	RI	34339	(401) 827-2400	394,430,456	86,388,674	308,041,782	26,164,119	CI MT PI VE
METROPOLITAN TOWER LIFE INS CO DE 97136 (212) 578-2211 4,953,820,850 4,149,306,363 804,514,487 2,089,944 MGA INS CO, INC. TX 40150 (972) 629-4301 209,097,824 110,006,269 99,091,555 16,203,981 CI MT f MGIC ASSURANCE CORP WI 22594 (414) 347-6410 10,317,906 513,946 9,803,960 0 MGIC CREDIT ASSURANCE CORP WI 10682 (414) 347-6480 43,496,842 1,311,776 42,185,066 0	METROPOLITAN LIFE INS CO	NY	65978	(212) 578-2211	316,204,246,915	302,986,842,621	13,217,404,294	646,977,504	DI LI VA VL
MGA INS CO, INC. TX 40150 (972) 629-4301 209,097,824 110,006,269 99,091,555 16,203,981 CI MT F MGIC ASSURANCE CORP WI 22594 (414) 347-6410 10,317,906 513,946 9,803,960 0 MGIC CREDIT ASSURANCE CORP WI 10682 (414) 347-6480 43,496,842 1,311,776 42,185,066 0	METROPOLITAN PROPERTY AND CASUALTY INS CO	RI	26298	(401) 827-2400	4,900,892,670	3,055,570,489	1,845,322,181	27,880,891	CI MT PI SU VE
MGIC ASSURANCE CORP WI 22594 (414) 347-6410 10,317,906 513,946 9,803,960 0 MGIC CREDIT ASSURANCE CORP WI 10682 (414) 347-6480 43,496,842 1,311,776 42,185,066 0	METROPOLITAN TOWER LIFE INS CO	DE	97136	(212) 578-2211	4,953,820,850	4,149,306,363	804,514,487	2,089,944	DI LI
MGIC CREDIT ASSURANCE CORP WI 10682 (414) 347-6480 43,496,842 1,311,776 42,185,066 0	MGA INS CO, INC.	TX	40150	(972) 629-4301	209,097,824	110,006,269	99,091,555	16,203,981	CI MT PI SU VE
	MGIC ASSURANCE CORP	WI	22594	(414) 347-6410	10,317,906	513,946	9,803,960	0	CI
MCIC INDEMNITY CORP. WI 18740 (414) 347-6410 230 200 076 484 312 229 715 764 654	MGIC CREDIT ASSURANCE CORP	WI	10682	(414) 347-6480	43,496,842	1,311,776	42,185,066	0	MG
	MGIC INDEMNITY CORP	WI	18740	(414) 347-6410	230,200,076	484,312	229,715,764	654	MG
MIAMI VALLEY INS CO, THE AZ 93793 (314) 418-8664 6,937,172 3,399,298 3,537,874 0	MIAMI VALLEY INS CO, THE	AZ	93793	(314) 418-8664	6,937,172	3,399,298	3,537,874	0	LR

Company Names: Authorized Lines:

 CO = COMPANY
 CORP = CORPORATION
 INS = INSURANCE
 RRG = RISK RETENTION GROUP

 CE = CERTIFICATE OF EXEMPTION (WITH LINES OF AUTHORITY)
 CI = CASUALTY
 CP = CAPTIVE INSURER
 CW = CASUALTY WITH WORKERS' COMPENSATION
 DI = DISABILITY
 DS = DENTAL SERVICE

 HC = HEALTH CARE SERVICES ORGANIZATION
 HS = HOSPITAL SERVICE
 LC = LIFE CARE PROVIDER
 LP = LIFE CARE PROVIDER PROVISIONAL PERMIT

 LI = LIFE LAND DISABILITY REINSURANCE
 MG = MORTGAGE GUARANTY
 MR = MECHANICAL REIMBURSEMENT REINSURANCE
 MS = MEDICAL SERVICE

 MT = MARINE AND TRANSPORTATION
 OS = OPTOMETRIC SERVICE
 PD = PREPAID DENTAL PLAN
 PI = PROPERTY
 PL = PREPAID LEGAL

 RG = DOMESTIC RISK RETENTION GROUP
 SU = SURETY
 TI = TITLE
 UR = UNAFFILIATED CREDIT LIFE AND DISABILITY REINSURANCE
 VA = VARIABLE ANNUITY

 VE = VEHICLE
 VL = VARIABLE LIFE
 UR = UNAFFILIATED CREDIT LIFE AND DISABILITY REINSURANCE
 VA = VARIABLE ANNUITY

Financial information is as of 12/31/2010 unless alternative fiscal year end is indicated. † Fiscal year financial information due August 1 or November 1, 2011 pursuant to A.R.S. § 20-1083. ‡ Financial information was not required during this period or is not available due to regulatory action or notification of merger or withdrawal.

NAME			TELEPHONE	ASSETS	31, 2010 - (c LIABILITIES	CAPITAL & SURPLUS	ARIZONA PREMIUMS	AUTHORIZED LINES
MIC GENERAL INS CORP	MI	38660	(336) 770-3610	54,112,127	41,702,988	12,409,139	643,764	CI DI MT PI SU VE
MIC PROPERTY AND CASUALTY INS CORP	MI	38601	(248) 263-6900	127,688,091	75,545,733	52,142,358	339,539	CW MT PI SU VE
MICHIGAN MILLERS MUTUAL INS CO	MI	14508	(517) 482-6211	223,678,177	151,104,713	72,573,464	0	CI MT PI SU VE
MID-CENTURY INS CO	CA	21687	(323) 932-3200	3,667,148,205	2,830,489,124	836,659,080	37,755,516	CW DI MT PI SU VE
MID-CONTINENT CASUALTY CO	OH	23418	(918) 587-7221	619,326,802	401,901,193	217,425,609	184,845	CI MT PI SU VE
MIDDLESEX INS CO	WI	23434	(715) 346-6000	617,583,877	379,264,712	238,319,165	56,311	CW DI MT PI SU VE
MIDLAND NATIONAL LIFE INS CO	IA	66044	(877) 586-0240	28,627,802,353	26,988,077,760	1,639,724,593	106,998,646	DI LI VA VL
MIDSTATES REINSURANCE CORP	IL	20451	(937) 428-6218	126,717,137	66,719,435	59,997,701	0	SUSPENDED
MIDWEST BUILDERS' CASUALTY MUTUAL CO	KS	13126	(816) 474-7799	72,280,513	32,888,527	39,391,986	31,480	CW MT PI SU VE
MIDWEST EMPLOYERS CASUALTY CO	DE	23612	(636) 449-7000	326,009,281	185,895,859	140,113,421	2,112,982	CW DI MT PI SU VE
MIDWEST INS CO	IL	10895	(217) 726-6811	71,237,578	54,104,366	17,133,212	0	CW
MID-WEST NATIONAL LIFE INS CO OF TENN.	TX	66087	(817) 255-3100	177,238,360	81,272,567	95,965,793	4,601,036	DI LI
MIDWEST PROVIDER INS CO, A RRG, INC.	AZ	12147	(802) 658-9466	9,179,528	7,496,542	1,682,986	0	RG
MIDWESTERN UNITED LIFE INS CO	IN	66109	(770) 980-5100	241,335,133	130,190,161	111,144,972	59,927	DI LI
MILBANK INS CO	SD	41653	(614) 464-5000	543,436,101	380,865,883	162,570,218	13,219,540	CI DI MT PI SU VE
MILWAUKEE CASUALTY INS CO.	WI	26662	(262) 207-8500	20,646,306	9,047,799	11,598,508	71,631	CW MT PI SU VE
MILWAUKEE INS CO	WI	14591	(262) 953-4601	44,555,598	10,607,142	33,948,456	0	CI MT PI VE
MINNESOTA LAWYERS MUTUAL INS CO	MN	42234	(612) 341-4530	126,151,677	73,426,352	52,725,325	9,440	CI
MINNESOTA LIFE INS CO	MN	66168	(651) 665-3500	25,492,612,253	23,553,397,301	1,939,214,952	95,490,833	DI LI VA VL
MINNETONKA LIFE INS CO	AZ		(847) 572-6864	Fir	nancial Informatio	n Not Available	†	UR
MISSISSIPPI VALLEY LIFE INS CO	AZ	75396	(602) 254-5866	6,448,380	237	6,448,143	0	LR
MITSUI SUMITOMO INS CO OF AMERICA	NY	20362	(908) 604-2900	744,761,856	469,579,030	275,182,826	2,158,120	CW DI MT PI SU VE
MITSUI SUMITOMO INS USA INC.	NY	22551	(908) 604-2900	109,165,089	52,710,132	56,454,957	625,543	CW MT PI SU VE
MMA INS CO	IN	74209	Name changed	d 8/5/10, now know	wn as EVERENCE	INS CO		
MML BAY STATE LIFE INS CO	CT	70416	(413) 788-8411	4,413,236,997	4,261,269,914	151,967,083	1,258,960	DI LI VA VL
MODERN LIFE INS CO OF ARIZONA, INC.	AZ	88226	(513) 943-7200	3,002,860	1,616,145	1,386,715	0	LR
MODERN SERVICE INS CO	IL	23655	(309) 821-3000	26,744,489	825,479	25,919,010	89	CI MT PI VE
MODERN WOODMEN OF AMERICA	IL	57541	(309) 786-6481	10,144,269,324	8,915,847,408	1,228,421,916	6,939,914	VA DI LI VL
MOHAVE TRANSPORTATION INS CO	AZ		(602) 427-3234	F	inancial Informati	on Not Available	e	CP
MOLINA HEALTHCARE INS CO	OH	69647	(562) 435-3666	8,952,399	318,480	8,633,919	34,239	DI LI
MONARCH LIFE INS CO	MA	66265	(413) 784-2000	Fir	nancial Informatio	n Not Available	‡	REHABILITATION
MONITOR LIFE INS CO OF NEW YORK	NY	81442	(315) 797-5200	7,709,573	3,742,661	3,966,915	13,601	DI LI
MONTEREY INS CO	CA	23540	(831) 649-1155	66,837,414	37,245,509	29,591,905	3,344,017	CI MT PI VE
MONUMENTAL LIFE INS CO	IA	66281	(319) 355-8511	32,851,172,044	31,676,748,890	1,174,423,154	21,846,421	DI LI VA VL
MONY LIFE INS CO	NY	66370	(212) 314-1234	8,795,001,814	8,227,780,752	567,221,062	3,525,611	DI LI VA VL
MONY LIFE INS CO OF AMERICA	AZ	78077	(212) 314-1234	4,122,366,099	3,894,500,727	227,865,372	4,075,136	DI LI VA VL
MORTGAGE GUARANTY INS CORP	WI	29858	(414) 347-6480	6,508,900,558	4,799,851,634	1,709,048,924	16,640,470	MG
MOSAIC INS CO	DE	16187	(212) 493-9300	24,106,986	3,973,721	20,133,265	0	CI DI MT PI SU VE
MOTORS INS CORP	MI	22012	(248) 263-6900	3,406,839,253	1,999,984,269	1,406,854,984	451,274	PI SU VE

Company Names: Authorized Lines:

 CO = COMPANY
 CORP = CORPORATION
 INS = INSURANCE
 RRG = RISK RETENTION GROUP

 CE = CERTIFICATE OF EXEMPTION (WITH LINES OF AUTHORITY)
 CI = CASUALTY
 CP = CAPTIVE INSURER
 CW = CASUALTY WITH WORKERS' COMPENSATION
 DI = DISABILITY
 DS = DENTAL SERVICE

 HC = HEALTH CARE SERVICES ORGANIZATION
 HS = HOSPITAL SERVICE
 LC = LIFE CARE PROVIDER
 LP = LIFE CARE PROVIDER PROVISIONAL PERMIT

 LI = LIFE LAND DISABILITY REINSURANCE
 MG = MORTGAGE GUARANTY
 MR = MECHANICAL REIMBURSEMENT REINSURANCE
 MS = MEDICAL SERVICE

 MT = MARINE AND TRANSPORTATION
 OS = OPTOMETRIC SERVICE
 PD = PREPAID DENTAL PLAN
 PI = PROPERTY
 PL = PREPAID LEGAL

 RG = DOMESTIC RISK RETENTION GROUP
 SU = SURETY
 TI = TITLE
 UR = UNAFFILIATED CREDIT LIFE AND DISABILITY REINSURANCE
 VA = VARIABLE ANNUITY

 VE = VEHICLE
 VL = VARIABLE LIFE
 UR = UNAFFILIATED CREDIT LIFE AND DISABILITY REINSURANCE
 VA = VARIABLE ANNUITY

Financial information is as of 12/31/2010 unless alternative fiscal year end is indicated. † Fiscal year financial information due August 1 or November 1, 2011 pursuant to A.R.S. § 20-1083. ‡ Financial information was not required during this period or is not available due to regulatory action or notification of merger or withdrawal.

INSURERS AUTHO			TELEPHONE	ASSETS	LIABILITIES	CAPITAL &	ARIZONA PREMIUMS	AUTHORIZED LINES
MOTORSPORT LIFE INS CO	AZ		(847) 572-6864	Fir	nancial Informatio			UR
MOUNTAIN LIFE INS CO	TN	80020	(423) 970-2800	7,822,978	4,496,520	3,326,458	0	DI LI
MOUNTAIN NATIONAL LIFE INS CO	AZ		(602) 254-5866	Fir	nancial Informatio	on Not Available	t	UR
MOUNTAIN STATES INDEMNITY CO	NM	10177	(505) 764-1400	64,706,487	25,929,233	38,777,254	0	CW MT PI SU VE
MOUNTAIN STATES MUTUAL CASUALTY CO	NM	14648	(505) 764-1400	162,555,783	84,168,179	78,387,604	0	CW MT PI SU VE
MOUNTAIN WEST FARM BUREAU MUTUAL INS CO	WY	29440	(307) 745-4835	343,200,625	182,778,404	160,422,223	552,402	CI PI VE
MSIIL CAPTIVE INS CO	AZ		Name changed	d 3/8/10, now knov	vn as PECONIC I	NDEMNITY CO		
MTL INS CO	IL	66427	(630) 990-1000	1,509,262,084	1,412,851,981	96,410,103	5,000,770	DI LI VL
MUNICH AMERICAN REASSURANCE CO	GA	66346	(770) 394-5665	6,349,892,924	5,620,496,770	729,396,154	0	DI LI
MUNICH REINSURANCE AMERICA, INC.	DE	10227	(609) 243-4200	17,411,367,921	13,021,068,733	4,390,299,189	0	CW DI MT PI SU VE
MUNICIPAL AND INFRASTRUCTURE ASSURANCE CORP	NY	13559	(212) 895-2020	75,146,631	51,321	75,095,310	0	SU
MUTUAL INS CO OF ARIZONA	AZ	32832	(602) 956-5276	995,076,690	575,109,550	419,967,140	138,261,587	CI
MUTUAL OF AMERICA LIFE INS CO	NY	88668	(212) 224-1600	13,656,895,024	12,822,247,297	834,647,727	19,984,396	DI LI VA VL
MUTUAL OF ENUMCLAW INS CO	WA	14761	(800) 366-5551	570,125,183	339,822,080	230,303,103	0	CI MT PI VE
MUTUAL OF OMAHA INS CO	NE	71412	(402) 342-7600	5,239,903,732	2,659,064,754	2,580,838,978	23,024,951	DI LI
NATIONAL AMERICAN INS CO	OK	23663	(405) 258-4262	148,071,937	92,605,595	55,466,342	11,906	CW MT PI SU VE
NATIONAL AMERICAN INS CO OF CALIFORNIA	CA	23671	(562) 279-1300	45,226,964	34,298,849	10,928,116	88	CW MT PI SU VE
NATIONAL BENEFIT LIFE INS CO	NY	61409	(718) 248-8000	479,321,614	316,072,378	163,249,236	405,313	DI LI
NATIONAL CASUALTY CO	WI	11991	(480) 365-4000	162,230,302	47,044,074	115,186,228	5,992,738	CW DI MT PI SU VE
NATIONAL CATHOLIC RRG, INC. (THE)	VT	10083	(802) 651-3351	64,633,223	45,894,172	18,739,051	0	CI
NATIONAL CONTINENTAL INS CO	NY	10243	(440) 461-5000	254,008,889	203,109,809	50,899,080	5,022	CI DI MT PI SU VE
NATIONAL CONTRACTORS INS CO, INC., A RRG	MT	12293	(714) 283-2066	19,392,709	15,564,536	3,828,173	344,836	CI
NATIONAL FARMERS UNION LIFE INS CO	TX	66540	(816) 391-2000	244,066,651	199,598,773	44,467,878	81,106	DI LI
NATIONAL FARMERS UNION PROPERTY AND CASUALTY CO	WI	16217	(608) 837-4440	265,212,427	192,902,062	72,310,366	238,399	CW DI MT PI SU VE
NATIONAL FIRE AND INDEMNITY EXCHANGE	MO	15679	(314) 832-1118	12,140,148	6,906,913	5,233,235	60,540	CI MT PI
NATIONAL FIRE INS CO OF HARTFORD	IL	20478	(312) 822-5000	137,688,510	25,456,314	112,232,197	10,326,375	CW DI MT PI SU VE
NATIONAL FOUNDATION LIFE INS CO	TX	98205	(817) 878-3300	35,022,374	26,069,398	8,952,976	144,688	DI LI
NATIONAL GENERAL ASSURANCE CO	MO	42447	(336) 770-3610	65,321,436	43,656,674	21,664,762	9,844,283	CI MT PI VE
NATIONAL GENERAL INS CO	MO	23728	(336) 770-3610	137,314,213	86,249,490	51,064,723	2,290,255	CI PI VE
NATIONAL GUARANTY INS CO	AZ	12068	(800) 375-8188	23,265,878	12,147,002	11,118,876	134,861	CI DI MT PI SU VE
NATIONAL GUARDIAN LIFE INS CO	WI	66583	(608) 257-5611	2,043,181,390	1,846,816,237	196,365,153	3,876,688	DI LI
NATIONAL HEALTH INS CO	TX	82538	(713) 935-4800	17,739,906	7,470,951	10,268,955	380,936	DI LI
NATIONAL HOME INS. CO., A RRG	CO	44016	(720) 747-6000	68,845,160	45,208,971	23,636,189	92,594	CI
NATIONAL INDEMNITY CO	NE	20087	(402) 536-3000	111,644,977,716	43,207,923,401	68,437,054,315	2,312,475	CW DI MT PI SU VE
NATIONAL INDEPENDENT TRUCKERS INS. CO., A RRG	SC	11197	(843) 766-2327	8,006,636	3,004,212	5,002,424	15,169	CI VE
NATIONAL INS ASSOCIATION	IN	27944	(617) 357-9500	12,373,770	116,981	12,256,789	0	VE
NATIONAL INTERSTATE INS CO	ОН	32620	(330) 659-8900	799,563,212	525,916,352	273,646,860	5,106,708	CW MT PI SU VE
NATIONAL LIABILITY & FIRE INS CO	CT	20052	(402) 536-3000	1,206,088,259	574,952,325	631,135,934	1,515,618	CW MT PI VE
NATIONAL LIFE INS CO	VT	66680	(802) 229-3333	8,656,523,804	7,520,346,624	1,136,177,180	5,196,989	DI LI VA VL

Company Names: Authorized Lines:

 CO = COMPANY
 CORP = CORPORATION
 INS = INSURANCE
 RRG = RISK RETENTION GROUP

 CE = CERTIFICATE OF EXEMPTION (WITH LINES OF AUTHORITY)
 CI = CASUALTY
 CP = CAPTIVE INSURER
 CW = CASUALTY WITH WORKERS' COMPENSATION
 DI = DISABILITY
 DS = DENTAL SERVICE

 HC = HEALTH CARE SERVICES ORGANIZATION
 HS = HOSPITAL SERVICE
 LC = LIFE CARE PROVIDER
 LP = LIFE CARE PROVIDER PROVISIONAL PERMIT

 LI = LIFE
 LR = LIFE AND DISABILITY REINSURANCE
 MG = MORTGAGE GUARANTY
 MR = MECHANICAL REIMBURSEMENT REINSURANCE
 MS = MEDICAL SERVICE

 MT = MARINE AND TRANSPORTATION OS = OPTOMETRIC SERVICE
 PD = PREPAID DENTAL PLAN
 PI = PROPERTY
 PL = PREPAID LEGAL

 RG = DOMESTIC RISK RETENTION GROUP
 SU = SURETY
 TI = TITLE
 UR = UNAFFILIATED CREDIT LIFE AND DISABILITY REINSURANCE
 VA = VARIABLE ANNUITY

 VE = VEHICLE
 VL = VARIABLE LIFE
 UR = UNAFFILIATED CREDIT LIFE AND DISABILITY REINSURANCE
 VA = VARIABLE ANNUITY

Financial information is as of 12/31/2010 unless alternative fiscal year end is indicated. † Fiscal year financial information due August 1 or November 1, 2011 pursuant to A.R.S. § 20-1083. ‡ Financial information was not required during this period or is not available due to regulatory action or notification of merger or withdrawal.

NAME	DOMICILE	NAIC #	TELEPHONE	ASSETS	LIABILITIES	CAPITAL & SURPLUS	ARIZONA A	AUTHORIZED LINES
NATIONAL LLOYDS INS CO	TX	15474	(254) 399-0626	177,309,829	83,229,200	94,080,629	1,542	CI PI VE
NATIONAL MEDICAL PROFESSIONAL RRG, INC	SC	12529	(843) 614-3135	5,615,059	2,746,744	2,868,315	155,734	CI
NATIONAL MUTUAL BENEFIT	WI	56073	(608) 833-1936	277,768,734	251,515,103	26,253,630	98,968	DI LI
NATIONAL PROTECTIVE LIFE INS CO	AZ	63347	(602) 200-6900	2,207,940	145,663	2,062,276	0	LR
NATIONAL PUBLIC FINANCE GUARANTEE CORP	NY	23825	(914) 273-4545	7,289,955,528	6,382,235,984	907,719,544	0	SU
NATIONAL REINSURANCE CORP	DE	34835	(203) 328-5000	413,507,725	130,117,999	283,389,726	0	CI DI MT PI SU
NATIONAL SECURITY LIFE AND ANNUITY CO	NY	85472	(877) 446-6060	197,852,046	181,770,270	16,081,764	0	LI
NATIONAL SERVICE CONTRACT INS CO RRG, INC.	DC	10234	(202) 471-5944	14,502,887	2,058,792	12,444,095	71,222	CI
NATIONAL SPECIALTY INS CO	TX	22608	(817) 265-2000	33,115,004	14,996,635	18,118,369	2,141,406	CI MT PI VE
NATIONAL SURETY CORP	IL	21881	(415) 899-2817	482,066,645	346,210,013	135,856,632	6,458,753	CW DI MT PI SU VE
NATIONAL TEACHERS ASSOCIATES LIFE INS CO	TX	87963	(972) 532-2100	309,357,588	264,877,594	44,479,994	40,512	DI LI
NATIONAL TITLE INS OF NEW YORK INC.	NY	51020	(949) 936-2740	57,780,753	39,049,598	18,731,155	18,930,090	TI
NATIONAL TRUST INS CO	IN	20141	(941) 907-3224	31,120,239	(2,735,864)	33,856,103	0	CW MT PI SU VE
NATIONAL UNION FIRE INS CO OF PITTSBURGH, PA	PA	19445	(212) 770-7000	32,248,074,408	19,507,258,897	12,740,815,511	90,761,158	CW DI MT PI SU VE
NATIONAL WESTERN LIFE INS CO	CO	66850	(512) 836-1010	7,782,947,712	6,904,496,638	878,451,074	110,446,539	DI LI
NATIONWELD RRG, INC.	DC	12579	(202) 471-5944	1,462,523	221,899	1,240,624	0	CI
NATIONWIDE AFFINITY INS CO OF AMERICA	ОН	26093	(614) 249-7111	59,025,999	47,222,206	11,803,793	4,016,368	CW DI MT PI SU VE
NATIONWIDE AGRIBUSINESS INS CO	IA	28223	(614) 249-7111	179,698,587	117,163,022	62,535,565	2,884,808	CW MT PI SU VE
NATIONWIDE ASSURANCE CO	WI	10723	(614) 249-7111	61,265,910	3,072,266	58,193,644	0	VE
NATIONWIDE INS CO OF AMERICA	WI	25453	(614) 249-7111	261,649,895	162,042,093	99,607,802	32,302,774	CI MT PI VE
NATIONWIDE LIFE AND ANNUITY INS CO	ОН	92657	(614) 249-8153	5,431,244,774	5,144,032,326	287,212,448	17,747,585	DI LI VA VL
NATIONWIDE LIFE INS CO	OH	66869	(614) 249-7111	95,838,821,062	92,153,303,186	3,685,517,876	384,311,543	DI LI VA VL
NATIONWIDE MUTUAL FIRE INS CO	OH	23779	(614) 249-7111	4,356,900,677	2,130,944,152	2,225,956,525	3,047,127	CW DI MT PI SU VE
NATIONWIDE MUTUAL INS CO	ОН	23787	(614) 249-7111	28,204,640,921	17,618,496,282	10,586,144,639	14,499,967	CW DI MT PI SU VE
NATIONWIDE PROPERTY AND CASUALTY INS CO	ОН	37877	(614) 249-7111	170,447,235	118,917,964	51,529,271	45	CW DI MT PI SU VE
NAU COUNTRY INS CO	MN	25240	(763) 427-3770	492,741,805	199,435,192	293,306,613	2,082,823	CI MT PI SU VE
NAUTILUS INS CO	AZ	17370	(480) 951-0905	1,544,170,038	942,972,423	601,197,615	1,252,763	CW MT PI SU VE
NAVIGATORS INS CO	NY	42307	(914) 934-8999	1,823,743,709	1,136,824,347	686,919,362	6,306,733	CI DI MT PI SU VE
NCMIC INS CO	IA	15865	(515) 313-4500	539,090,272	356,750,238	182,340,034	1,949,085	CI
NETHERLANDS INS CO, THE	NH	24171	(617) 357-9500	486,256,816	333,802,892	152,453,924	52,518	CI MT PI SU VE
NEVADA GENERAL INS CO	NV	10007	(702) 367-9616	27,182,435	9,537,736	17,644,699	311,452	CI MT PI SU VE
NEW BREMEN LIFE INS CO	AZ		(602) 254-5866	Fir	nancial Informatio	on Not Available	†	UR
NEW ENGLAND INS CO	СТ	21830	(617) 526-8500	318,759,588	11,950,517	306,809,071	0	CI MT PI SU VE
NEW ENGLAND LIFE INS CO	MA	91626	(617) 578-2000	11,085,508,825	10,493,512,146	591,996,679	10,190,184	DI LI VA VL
NEW ENGLAND REINSURANCE CORP	СТ	41629	(617) 526-8500	142,101,008	9,224,673	132,876,335	0	CI MT PI SU VE
NEW ERA LIFE INS CO	TX	78743	(281) 368-7200	344,289,169	296,070,296	48,218,873	92,234	DI LI
NEW HAMPSHIRE INS CO	PA	23841	(212) 770-7000	3,534,440,637	2,519,103,583	1,015,337,054	22,672,972	CW DI MT PI SU VE
NEW HOME WARRANTY INS CO., A RRG	DC	13792	(720) 747-6000	8,749,494	3,138,140	5,611,354	56,324	CI
NEW MEXICO FOUNDATION INS CO	NM	23051	(505) 345-7260	19,009,647	3,696,011	15,313,636	0	CW MT PI SU VE

Company Names: Authorized Lines:

 CO = COMPANY
 CORP = CORPORATION
 INS = INSURANCE
 RRG = RISK RETENTION GROUP

 CE = CERTIFICATE OF EXEMPTION (WITH LINES OF AUTHORITY)
 CI = CASUALTY
 CP = CAPTIVE INSURER
 CW = CASUALTY WITH WORKERS' COMPENSATION
 DI = DISABILITY
 DS = DENTAL SERVICE

 HC = HEALTH CARE SERVICES ORGANIZATION
 HS = HOSPITAL SERVICE
 LC = LIFE CARE PROVIDER
 LP = LIFE CARE PROVIDER PROVISIONAL PERMIT

 LI = LIFE LAND DISABILITY REINSURANCE
 MG = MORTGAGE GUARANTY
 MR = MECHANICAL REIMBURSEMENT REINSURANCE
 MS = MEDICAL SERVICE

 MT = MARINE AND TRANSPORTATION
 OS = OPTOMETRIC SERVICE
 PD = PREPAID DENTAL PLAN
 PI = PROPERTY
 PL = PREPAID LEGAL

 RG = DOMESTIC RISK RETENTION GROUP
 SU = SURETY
 TI = TITLE
 UR = UNAFFILIATED CREDIT LIFE AND DISABILITY REINSURANCE
 VA = VARIABLE ANNUITY

 VE = VEHICLE
 VL = VARIABLE LIFE
 UR = UNAFFILIATED CREDIT LIFE AND DISABILITY REINSURANCE
 VA = VARIABLE ANNUITY

Financial information is as of 12/31/2010 unless alternative fiscal year end is indicated. † Fiscal year financial information due August 1 or November 1, 2011 pursuant to A.R.S. § 20-1083. ‡ Financial information was not required during this period or is not available due to regulatory action or notification of merger or withdrawal.

INSURERS AUTHORIZI			TELEPHONE	ASSETS	LIABILITIES	CAPITAL &	ARIZONA PREMIUMS	AUTHORIZED LINES
NEW SUTLIFF WARRANTY CO	AZ	11226	(602) 439-4322	2,444,150	1,552,184	891,966	0	MR
NEW YORK LIFE AGENTS REINSURANCE CO	AZ	68723	(602) 648-4040	22,880,549	4,435,399	18,445,150	0	LR
NEW YORK LIFE INS AND ANNUITY CORP	DE	91596	(212) 576-7000	97,717,131,064	92,292,865,888	5,424,265,176	205,581,894	DI LI VA VL
NEW YORK LIFE INS CO	NY	66915	(212) 576-7000	122,007,530,370	107,290,683,935	14,716,846,435	93,315,116	DI LI
NEW YORK MARINE AND GENERAL INS CO	NY	16608	(212) 551-0600	622,200,835	436,716,525	185,484,310	596,447	MT PI VE
NEWPORT INS CO	AZ	24848	(949) 222-8000	187,509,980	78,514,797	108,995,183	2,357,211	CI PI VE
NGM INS CO	FL	14788	(877) 927-5672	2,010,409,468	1,248,409,089	762,000,379	4,652,216	CW MT PI SU VE
NIPPON LIFE INS CO OF AMERICA	IA	81264	(212) 682-3000	167,903,024	46,621,493	121,281,531	0	DI LI VA
NIPPONKOA INS CO, LIMITED (U.S. BRANCH)	JAPAN	27073	(212) 405-1650	235,664,396	147,328,804	88,335,592	14,641	CW MT PI SU VE
NORCAL MUTUAL INS CO	CA	33200	(415) 397-9700	1,225,535,778	643,090,580	582,445,198	0	CI
NORGUARD INS CO	PA	31470	(800) 673-2465	413,303,605	297,023,704	116,279,901	215,556	CW DI MT PI SU VE
NORTH AMERICAN CO FOR LIFE AND HEALTH INS	IA	66974	(877) 586-0240	10,363,207,918	9,596,233,547	766,974,372	67,714,851	DI LI
NORTH AMERICAN ELITE INS CO	NH	29700	(603) 644-6600	46,354,100	12,270,026	34,084,074	(1,149)	CW DI MT PI SU VE
NORTH AMERICAN NATIONAL RE INS CO	AZ	60118	(303) 709-2090	29,438,585	24,814,381	4,624,205	0	LR
NORTH AMERICAN SPECIALTY INS CO	NH	29874	(603) 644-6600	472,982,553	156,243,359	316,739,194	1,447,160	CW DI MT PI SU VE
NORTH AMERICAN TITLE INS CO	CA	50130	(305) 229-6500	72,990,462	28,150,655	44,839,807	1,876,452	TI
NORTH CAROLINA MUTUAL LIFE INS CO	NC	67032	(919) 682-9201	152,063,977	144,140,958	7,923,019	457	DI LI
NORTH COAST LIFE INS CO	WA	67059	(509) 838-4235	130,474,069	125,097,431	5,376,638	757,299	DI LI
NORTH POINTE INS CO	PA	27740	(212) 422-1212	114,307,178	70,420,358	43,886,820	65,470	CW MT PI
NORTH RIVER INS CO	NJ	21105	(973) 490-6600	880,495,501	480,637,342	399,858,159	1,681,495	CW DI MT PI SU VE
NORTHBROOK INDEMNITY CO	IL	36455	(847) 402-5000	38,296,280	211,242	38,085,038	269,963	CW DI MT PI SU VE
NORTHERN ASSURANCE CO OF AMERICA, THE	MA	38369	(781) 332-7000	155,236,163	97,674,144	57,562,019	478,189	CW DI MT PI SU VE
NORTHERN INS CO OF NEW YORK	NY	19372	(847) 605-6000	44,047,995	13,811,168	30,236,827	588,658	CW DI MT PI SU VE
NORTHLAND CASUALTY CO	CT	24031	(860) 277-0111	103,159,912	68,347,705	34,812,206	66,815	CI MT PI VE
NORTHLAND INS CO	CT	24015	(860) 277-0111	1,183,720,070	611,077,567	572,642,503	4,997,777	CI MT PI SU VE
NORTHWEST G.F. MUTUAL INS CO	SD	14885	(605) 284-2683	11,390,257	7,050,169	4,340,089	0	CI PI VE
NORTHWESTERN ARIZONA REGIONAL INS CO, INC. FY Ending 06/30/2	2010 AZ		(602) 222-2121	Fi	inancial Informati	on Not Available		CP
NORTHWESTERN LONG TERM CARE INS CO	WI	69000	(414) 665-2510	926,197,529	776,549,312	149,648,217	2,529,279	DI LI
NORTHWESTERN MUTUAL LIFE INS CO, THE	WI	67091	(414) 271-1444	179,289,365,990	164,904,133,968	14,385,232,022	118,177,746	DI LI VA VL
NORTHWESTERN NATIONAL INS CO. OF MILWAUKEE, WI	WI	23914	(513) 425-5899	53,070,512	48,015,810	5,054,702	0	REHABILITATION
NOVA CASUALTY CO	NY	42552	(716) 856-3722	100,607,162	12,206,387	88,400,775	3,668,133	CW DI MT PI SU VE
NOVUS INS CO(RRG)	SC	10752	(843) 573-4676	21,081,878	18,483,105	2,598,773	118,360	CI
NW RE, LIMITED FY Ending 08/31/2	2010 AZ		(602) 337-6302	Fi	inancial Informati	on Not Available		CP
NYLIFE INS CO OF ARIZONA	AZ	81353	(212) 576-7000	195,310,297	137,111,706	58,198,591	1,816,873	DI LI VA VL
OCCIDENTAL FIRE & CASUALTY CO OF NORTH CAROLINA	NC	23248	(919) 833-1600	273,463,360	152,752,884	120,710,476	4,852,576	CW DI MT PI SU VE
OCCIDENTAL LIFE INS CO OF NORTH CAROLINA	TX	67148	(254) 297-2775	265,912,652	230,302,808	35,609,844	337,632	DI LI
	SC	12189	(843) 766-2327	63,716,276	46,925,599	16,790,677	1,007,003	CI
OCEANUS INS CO, A RRG	50		(
OCEANUS INS CO, A RRG ODANA LIFE REINSURANCE CO	AZ		(602) 200-6900		nancial Informatio			UR

Company Names: Authorized Lines:

 CO = COMPANY
 CORP = CORPORATION
 INS = INSURANCE
 RRG = RISK RETENTION GROUP

 CE = CERTIFICATE OF EXEMPTION (WITH LINES OF AUTHORITY)
 CI = CASUALTY
 CP = CAPTIVE INSURER
 CW = CASUALTY WITH WORKERS' COMPENSATION
 DI = DISABILITY
 DS = DENTAL SERVICE

 HC = HEALTH CARE SERVICES ORGANIZATION
 HS = HOSPITAL SERVICE
 LC = LIFE CARE PROVIDER
 LP = LIFE CARE PROVIDER PROVISIONAL PERMIT

 LI = LIFE
 LR = LIFE AND DISABILITY REINSURANCE
 MG = MORTGAGE GUARANTY
 MR = MECHANICAL REIMBURSEMENT REINSURANCE
 MS = MEDICAL SERVICE

 MT = MARINE AND TRANSPORTATION OS = OPTOMETRIC SERVICE
 PD = PREPAID DENTAL PLAN
 PI = PROPERTY
 PL = PREPAID LEGAL

 RG = DOMESTIC RISK RETENTION GROUP
 SU = SURETY
 TI = TITLE
 UR = UNAFFILIATED CREDIT LIFE AND DISABILITY REINSURANCE
 VA = VARIABLE ANNUITY

 VE = VEHICLE
 VL = VARIABLE LIFE
 UR = UNAFFILIATED CREDIT LIFE AND DISABILITY REINSURANCE
 VA = VARIABLE ANNUITY

Financial information is as of 12/31/2010 unless alternative fiscal year end is indicated. † Fiscal year financial information due August 1 or November 1, 2011 pursuant to A.R.S. § 20-1083. ‡ Financial information was not required during this period or is not available due to regulatory action or notification of merger or withdrawal.

INSURERS AUTHORI	ZED IN A	ARIZO	NA AS OF I	DECEMBER	31, 2010 - (c	ontinued)		
NAME	DOMICILE	NAIC #	TELEPHONE	ASSETS	LIABILITIES	CAPITAL & SURPLUS	ARIZONA A	AUTHORIZED LINES
OHIC INS CO	OH	35602	(614) 221-7777	200,821,525	98,052,318	102,769,207	0	CI DI PI VE
OHIO CASUALTY INS CO, THE	OH	24074	(617) 357-9500	4,842,037,189	3,724,882,476	1,117,154,713	3,678,337	CW DI MT PI SU VE
OHIO FARMERS INS CO	OH	24104	(330) 887-0101	1,661,104,519	278,205,565	1,382,898,954	8,475	CW DI MT PI SU VE
OHIO INDEMNITY CO	OH	26565	(614) 228-2800	98,304,313	53,102,172	45,202,141	147,600	CI MT SU VE
OHIO NATIONAL LIFE ASSURANCE CORP	OH	89206	(513) 794-6100	3,169,590,594	2,918,413,310	251,177,285	4,017,041	DI LI VL
OHIO NATIONAL LIFE INS CO, THE	OH	67172	(513) 794-6100	17,968,158,037	17,107,457,137	860,700,900	29,076,507	DI LI VA VL
OHIO SECURITY INS CO	OH	24082	(617) 357-9500	20,003,169	5,688,142	14,315,027	2,379	CW MT PI SU VE
OHIO STATE LIFE INS CO, THE	TX	67180	(816) 391-2000	11,603,430	2,499,014	9,104,416	561,194	DI LI
OHSU INS CO FY Ending 06/3	80/2010 AZ		(602) 337-6302	Fi	nancial Informati	on Not Available	9	CP
OLD AMERICAN INS CO	МО	67199	(816) 753-7000	240,041,431	221,644,676	18,396,760	1,629,310	DI LI
OLD RELIANCE INS CO	AZ	67253	(719) 457-7562	4,398,101	2,733,622	1,664,479	625,678	DI LI
OLD REPUBLIC GENERAL INS CORP	IL	24139	(312) 346-8100	1,127,300,949	824,599,052	302,701,897	3,419,377	CW DI MT PI SU VE
OLD REPUBLIC INS CO	PA	24147	(724) 834-5000	2,469,368,240	1,600,046,736	869,321,504	18,029,180	CW DI MT PI SU VE
OLD REPUBLIC LIFE INS CO	IL	67261	(312) 726-0309	149,125,188	108,491,081	40,634,107	540,899	DI LI
OLD REPUBLIC MERCANTILE INS CO	IL	33715	(312) 346-8100	3,089,510	141	3,089,369	0	CW MT PI VE
OLD REPUBLIC NATIONAL TITLE INS CO	MN	50520	(612) 371-1111	674,680,222	473,673,722	201,006,500	40,528,229	TI
OLD REPUBLIC SECURITY ASSURANCE CO	AZ	35424	(918) 307-1000	53,430,656	13,581,174	39,849,482	0	CI DI MT PI SU VE
OLD REPUBLIC SURETY CO	WI	40444	(262) 797-2640	102,399,616	56,636,713	45,762,903	977,641	SU
OLD UNITED CASUALTY CO	KS	37060	(913) 432-6400	444,486,490	216,905,866	227,580,624	2,330,305	CI DI MT PI SU VE
OLD UNITED LIFE INS CO	AZ	76007	(602) 230-1051	75,897,030	34,135,209	41,761,821	436,251	DI LI
OLYMPIA RRG, INC.	AZ	13062	(602) 427-3251	2,012,531	1,303,759	708,772	0	RG
OM FINANCIAL LIFE INS CO	MD	63274	(410) 895-0100	16,386,057,523	15,483,939,380	902,118,143	42,973,599	DI LI VA VL
OMAHA INDEMNITY CO, THE	WI	12254	(402) 351-5468	18,191,496	4,717,423	13,474,073	0	CI DI MT PI SU VE
OMAHA INS CO	NE	13100	(402) 342-7600	10,503,798	18,413	10,485,385	0	DI
OMNI INS CO	IL	39098	(217) 525-0700	181,883,365	93,164,762	88,718,603	78,102	CI MT PI VE
OMS NATIONAL INS CO, RRG	IL	44121	(847) 384-0041	333,315,844	201,719,408	131,596,436	1,237,928	CI
ONEBEACON AMERICA INS CO	MA	20621	(781) 332-7000	485,710,693	321,942,495	163,768,198	11,115,991	CW DI MT PI SU VE
ONEBEACON INS CO	PA	21970	(781) 332-7000	2,351,767,646	1,429,726,133	922,041,513	880,013	CW MT PI SU VE
ONECIS INS CO	IL	15385	(954) 233-0257	14,109,129	2,269,362	11,839,767	0	CI
ONENATION INS CO	IN	85286	(317) 488-6000	78,409,346	310,358	78,098,988	599	DI LI
OOIDA *	VT	10353	(202) 471-5944	56,534,877	36,489,778	20,045,099	187,920	CI VE
OPHTHALMIC MUTUAL INS. CO., RRG	VT	44105	(802) 863-5774	221,950,157	89,064,145	132,886,012	2,084,346	CI
OPTICARE PLUS VISION PLANS *	UT	12533	(801) 886-2020	895,509	122,995	772,514	0	DI
OPTIMUM RE INS CO	TX	88099	(214) 528-2020	84,793,949	59,129,261	25,664,688	0	DI LI
ORANGE COUNTY MEDICAL RECIPROCAL INS CO., A RRG	AZ	12183	(941) 955-0793	4,762,654	2,233,792	2,528,862	0	RG
ORANGE SECURITY LIFE INS CO	AZ		(402) 397-1111	Fin	ancial Informatio	n Not Available	†	UR
ORDER OF UNITED COMMERCIAL TRAVELERS OF AMERICA, TH	е он	56383	(614) 487-9680	23,014,973	11,038,584	11,976,389	3,739,659	DI LI
ORDINARY MUTUAL, A RRG CORP	VT	10171	(802) 264-4592	42,945,403	27,380,634	15,564,769	723,032	CI
OSPREY INS CO	AZ		(480) 563-2315	Fi	nancial Informati	on Not Available		CP

Company Names: Authorized Lines:

 CO = COMPANY
 CORP = CORPORATION
 INS = INSURANCE
 RRG = RISK RETENTION GROUP

 CE = CERTIFICATE OF EXEMPTION (WITH LINES OF AUTHORITY)
 CI = CASUALTY
 CP = CAPTIVE INSURER
 CW = CASUALTY WITH WORKERS' COMPENSATION
 DI = DISABILITY
 DS = DENTAL SERVICE

 HC = HEALTH CARE SERVICES ORGANIZATION
 HS = HOSPITAL SERVICE
 LC = LIFE CARE PROVIDER
 LP = LIFE CARE PROVIDER PROVISIONAL PERMIT

 LI = LIFE
 LR = LIFE AND DISABILITY REINSURANCE
 MG = MORTGAGE GUARANTY
 MR = MECHANICAL REIMBURSEMENT REINSURANCE
 MS = MEDICAL SERVICE

 MT = MARINE AND TRANSPORTATION
 OS = OPTOMETRIC SERVICE
 PD = PREPAID DENTAL PLAN
 PI = PROPERTY
 PL = PREPAID LEGAL

 RG = DOMESTIC RISK RETENTION GROUP
 SU = SURETY
 TI = TITLE
 UR = UNAFFILIATED CREDIT LIFE AND DISABILITY REINSURANCE
 VA = VARIABLE ANNUITY

 VE = VEHICLE
 VL = VARIABLE LIFE
 UR = UNAFFILIATED CREDIT LIFE AND DISABILITY REINSURANCE
 VA = VARIABLE ANNUITY

Financial information is as of 12/31/2010 unless alternative fiscal year end is indicated. † Fiscal year financial information due August 1 or November 1, 2011 pursuant to A.R.S. § 20-1083. ‡ Financial information was not required during this period or is not available due to regulatory action or notification of merger or withdrawal.

INSURERS AUT			NA AS OF I TELEPHONE	ASSETS	31, 2010 - (c LIABILITIES	CAPITAL &		AUTHORIZED LINES
OWNERS INS CO	ОН	22700	(517) 323-1200	2,838,374,083	1,847,551,698	SURPLUS 990,822,386	PREMIUMS 44,153,901	CW MT PI SU VE
OXFORD LIFE INS CO	AZ		(888) 757-3732	572,311,637	445,489,810	126,821,827	2,503,790	DILI
OZARK NATIONAL LIFE INS CO	MO		(816) 842-6300	669,043,716	554,163,594	114,880,122	408,312	DI LI
PACIFIC CAPTIVE INS CO, INC.	AZ		(480) 682-4985		nancial Informatio			СР
PACIFIC CENTURY LIFE INS CORP	AZ		(602) 200-6900	324,801,333	3,443,638	321,357,692	0	DILI
PACIFIC COMPENSATION INS CO	CA		(818) 575-8500	312,848,514	179,458,948	133,389,566	(712)	CW
PACIFIC COMPENSATION INS CO	PA		(215) 640-1000	2,747,755,018	1,769,944,298	977,810,720	43,014	CW DI MT PI SU VE
PACIFIC GUARDIAN LIFE INS CO, LTD.	Н		(808) 955-2236	448,373,865	352,001,055	96,372,811	208,499	DI LI
PACIFIC INDEMNITY CO	WI		(908) 903-2000	6,207,721,710	3,783,579,441	2,424,142,269	27,982,194	CW DI MT PI SU VE
PACIFIC LIFE & ANNUITY CO	AZ		(800) 800-7946	4,285,374,239	3,861,425,877	423,948,362	386,333	DI LI VA VL
PACIFIC LIFE INS CO	NE		(949) 219-3011	98,780,897,669	92,914,208,696	5,866,688,974	91,694,776	DI LI VA VL
PACIFIC SPECIALTY INS CO	CA		(650) 780-4800	283,467,264	129,693,407	153,773,856	8,063,846	CI MT PI VE
PACIFIC STAR INS CO	WI		(858) 527-3655	10,465,178	3,240,737	7,224,441	309,721	CI MT PI VE
PACIFICARE LIFE AND HEALTH INS CO	IN		(714) 226-3361	848,314,792	170,685,500	677,629,292	(517,014)	DI LI
PACIFICARE LIFE ASSURANCE CO	CO		(714) 226-3849	80,593,539	7,366,209	73,227,330	2,163,509	DILI
PACIFICARE OF ARIZONA, INC.	AZ		(714) 226-3881	192,972,491	92,496,921		1,043,236,066	HC
PACO ASSURANCE CO, INC.	IL	10222	(615) 371-8776	65,439,118	42,000,073	23,439,045	227,946	CI
	nding 09/30/2010 AZ		(480) 563-2315	Fi	nancial Informatio	on Not Available	9	СР
PAN-AMERICAN ASSURANCE CO	LA	93459	(504) 566-1300	20,894,317	5,508,983	15,385,333	191,647	DI LI
PAN-AMERICAN LIFE INS CO	LA	67539	(504) 566-1300	1,487,680,007	1,230,932,873	256,747,134	1,235,800	DI LI VA
PARAGON INS CO	AZ		(602) 427-3251	Fi	nancial Informatio	on Not Available	;	CP
PARATRANSIT INS CO, A MUTUAL RISK RETENTION	TN	44130	(802) 229-5042	22,091,115	13,539,170	8,551,945	0	CI
PARIS RE AMERICA INS CO	DE	11835	(305) 377-1292	327,297,850	177,915,764	149,382,086	0	CI DI MT PI SU VE
PARK AVENUE LIFE INS CO	DE	60003	(212) 598-8829	319,723,309	254,827,224	64,896,084	5,971	DI LI
PARKER CENTENNIAL ASSURANCE CO	WI	71099	(715) 346-6000	73,004,485	30,563,620	42,440,866	0	DI LI
PARTNER REINSURANCE CO OF THE U.S.	NY	38636	(203) 485-4200	3,682,911,868	2,485,942,852	1,196,969,016	0	CW DI MT PI SU VE
PARTNERRE INS CO OF NEW YORK	NY	10006	(203) 485-4200	122,870,033	12,997,233	109,872,800	0	CW MT PI SU VE
PATHFINDER INS CO	CO	22250	(802) 652-1556	8,674,880	403,192	8,271,689	0	CI VE
PATRIOT GENERAL INS CO	WI	23442	(715) 346-6000	24,942,558	1,259,052	23,683,506	9,025	CI MT PI VE
PAUL REVERE LIFE INS CO	MA	67598	(423) 755-1011	4,678,402,839	4,258,900,381	419,502,458	4,725,047	DI LI
PAUL REVERE VARIABLE ANNUITY INS CO	MA	67601	(423) 755-1011	51,632,397	16,552,408	35,079,989	82,029	DI LI
PCH MUTUAL INS CO, INC. A RISK RETENTION GRP	DC	11973	(202) 471-5944	10,372,647	7,853,118	2,519,529	34,333	CI
PCR INS CO	AZ		(602) 427-3251	Fi	nancial Informatio	on Not Available	;	CP
PEACHTREE CASUALTY INS CO	FL	25755	(770) 436-7575	14,303,125	8,296,979	6,006,146	0	VE
PEAK PROPERTY AND CASUALTY INS CORP	WI	18139	(715) 346-6000	31,203,963	8,578,186	22,625,778	23,385,510	CI MT PI VE
PECONIC INDEMNITY CO FY E	nding 11/30/2010 AZ		(602) 427-3234	Fi	nancial Informatio	on Not Available		CP
PEDIATRICIANS INS RISK RETENTION GRP. OF AMERICA	A DC	11772	(202) 471-5944	1,706,932	1,056,198	650,734	0	CI
PEERLESS INDEMNITY INS CO	IL	18333	(617) 357-9500	784,126,663	549,068,004	235,058,659	36,296,497	CW MT PI SU VE

Company Names: Authorized Lines:

 CO = COMPANY
 CORP = CORPORATION
 INS = INSURANCE
 RRG = RISK RETENTION GROUP

 CE = CERTIFICATE OF EXEMPTION (WITH LINES OF AUTHORITY)
 CI = CASUALTY
 CP = CAPTIVE INSURER
 CW = CASUALTY WITH WORKERS' COMPENSATION
 DI = DISABILITY
 DS = DENTAL SERVICE

 HC = HEALTH CARE SERVICES ORGANIZATION
 HS = HOSPITAL SERVICE
 LC = LIFE CARE PROVIDER
 LP = LIFE CARE PROVIDER PROVISIONAL PERMIT

 LI = LIFE
 LR = LIFE AND DISABILITY REINSURANCE
 MG = MORTGAGE GUARANTY
 MR = MECHANICAL REIMBURSEMENT REINSURANCE
 MS = MEDICAL SERVICE

 MT = MARINE AND TRANSPORTATION OS = OPTOMETRIC SERVICE
 PD = PREPAID DENTAL PLAN
 PI = PROPERTY
 PL = PREPAID LEGAL

 RG = DOMESTIC RISK RETENTION GROUP
 SU = SURETY
 TI = TITLE
 UR = UNAFFILIATED CREDIT LIFE AND DISABILITY REINSURANCE
 VA = VARIABLE ANNUITY

 VE = VEHICLE
 VL = VARIABLE LIFE
 UR = UNAFFILIATED CREDIT LIFE AND DISABILITY REINSURANCE
 VA = VARIABLE ANNUITY

Financial information is as of 12/31/2010 unless alternative fiscal year end is indicated. † Fiscal year financial information due August 1 or November 1, 2011 pursuant to A.R.S. § 20-1083. ‡ Financial information was not required during this period or is not available due to regulatory action or notification of merger or withdrawal.

INSURERS AUTHO			TELEPHONE	ASSETS	LIABILITIES	CAPITAL & SURPLUS	ARIZONA /	AUTHORIZED LINES
PEKIN FINANCIAL LIFE INS CO	AZ	72362	(480) 429-5000	582,577	190,736	391,841	0	LR
PEKIN INS CO	IL	24228	(309) 346-1161	245,852,707	148,033,070	97,819,637	0	CW MT PI SU VE
PEKIN LIFE INS CO	IL	67628	(309) 346-1161	1,095,893,479	982,951,004	112,942,473	291,515	DI LI
PENN INS AND ANNUITY CO, THE	DE	93262	(215) 956-9177	1,275,848,716	1,170,728,301	105,120,415	2,731,424	DI LI VA VL
PENN MUTUAL LIFE INS CO, THE	PA	67644	(215) 956-8000	12,217,488,051	10,696,556,336	1,520,931,715	34,626,975	DI LI VA VL
PENN TREATY NETWORK AMERICA INS CO	PA	63282	(610) 965-2222	Fin	ancial Informatio	n Not Available	‡	REHABILITATION
PENN-AMERICA INS CO	PA	32859	(610) 664-1500	320,762,730	126,774,012	193,988,718	11,911	CW MT PI VE
PENN-OHIO LIFE INS CO	AZ		(602) 427-3251	Fi	nancial Informati	on Not Available	9	CP
PENNSYLVANIA GENERAL INS CO	PA	21962	(781) 332-7000	295,121,247	195,433,103	99,688,144	0	CW MT PI SU VE
PENNSYLVANIA LIFE INS CO	PA	67660	(407) 995-8000	789,283,812	520,415,636	268,868,176	8,231,306	DI LI
PENNSYLVANIA LUMBERMENS MUTUAL INS CO	PA	14974	(215) 625-9233	335,864,039	223,092,408	112,771,631	956,077	CW MT PI SU VE
PENNSYLVANIA MANUFACTURERS' ASSOCIATION INS CO.	PA	12262	(610) 397-5000	715,254,885	476,464,774	238,790,111	1,954,495	CW MT PI VE
PENNSYLVANIA MANUFACTURERS INDEMNITY CO	PA	41424	(610) 397-5000	190,630,188	108,571,565	82,058,623	500,902	CW DI MT PI SU VE
PENNSYLVANIA NATIONAL MUTUAL CASUALTY INS CO	PA	14990	(717) 234-4941	1,126,921,544	639,773,221	487,148,323	3,162	CW DI MT PI SU VE
PERICO LIFE INS CO	DE	85561	(314) 965-5675	70,757,582	20,359,312	50,398,270	397,370	DI LI
PERIMETER INS CO, INC.	AZ		(303) 388-5688	Fi	nancial Informati	on Not Available)	CP
PERMANENT GENERAL ASSURANCE CORP	OH	37648	(615) 744-1000	196,698,545	113,602,851	83,095,694	11,571,481	SU VE
PERMANENT GENERAL ASSURANCE CORP OF OHIO	OH	22906	(615) 242-1961	117,727,981	65,235,604	52,492,377	0	VE
PETROLEUM CASUALTY CO	TX	12297	(713) 680-7066	29,803,517	8,228,216	21,575,301	143,283	CW DI MT PI SU VE
PETROLEUM MARKETERS MANAGEMENT INS CO	IA	11062	(515) 334-3001	27,483,970	7,370,168	20,113,802	0	CI
PHARMACARE CAPTIVE RE, LTD.	AZ		(602) 427-3251	Fi	nancial Informati	on Not Available	9	CP
PHARMACISTS LIFE INS CO, THE	IA	90247	(515) 295-2461	52,043,130	45,984,593	6,058,537	267,266	LI
PHARMACISTS MUTUAL INS CO	IA	13714	(515) 295-2461	206,798,165	135,715,164	71,083,001	3,424,823	CW MT PI SU VE
PHILADELPHIA AMERICAN LIFE INS CO	TX	67784	(281) 368-7200	190,802,744	168,731,651	22,071,093	217,144	DI LI
PHILADELPHIA FINANCIAL LIFE ASSURANCE CO	PA	60232	(484) 530-4800	3,722,802,974	3,694,397,238	28,405,735	1,418	DI LI VA VL
PHILADELPHIA INDEMNITY INS CO	PA	18058	(610) 617-7900	5,004,480,183	3,198,178,637	1,806,301,546	47,165,585	CI MT PI SU VE
PHILADELPHIA REINSURANCE CORP	PA	12319	(402) 536-3000	153,001,523	74,628,210	78,373,312	0	SUSPENDED
PHL VARIABLE INS CO	CT	93548	(860) 403-5000	4,778,696,110	4,502,998,449	275,697,661	27,313,580	DI LI VA VL
PHOENIX INS CO	CT	25623	(860) 277-0111	3,605,229,676	2,404,142,060	1,201,087,616	8,344,587	CW MT PI SU VE
PHOENIX LIFE AND ANNUITY CO	CT	93734	(860) 403-5000	50,016,131	26,875,802	23,140,329	222,126	DI LI VL
PHOENIX LIFE INS CO	NY	67814	(860) 403-5000	14,425,706,152	13,767,248,683	658,457,469	3,831,559	DI LI VA VL
PHP RRG, LIMITED	AZ	12995	(602) 427-3251	18,574,582	13,677,337	4,897,245	0	RG
PHYSICIANS COMPLIANCE LIABILITY CO, A RRG	NV	12350	(775) 322-6636	475,798	9,200	466,598	0	CI
PHYSICIANS LIFE INS CO	NE	72125	(402) 633-1000	1,257,469,499	1,151,347,634	106,121,865	7,319,706	DI LI
PHYSICIANS MUTUAL INS CO	NE	80578	(402) 633-1000	1,641,087,536	816,517,486	824,570,050	5,639,776	DI
PHYSICIANS SPECIALTY LTD. RRG	SC	11513	(843) 766-2327	12,408,657	7,102,049	5,306,608	257,244	CI
PINNACLE RRG, INC.	DC	11858	(202) 471-5944	2,623,280	243,469	2,379,811	0	CI
PIONEER AMERICAN INS CO	TX	67873	(254) 753-0123	52,593,265	45,374,282	7,218,983	39,391	DI LI
PIONEER GENERAL INS CO	CO	12670	(303) 758-8122	8,052,670	4,177,826	3,874,844	23,335	SU

Company Names: Authorized Lines:

 CO = COMPANY
 CORP = CORPORATION
 INS = INSURANCE
 RRG = RISK RETENTION GROUP

 CE = CERTIFICATE OF EXEMPTION (WITH LINES OF AUTHORITY)
 CI = CASUALTY
 CP = CAPTIVE INSURER
 CW = CASUALTY WITH WORKERS' COMPENSATION
 DI = DISABILITY
 DS = DENTAL SERVICE

 HC = HEALTH CARE SERVICES ORGANIZATION
 HS = HOSPITAL SERVICE
 LC = LIFE CARE PROVIDER
 LP = LIFE CARE PROVIDER PROVISIONAL PERMIT

 LI = LIFE LAND DISABILITY REINSURANCE
 MG = MORTGAGE GUARANTY
 MR = MECHANICAL REIMBURSEMENT REINSURANCE
 MS = MEDICAL SERVICE

 MT = MARINE AND TRANSPORTATION
 OS = OPTOMETRIC SERVICE
 PD = PREPAID DENTAL PLAN
 PI = PROPERTY
 PL = PREPAID LEGAL

 RG = DOMESTIC RISK RETENTION GROUP
 SU = SURETY
 TI = TITLE
 UR = UNAFFILIATED CREDIT LIFE AND DISABILITY REINSURANCE
 VA = VARIABLE ANNUITY

 VE = VEHICLE
 VL = VARIABLE LIFE
 UR = UNAFFILIATED CREDIT LIFE AND DISABILITY REINSURANCE
 VA = VARIABLE ANNUITY

Financial information is as of 12/31/2010 unless alternative fiscal year end is indicated. † Fiscal year financial information due August 1 or November 1, 2011 pursuant to A.R.S. § 20-1083. ‡ Financial information was not required during this period or is not available due to regulatory action or notification of merger or withdrawal.

INSURERS AUTHORIZ	ED IN	ARIZO	NA AS OF I	DECEMBER	31, 2010 - (c	ontinued)		
NAME D	OMICILE	NAIC #	TELEPHONE	ASSETS	LIABILITIES	CAPITAL & SURPLUS	Arizona <i>A</i> Premiums	AUTHORIZED LINES
PIONEER MUTUAL LIC, A STK SUB OF AMERICAN UNITED MIHC	ND	67911	(701) 297-5700	477,521,124	441,986,338	35,534,786	867,192	DI LI
PIONEER SPECIALTY INS CO	MN	40312	(952) 835-5350	35,908,038	17,012,917	18,895,121	0	CW MT PI VE
PLANS' LIABILITY INS CO	OH	26794	(630) 472-7700	84,047,718	31,087,474	52,960,244	0	CI SU
PLATEAU INS CO	TN	97152	(931) 484-8411	20,854,881	11,048,154	9,806,727	0	DI LI
PLATTE RIVER INS CO	NE	18619	(608) 231-4450	152,718,678	112,022,141	40,696,537	1,614,752	CW MT PI SU VE
PLAZA INS CO	MO	30945	(816) 412-1800	28,917,350	17,852,657	11,064,693	181,022	CI MT PI SU VE
PMA CAPITAL INS CO	PA	39675	(215) 665-5000	176,966,766	174,910,229	2,056,537	0	CI MT PI SU VE
PMI INS CO.	AZ	10287	(925) 658-7878	349,210,807	331,642,967	17,567,840	0	MG
PMI MORTGAGE ASSURANCE CO.	AZ	18732	(925) 658-7878	30,310,304	311,055	29,999,249	0	MG
PMI MORTGAGE GUARANTY CO.	AZ	10670	(925) 658-7878	12,776,201	5,651,185	7,125,016	0	MG
PMI MORTGAGE INS CO.	AZ	27251	(925) 658-7878	3,132,212,478	2,392,735,378	739,477,100	12,172,689	MG
PMI REINSURANCE CO.	AZ	12917	(800) 288-1970	58,793,677	26,473,227	32,320,450	0	MG
PODIATRY INS CO OF AMERICA	IL	14460	(615) 371-8776	301,001,656	218,986,693	82,014,963	1,653,579	CI
POLISH NATIONAL ALLIANCE OF THE U.S. OF N.A.	IL	57622	(773) 286-0500	446,322,672	418,880,443	27,442,229	12,440	DI LI
PRAETORIAN INS CO	PA	37257	(212) 805-9700	1,144,635,259	723,741,485	420,893,774	6,784,504	CW DI MT PI SU VE
PREFERRED CONTRACTORS INS CO, RRG, LLC	MT	12497	(877) 587-1763	42,200,512	34,909,902	7,290,610	350,647	CI
PREFERRED PHYSICIANS MEDICAL RRG, INC.	MO	44083	(913) 262-2332	170,568,454	94,868,736	75,699,717	8,075,538	CI
PREFERRED PROFESSIONAL INS CO	NE	36234	(402) 392-1566	372,209,345	209,045,689	163,163,656	21,125	CW PI VE
PREMIER ACCESS INS CO	CA	60237	(916) 563-6027	50,951,377	13,762,488	37,188,889	2,110,897	DI
PREMIER CHOICE DENTAL, INC.	AZ	95224	(714) 480-3000	903,676	670,752	232,924	935,730	PD
PREMIER GROUP INS CO	TN	10800	(615) 278-1225	47,995,831	20,191,916	27,803,915	5,442	CW
PREMIER PHYSICIANS INS CO, INC., A RRG	NV	12613	(775) 887-2480	10,728,608	9,188,306	1,540,302	37,674	CI
PRENEED REINSURANCE CO OF AMERICA	AZ	11155	(608) 257-5611	15,994,789	1,650,351	14,344,439	0	LR
PRE-PAID LEGAL CASUALTY, INC.	OK	37869	(580) 436-1234	22,605,997	3,513,924	19,092,073	10,388,682	PL
PRESERVER INS CO	NJ	15586	(212) 655-2000	164,872,198	120,556,852	44,315,346	1,568,874	CW MT PI SU VE
PRESIDENTIAL LIFE INS CO	NY	68039	(914) 358-2300	3,627,334,894	3,354,303,512	273,031,382	3,255,967	DI LI
PRIMERICA LIFE INS CO	MA	65919	(866) 230-6617	1,777,592,447	1,147,750,163	629,842,285	32,092,369	DI LI
PRIMERO INS CO	NV	11855	(800) 925-8185	13,205,671	6,724,127	6,481,545	2,967,846	CI PI VE
PRINCETON INS CO	NJ	42226	(609) 452-9404	1,073,352,433	719,646,154	353,706,279	0	CW DI MT PI
PRINCIPAL LIFE INS CO	IA	61271	(515) 247-5111	122,004,241,392	117,626,479,613	4,377,761,779	100,510,341	DI LI VA VL
PRINCIPAL NATIONAL LIFE INS CO	IA	71161	(515) 247-5111	43,141,932	21,082,153	22,059,779	4,933,693	DI LI VA VL
PRIVILEGE UNDERWRITERS RECIPROCAL EXCHANGE	FL	12873	(914) 328-7388	85,407,569	33,570,276	51,837,293	0	CI MT PI VE
PROAIR RRG, INC.	NV	13179	(202) 471-5944	834,818	296,986	537,831	0	CI
PROASSURANCE INDEMNITY CO, INC.	AL	33391	(205) 877-4400	1,703,770,398	1,131,064,083	572,706,315	968,913	CI
PROBUILDERS SPECIALTY INS CO, RRG	DC	11671	(770) 257-1777	166,078,776	150,904,392	15,174,384	77,533	CI
PROCENTURY INS CO	TX	21903	(614) 895-2000	150,472,146	117,547,906	32,924,240	1,762,545	CW MT PI SU VE
PRODUCERS AGRICULTURE INS CO	ΤX	34312	(806) 372-6785	755,845,574	707,950,004	47,895,570	4,489,991	PI
PROFESSIONAL INS CO	ΤX	68047	(781) 446-1523	105,524,325	76,096,213	29,428,112	758,250	DI LI
PROFESSIONAL LIABILITY INS CO OF AMERICA	NY	12513	(314) 727-3100	Fir	nancial Informatio	n Not Available	+	REHABILITATION

Company Names: Authorized Lines:

 CO = COMPANY
 CORP = CORPORATION
 INS = INSURANCE
 RRG = RISK RETENTION GROUP

 CE = CERTIFICATE OF EXEMPTION (WITH LINES OF AUTHORITY)
 CI = CASUALTY
 CP = CAPTIVE INSURER
 CW = CASUALTY WITH WORKERS' COMPENSATION
 DI = DISABILITY
 DS = DENTAL SERVICE

 HC = HEALTH CARE SERVICES ORGANIZATION
 HS = HOSPITAL SERVICE
 LC = LIFE CARE PROVIDER
 LP = LIFE CARE PROVIDER PROVISIONAL PERMIT

 LI = LIFE
 LR = LIFE AND DISABILITY REINSURANCE
 MG = MORTGAGE GUARANTY
 MR = MECHANICAL REIMBURSEMENT REINSURANCE
 MS = MEDICAL SERVICE

 MT = MARINE AND TRANSPORTATION OS = OPTOMETRIC SERVICE
 PD = PREPAID DENTAL PLAN
 PI = PROPERTY
 PL = PREPAID LEGAL

 RG = DOMESTIC RISK RETENTION GROUP
 SU = SURETY
 TI = TITLE
 UR = UNAFFILIATED CREDIT LIFE AND DISABILITY REINSURANCE
 VA = VARIABLE ANNUITY

 VE = VEHICLE
 VL = VARIABLE LIFE
 UR = UNAFFILIATED CREDIT LIFE AND DISABILITY REINSURANCE
 VA = VARIABLE ANNUITY

Financial information is as of 12/31/2010 unless alternative fiscal year end is indicated. † Fiscal year financial information due August 1 or November 1, 2011 pursuant to A.R.S. § 20-1083. ‡ Financial information was not required during this period or is not available due to regulatory action or notification of merger or withdrawal.

INSURERS AUTI								
NAME	DOMICILE	NAIC #	TELEPHONE	ASSETS	LIABILITIES	CAPITAL & SURPLUS	ARIZONA PREMIUMS	AUTHORIZED LINES
PROFESSIONAL SECURITY INS CO	AZ	11811	(404) 842-5600	17,224,573	438,202	16,786,371	0	CI
PROFESSIONAL SOLUTIONS INS CO	IA	11127	(515) 313-4527	15,768,763	6,245,194	9,523,569	6,407	CI PI
PROFESSIONALS ADVOCATE INS CO	MD	29017	(410) 785-0050	109,580,928	42,610,714	66,970,214	0	CI PI SU
PROFESSIONALS DIRECT INS CO	MI	25585	(616) 456-8899	20,819,861	1,379,332	19,440,529	3,293,199	CI
PROFESSIONALS RRG, INC.	MT	13067	(406) 837-2774	2,091,655	914,954	1,176,701	3,449,506	CI
PROGRAMMED LIFE INS CO	AZ	64866	(303) 790-2090	159,431	6,430	153,001	0	LR
PROGRESSIVE ADVANCED INS CO	OH	11851	(440) 461-5000	245,128,528	151,515,756	93,612,772	178,596,454	CI MT PI VE
PROGRESSIVE CASUALTY INS CO	OH	24260	(440) 461-5000	4,800,526,915	3,467,065,235	1,333,461,680	25,454,002	CI MT PI SU VE
PROGRESSIVE CLASSIC INS CO	WI	42994	(440) 461-5000	284,387,508	205,011,995	79,375,513	71,007	CI MT PI SU VE
PROGRESSIVE COMMERCIAL CASUALTY CO	OH	12879	(440) 461-5000	8,900,365	42,592	8,857,773	0	CI MT VE
PROGRESSIVE MAX INS CO	OH	24279	(440) 461-5000	296,645,405	202,778,581	93,866,824	0	CI MT PI VE
PROGRESSIVE NORTHERN INS CO	WI	38628	(440) 461-5000	1,135,478,309	819,823,833	315,654,476	0	CI MT PI SU VE
PROGRESSIVE NORTHWESTERN INS CO	OH	42919	(440) 461-5000	1,099,361,078	780,093,960	319,267,118	4,241,423	CI MT PI VE
PROGRESSIVE PALOVERDE INS CO	IN	44695	(440) 461-5000	83,822,320	55,243,075	28,579,245	1,480,826	CI MT VE
PROGRESSIVE PREFERRED INS CO	OH	37834	(440) 461-5000	574,093,308	413,340,395	160,752,913	122,373,807	CI MT PI SU VE
PROGRESSIVE SPECIALTY INS CO	OH	32786	(440) 461-5000	1,275,310,314	474,957,472	800,352,842	0	CI MT PI SU VE
PROGRESSIVE WEST INS CO	OH	27804	(440) 461-5000	120,619,114	92,272,367	28,346,747	0	CI MT PI SU VE
PROPERTY AND CASUALTY INS CO OF HARTFORD	IN	34690	(860) 547-5000	218,858,315	113,030,059	105,828,256	28,687,509	CW DI MT PI SU VE
PROSELECT NATIONAL INS CO, INC.	AZ	20400	(617) 330-1755	13,972,768	1,995,533	11,977,235	0	CI MT PI VE
PROTECTIVE INS CO	IN	12416	(317) 636-9800	620,605,581	255,511,962	365,093,619	1,092,068	CW DI MT PI SU VE
PROTECTIVE LIFE AND ANNUITY INS CO	AL	88536	(205) 879-9230	1,067,998,022	985,806,135	82,191,887	39,202	DI LI
PROTECTIVE LIFE INS CO	TN	68136	(205) 879-9230	28,616,444,355	25,994,869,488	2,621,574,867	105,931,517	DI LI VA VL
PROVIDENCE ASSURANCE, INC.	AZ		(602) 337-6302	F	inancial Informati	on Not Available		CP
PROVIDENCE WASHINGTON INS CO	RI	24295	(401) 453-7163	109,657,496	76,210,649	33,446,847	0	CW MT PI SU VE
PROVIDENT AMERICAN INS CO	TX	68179	(214) 696-9091	20,435,954	16,331,611	4,104,343	24,300	DI LI
PROVIDENT AMERICAN LIFE & HEALTH INS CO	OH	67903	(903) 722-1110	18,315,655	5,564,604	12,751,051	41,696	DI LI
PROVIDENT LIFE AND ACCIDENT INS CO	TN	68195	(423) 755-1011	8,271,622,452	7,616,990,948	654,631,504	21,970,845	DI LI
PRUCO LIFE INS CO	AZ	79227	(877) 301-1212	46,231,559,417	45,013,274,220	1,218,285,197	313,080,451	DI LI VA VL
PRUDENTIAL ANNUITIES LIFE ASSURANCE CORP	CT	86630	(800) 628-6039	54,688,168,180	53,752,272,154	935,896,026	110,815,725	DI LI VA VL
PRUDENTIAL ARIZONA REINSURANCE CAPTIVE CO	AZ		(602) 648-4040	F	inancial Informati	on Not Available		CP
PRUDENTIAL ARIZONA REINSURANCE III CO	AZ		(602) 648-4040	F	inancial Informati	on Not Available		CP
PRUDENTIAL ARIZONA REINSURANCE TERM CO	AZ		(602) 648-4040	F	inancial Informati	on Not Available		CP
PRUDENTIAL INS CO OF AMERICA, THE	NJ	68241	(877) 301-1212	233,140,797,926	224,776,562,489	8,364,235,437	200,397,122	DI LI VA VL
PRUDENTIAL RETIREMENT INS AND ANNUITY CO	CT	93629	(860) 534-2000	65,837,762,245	64,558,924,990	1,278,837,255	256,794	DI LI VA VL
PUBLIC SERVICE MUTUAL INS CO	NY	15059	(212) 591-9500	614,170,299	370,584,327	243,585,972	864,288	CW MT PI SU VE
PUEBLO NORTE SENIOR LIVING COMMUNITY **	MD		(480) 948-3990	7,419,724	6,882,727	536,997	0	LC
PUTNAM REINSURANCE CO	NY	35157	(212) 365-2200	693,479,973	466,850,671	226,629,302	0	DI MT PI SU VE
PXRE REINSURANCE CO	CT	29807	(908) 906-8100	152,695,687	92,526,879	60,168,808	0	CI DI MT PI SU VE
PYRAMID LIFE INS CO, THE	KS	68284	(407) 995-8000	477,222,801	238,174,052	239,048,749	20,862,289	DI LI

Company Names: Authorized Lines:

 CO = COMPANY
 CORP = CORPORATION
 INS = INSURANCE
 RRG = RISK RETENTION GROUP

 CE = CERTIFICATE OF EXEMPTION (WITH LINES OF AUTHORITY)
 CI = CASUALTY
 CP = CAPTIVE INSURER
 CW = CASUALTY WITH WORKERS' COMPENSATION
 DI = DISABILITY
 DS = DENTAL SERVICE

 HC = HEALTH CARE SERVICES ORGANIZATION
 HS = HOSPITAL SERVICE
 LC = LIFE CARE PROVIDER
 LP = LIFE CARE PROVIDER PROVISIONAL PERMIT

 LI = LIFE
 LR = LIFE AND DISABILITY REINSURANCE
 MG = MORTGAGE GUARANTY
 MR = MECHANICAL REIMBURSEMENT REINSURANCE
 MS = MEDICAL SERVICE

 MT = MARINE AND TRANSPORTATION OS = OPTOMETRIC SERVICE
 PD = PREPAID DENTAL PLAN
 PI = PROPERTY
 PL = PREPAID LEGAL

 RG = DOMESTIC RISK RETENTION GROUP
 SU = SURETY
 TI = TITLE
 UR = UNAFFILIATED CREDIT LIFE AND DISABILITY REINSURANCE
 VA = VARIABLE ANNUITY

 VE = VEHICLE
 VL = VARIABLE LIFE
 UR = UNAFFILIATED CREDIT LIFE AND DISABILITY REINSURANCE
 VA = VARIABLE ANNUITY

Financial information is as of 12/31/2010 unless alternative fiscal year end is indicated. † Fiscal year financial information due August 1 or November 1, 2011 pursuant to A.R.S. § 20-1083. ‡ Financial information was not required during this period or is not available due to regulatory action or notification of merger or withdrawal.

NAME	DOMICILE	NAIC #	TELEPHONE	ASSETS	LIABILITIES	CAPITAL & SURPLUS	ARIZONA /	AUTHORIZED LINES
QBE INS CORP	PA	39217	(212) 805-9700	1,057,089,319	702,397,985	354,691,334	11,960,974	CW DI MT PI SU VE
QBE REINSURANCE CORP	PA	10219	(212) 805-9700	1,167,982,135	580,718,507	587,263,629	0	CI DI MT PI SU VE
QCS INS CO	AZ		(480) 563-2315	Fi	inancial Informati		CP	
QUANTA INDEMNITY CO	CO	23752	(212) 373-1800	122,272,618	64,747,846	57,524,772	13,044	CW MT PI SU VE
R&Q REINSURANCE CO	PA	22705	(857) 300-4127	244,606,381	205,042,761	39,563,620	0	CW DI MT PI SU VE
R.V.I. NATIONAL INS CO	CT	23132	(203) 975-2100	14,125,598	329,809	13,795,789	0	DI MT SU
RADIAN ASSET ASSURANCE INC.	NY	36250	(212) 983-3100	2,188,565,460	1,139,936,540	1,048,628,920	0	CI SU
RADIAN GUARANTY INC.	PA	33790	(800) 523-1988	4,313,650,425	3,017,945,503	1,295,704,922	23,504,044	MG
RADIAN MORTGAGE INS INC.	AZ	33944	(215) 564-6600	102,689,896	92,593,292	10,096,604	0	MG
RAINIER INS CO	AZ	43915	(206) 763-1135	27,879,105	7,136,743	20,742,362	13,670	CW MT PI SU VE
RAMPART INS CO	NY	38512	(212) 480-0570	63,907,073	43,064,114	20,842,959	0	CW PI SU VE
RANCHERS AND FARMERS INS CO	TX	11853	(409) 924-8200	8,207,027	3,165,641	5,041,387	12,217	CI MT PI
REASSURE AMERICA LIFE INS CO	IN	70211	(877) 794-7773	15,742,673,608	15,093,530,060	649,143,548	16,044,084	DI LI VA VL
RED ROCK RRG, INC.	AZ	13736	(602) 648-4040	21,676,919	8,994,854	12,682,065	14,857,400	RG
RED SHIELD INS CO	WA	41580	(503) 226-4146	37,935,888	18,616,518	19,319,370	0	CI MT PI
REDWOOD FIRE AND CASUALTY INS CO	NE	11673	(402) 393-7255	812,875,680	363,675,271	449,200,409	609,607	CW DI MT PI SU VE
REGENT INS CO	WI	24449	(608) 837-4440	179,179,905	133,600,348	45,579,557	144,216	CW DI MT PI SU VE
REGIONS LIFE INS CO	AZ	85413	(602) 254-5866	24,264,603	231,731	24,032,872	0	LR
REINSURANCE CO OF AMERICA, INC.	IL	26549	(315) 768-8943	6,608,227	4,840,276	1,767,951	0	CW
RELIABLE LIFE INS CO, THE	MO	68357	(314) 819-4300	21,514,088	9,114,517	12,399,572	9,912	DI LI
RELIANCE STANDARD LIFE INS CO	IL	68381	(800) 351-7500	4,193,818,934	3,663,256,099	530,562,835	23,171,744	DI LI
RELIASTAR LIFE INS CO	MN	67105	(770) 980-5100	20,811,446,503	18,733,298,962	2,078,147,541	43,148,363	DI LI VA VL
RELIASTAR LIFE INS CO OF NEW YORK	NY	61360	(770) 980-5100	3,364,508,651	3,044,312,515	320,196,136	825,087	DI LI
REMINGTON LIFE INS CO	AZ		(800) 477-8858	Fir	nancial Informatio	n Not Available	†	UR
RENAISSANCE LIFE & HEALTH INS CO OF AMERICA	IN	61700	(800) 745-7509	40,499,430	17,625,636	22,873,794	807,981	DI LI
REPUBLIC AMERICAN LIFE INS CO	TX	81132	Name changed	1 12/22/08, now kn	nown as LIFE OF	AMERICA INS C	0	
REPUBLIC INDEMNITY CO OF AMERICA	CA	22179	(818) 990-9860	847,827,079	565,739,479	282,087,600	4,024,715	CW MT PI SU VE
REPUBLIC INDEMNITY CO OF CALIFORNIA	CA	43753	(818) 990-9860	42,227,267	17,005,425	25,221,842	758,137	CW
REPUBLIC MORTGAGE INS CO	NC	28452	(336) 661-0015	1,762,567,043	1,537,938,032	224,629,011	9,554,482	MG
REPUBLIC MORTGAGE INS CO OF FLORIDA	FL	32174	(336) 661-0015	49,219,536	39,313,439	9,906,097	0	MG
REPUBLIC MORTGAGE INS CO OF NORTH CAROLINA	NC	31275	(800) 999-7642	517,022,956	406,986,581	110,036,375	0	MG
REPUBLIC UNDERWRITERS INS CO	TX	24538	(972) 788-6000	676,109,864	422,068,344	254,041,520	74,531	CW DI MT PI SU VE
REPUBLIC WESTERN INS CO	AZ	31089	Name changed	1 10/15/10, now kn	nown as REPWES	T INS CO		
REPUBLIC-VANGUARD INS CO	AZ	40479	(972) 788-6000	23,256,749	17,228	23,239,521	0	CW DI MT PI SU VE
REPWEST INS CO	AZ	31089	(602) 263-6755	237,946,369	112,844,758	125,101,611	1,030,043	CW DI MT PI SU VE
RESERVE CAPITAL LIFE INS CO	AZ	97446	(501) 225-7295	1,993,530	1,084,688	908,842	0	LR
RESERVE NATIONAL INS CO	OK	68462	(405) 848-7931	109,280,877	59,103,757	50,177,121	2,745,628	DI LI
RESIDENTIAL INS CO.	AZ	10741	(925) 658-7878	9,832,276	3,535,746	6,296,530	0	MG
RESIDENTIAL INS CO, INC., A RISK RETENTION G	н	10691	(720) 747-6000	2,828,631	1,996,672	831,959	5,720	CI

Company Names: Authorized Lines:

 CO = COMPANY
 CORP = CORPORATION
 INS = INSURANCE
 RRG = RISK RETENTION GROUP

 CE = CERTIFICATE OF EXEMPTION (WITH LINES OF AUTHORITY)
 CI = CASUALTY
 CP = CAPTIVE INSURER
 CW = CASUALTY WITH WORKERS' COMPENSATION
 DI = DISABILITY
 DS = DENTAL SERVICE

 HC = HEALTH CARE SERVICES ORGANIZATION
 HS = HOSPITAL SERVICE
 LC = LIFE CARE PROVIDER
 LP = LIFE CARE PROVIDER PROVISIONAL PERMIT

 LI = LIFE
 LR = LIFE AND DISABILITY REINSURANCE
 MG = MORTGAGE GUARANTY
 MR = MECHANICAL REIMBURSEMENT REINSURANCE
 MS = MEDICAL SERVICE

 MT = MARINE AND TRANSPORTATION OS = OPTOMETRIC SERVICE
 PD = PREPAID DENTAL PLAN
 PI = PROPERTY
 PL = PREPAID LEGAL

 RG = DOMESTIC RISK RETENTION GROUP
 SU = SURETY
 TI = TITLE
 UR = UNAFFILIATED CREDIT LIFE AND DISABILITY REINSURANCE
 VA = VARIABLE ANNUITY

 VE = VEHICLE
 VL = VARIABLE LIFE
 UR = UNAFFILIATED CREDIT LIFE AND DISABILITY REINSURANCE
 VA = VARIABLE ANNUITY

Financial information is as of 12/31/2010 unless alternative fiscal year end is indicated. † Fiscal year financial information due August 1 or November 1, 2011 pursuant to A.R.S. § 20-1083. ‡ Financial information was not required during this period or is not available due to regulatory action or notification of merger or withdrawal.

NAME	S AUTHORIZED IN A		TELEPHONE	ASSETS	LIABILITIES	CAPITAL & SURPLUS	ARIZONA PREMIUMS	AUTHORIZED LINES
RESOURCE LIFE INS CO	IL	61506	(847) 953-1000	47,436,374	33,318,226	14,118,148	(1,029)	DI LI
RESPONSE INS CO	IL	43044	(312) 661-4700	82,816,430	7,882,837	74,933,593	519,091	CI VE
RESPONSE WORLDWIDE INS CO	IL	26050	(312) 661-4700	56,074,511	5,448,760	50,625,751	342,203	CI VE
RESTORATION RRG, INC.	AZ	12209	(602) 648-4040	38,786,251	25,996,689	12,789,561	220,251	RG
RGA REINSURANCE CO	МО	93572	(636) 736-7000	15,327,946,275	13,799,059,399	1,528,886,876	0	DI LI
RIHT LIFE INS CO	AZ	94943	(602) 254-5866	2,990,671	409,403	2,581,268	0	LR
RISK RESOURCES,LTD.	FY Ending 05/31/2010 AZ		(602) 337-6302	Fi	inancial Information	on Not Available		CP
RIVERPORT INS CO	MN	36684	(612) 766-3000	106,407,703	63,959,582	42,448,121	713,476	CW DI MT PI SU VE
RIVERSIDE CAPTIVE INS CO	FY Ending 08/31/2010 AZ		(602) 427-3234	Fi	nancial Information	on Not Available	:	CP
RIVERSOURCE LIFE INS CO	MN	65005	(612) 671-3131	88,873,794,906	85,138,378,701	3,735,416,205	95,284,638	DI LI VA VL
RLI INDEMNITY CO	IL	28860	(309) 692-1000	41,703,221	1,007,573	40,695,648	127,998	CI MT PI SU VE
RLI INS CO	IL	13056	(309) 692-1000	1,393,761,574	661,382,598	732,378,976	5,818,160	CW DI MT PI SU VE
ROCHDALE INS CO	NY	12491	(212) 220-7120	166,440,650	122,483,840	43,956,810	0	SUSPENDED
ROCHE SURETY AND CASUALTY CO, INC.	FL	42706	(813) 623-5042	19,651,500	11,864,494	7,787,006	3,871	SU
ROCKFORD LIFE INS CO	AZ	60008	(480) 429-5000	6,213,230	3,332,376	2,880,854	0	LR
ROCKHILL INS CO	AZ	28053	(816) 412-1800	239,102,825	148,659,973	90,442,853	808,042	CI DI MT PI SU VE
ROCKWOOD CASUALTY INS CO	PA	35505	(814) 926-4661	239,112,071	155,146,569	83,965,502	0	CW MT PI SU
ROYAL ASSURANCE, INC.	AZ		(602) 427-3251	Fi	nancial Information	on Not Available		CP
ROYAL NEIGHBORS OF AMERICA	IL	57657	(309) 788-4561	765,792,458	537,381,785	228,410,673	6,011,244	DI LI
ROYAL OAKS **	FY Ending 02/28/2010 AZ	95249	(623) 933-2807	103,252,091	68,581,578	34,670,513	0	LC
RSUI INDEMNITY CO	NH	22314	(404) 504-6100	2,675,266,665	1,433,114,142	1,242,152,523	3,225,067	CI MT PI
RUDANDA LIFE INS CO	AZ		(847) 572-6864	Fir	nancial Informatio	n Not Available	t	UR
RURAL COMMUNITY INS CO	MN	39039	(763) 427-0290	3,647,427,949	3,088,256,253	559,171,696	2,313,820	CI MT PI VE
S.USA LIFE INS CO, INC.	AZ	60183	(212) 356-0300	13,617,365	4,811,721	8,805,644	28,980	DI LI
SAFE AUTO INS CO	ОН	25405	(614) 231-0200	449,913,104	267,565,633	182,347,471	14,179,237	VE
SAFECO INS CO OF AMERICA	WA	24740	(617) 357-9500	3,837,984,130	2,993,078,301	844,905,829	60,801,706	CW DI MT PI SU VE
SAFECO INS CO OF ILLINOIS	IL	39012	(617) 357-9500	692,738,406	457,883,461	234,854,945	822,852	CI MT PI SU VE
SAFECO INS CO OF INDIANA	IN	11215	(617) 357-9500	27,242,156	13,477,607	13,764,549	0	CI MT PI VE
SAFECO NATIONAL INS CO	NH	24759	(617) 357-9500	68,943,551	3,205,341	65,738,210	0	CI MT VE
SAFEHEALTH LIFE INS CO	CA	79014	(949) 425-4300	17,541,241	2,684,340	14,856,901	7,918	DI LI
SAFETY FIRST INS CO	IL	11123	(314) 995-5300	15,826,880	2,596,274	13,230,606	1,377	CW SU
SAFETY NATIONAL CASUALTY CORP	МО	15105	(314) 995-5300	2,471,421,333	1,742,504,174	728,917,159	4,129,120	CW MT PI SU VE
SAFEWAY INS CO	IL	12521	(630) 887-8300	356,643,223	85,151,713	271,491,510	24,555,523	CI
SAFEWAY PROPERTY INS CO	IL	17248	(352) 333-0160	37,664,556	15,328,019	22,336,537	0	CI PI VE
SAGAMORE INS CO	IN	40460	(317) 636-9800	158,376,605	42,336,211	116,040,394	5,419	CW DI MT PI SU VE
SAGEWOOD **	IA		(515) 875-4500	268,484,643	178,781,391	89,703,252	0	LC
SAGICOR LIFE INS CO	TX	60445	(480) 425-5100	791,969,942	745,645,386	46,324,556	6,687,584	DI LI
SAGUARO NATIONAL CAPTIVE INS CO	AZ		(802) 658-9466	Fi	inancial Information	on Not Available		CP
SAN FRANCISCO REINSURANCE CO	CA	21911	(415) 899-2000	86,489,546	11,270,254	75,219,292	0	CW DI MT PI SU VE

Company Names: Authorized Lines:

 CO = COMPANY
 CORP = CORPORATION
 INS = INSURANCE
 RRG = RISK RETENTION GROUP

 CE = CERTIFICATE OF EXEMPTION (WITH LINES OF AUTHORITY)
 CI = CASUALTY
 CP = CAPTIVE INSURER
 CW = CASUALTY WITH WORKERS' COMPENSATION
 DI = DISABILITY
 DS = DENTAL SERVICE

 HC = HEALTH CARE SERVICES ORGANIZATION
 HS = HOSPITAL SERVICE
 LC = LIFE CARE PROVIDER
 LP = LIFE CARE PROVIDER PROVISIONAL PERMIT

 LI = LIFE
 LR = LIFE AND DISABILITY REINSURANCE
 MG = MORTGAGE GUARANTY
 MR = MECHANICAL REIMBURSEMENT REINSURANCE
 MS = MEDICAL SERVICE

 MT = MARINE AND TRANSPORTATION OS = OPTOMETRIC SERVICE
 PD = PREPAID DENTAL PLAN
 PI = PROPERTY
 PL = PREPAID LEGAL

 RG = DOMESTIC RISK RETENTION GROUP
 SU = SURETY
 TI = TITLE
 UR = UNAFFILIATED CREDIT LIFE AND DISABILITY REINSURANCE
 VA = VARIABLE ANNUITY

 VE = VEHICLE
 VL = VARIABLE LIFE
 UR = UNAFFILIATED CREDIT LIFE AND DISABILITY REINSURANCE
 VA = VARIABLE ANNUITY

Financial information is as of 12/31/2010 unless alternative fiscal year end is indicated. † Fiscal year financial information due August 1 or November 1, 2011 pursuant to A.R.S. § 20-1083. ‡ Financial information was not required during this period or is not available due to regulatory action or notification of merger or withdrawal.

INSURERS AUT			TELEPHONE	ASSETS	LIABILITIES	CAPITAL &		AUTHORIZED LINES
SANTA FE AUTO INS CO	TX	12223	(972) 239-8511	62,917,830	42,269,926	20,647,904	4,983,199	VE
SAVINGS BANK LIFE INS CO OF MA., THE	MA		(781) 938-3500	2,562,923,342	2,403,679,418	159,243,924	890,736	LI
SBLI RE, INC.	AZ		Name changed	1 2/16/10, now kno	wn as SBLI RE. L	LC		
SBLI RE, LLC	AZ		(602) 648-4040	Fi	CP			
	ding 09/30/2010 AZ		(303) 388-5688	Fi	nancial Information	on Not Available		CP
SCAFFOLD INDUSTRY INS CO RRG, INC.	DC	12524	(877) 587-1763	5,336,434	4,701,837	634,597	6,985	CI
SCAN HEALTH PLAN ARIZONA	AZ	12279	(602) 778-3300	81,534,948	59,434,964	22,099,984	88,599,416	HC
SCF AMERICAN INS CO	AZ	13751	(602) 631-2136	6,457,489	15,573	6,441,916	0	CW
SCF ARIZONA *	AZ	36714	(602) 631-2278	3,448,326,000	2,792,808,889	655,517,111	90,134,470	CW
SCF CASUALTY INS CO	AZ	13210	(602) 631-2136	7,319,929	1,440,298	5,879,631	7,870,591	CW
SCF GENERAL INS CO	AZ	13043	(602) 631-2136	9,131,379	4,112,637	5,018,742	19,551,882	CW
SCF INDEMNITY INS CO	AZ	13928	(602) 631-2136	6,468,839	21,869	6,446,970	0	CW
SCF NATIONAL INS CO	AZ	13929	(602) 631-2136	6,454,162	12,247	6,441,915	0	CW
SCF PREMIER INS CO	AZ	12741	(602) 631-2050	12,505,415	8,287,468	4,217,947	29,726,170	CW
SCF WESTERN INS CO	AZ	13209	(602) 631-2136	9,391,349	4,490,802	4,900,547	16,523,859	CW
SCOR GLOBAL LIFE RE INS CO OF TEXAS	TX	87017	(469) 246-9500	328,236,834	281,195,489	47,041,345	0	DI LI
SCOR GLOBAL LIFE REINSURANCE CO OF AMERICA	DE	80586	(212) 480-1900	80,866,053	49,102,049	31,764,004	0	DI LI VA VL
SCOR GLOBAL LIFE U.S. RE INS CO	TX	64688	(469) 246-9500	2,328,348,906	2,133,637,266	194,711,638	0	DI LI
SCOR REINSURANCE CO	NY	30058	(212) 480-1900	2,032,474,619	1,413,501,612	618,973,007	0	CI MT PI SU VE
SCOTTISH RE (U.S.), INC.	DE	87572	(704) 752-6742	1,833,896,436	1,541,578,717	292,317,719	0	DI LI
SCOTTISH RE LIFE CORP	DE	90670	(704) 542-9192	492,334,164	423,851,154	68,483,010	0	DI LI
SCOTTSDALE CAPTIVE INS CO FY En	ding 09/30/2010 AZ		(602) 337-6248	Fi	nancial Information	on Not Available		CP
SCOTTSDALE INS CO	OH	41297	(480) 365-4000	1,765,129,712	1,110,008,302	655,121,410	9,946,548	CI MT PI VE
SCOTTSDALE SURPLUS LINES INS CO	AZ	10672	(480) 365-4000	16,633,776	687,063	15,946,713	0	CI MT PI VE
SCRUBS MUTUAL ASSURANCE CO, A RRG	NV	12988	(702) 804-7460	6,699,329	3,903,480	2,795,849	0	CI
SEABRIGHT INS CO	IL	15563	(206) 269-8500	880,673,397	579,339,592	301,333,805	3,560,865	CW DI MT PI SU VE
SEARS LIFE INS CO	TX	69914	(817) 348-7565	88,975,597	23,504,463	65,471,135	815,760	DI LI
SEATON INS CO	RI	25763	(401) 331-4885	133,359,070	123,849,082	9,509,988	0	CW DI MT PI SU VE
SEAWORTHY INS CO	MD	37923	(703) 823-9550	61,972,944	31,232,954	30,739,990	44,491	MT
SEB TRYGG LIFE (USA) ASSURANCE CO LIMITED	AZ	89071	(602) 648-4040	659,464	261,991	397,473	0	LI VA VL
SECURA INS, A MUTUAL CO	WI	22543	(920) 739-3161	704,052,551	455,240,506	248,812,045	10,219,080	CW MT PI SU VE
SECURA SUPREME INS CO	WI	10239	(920) 739-3161	91,305,951	51,978,020	39,327,931	4,416,339	CW MT PI SU VE
SECURIAN CASUALTY CO	MN	10054	(651) 665-3500	88,528,407	34,972,256	53,556,151	1,493,095	CI MT PI
SECURIAN LIFE INS CO	MN	93742	(651) 665-3500	155,220,496	25,556,457	129,664,039	203,854	DI LI VA VL
SECURITAS FINANCIAL LIFE INS CO	NC	94072	(336) 245-2238	5,344,231	126,172	5,218,059	0	DI LI
SECURITY AMERICA RRG, INC.	VT	11267	(802) 864-5599	4,661,503	2,033,583	2,627,920	39,224	CI
SECURITY BENEFIT LIFE INS CO	KS	68675	(785) 438-3000	9,921,640,380	9,306,537,650	615,102,730	4,350,419	DI LI VA VL
SECURITY LIFE INS CO OF AMERICA	MN	68721	(612) 544-2121	91,646,123	71,531,657	20,114,465	562,060	DI LI
SECURITY LIFE OF DENVER INS CO	CO	68713	(303) 860-1290	19,251,314,679	17,794,275,352	1,457,039,327	13,503,409	DI LI VA VL

Company Names: Authorized Lines:

 CO = COMPANY
 CORP = CORPORATION
 INS = INSURANCE
 RRG = RISK RETENTION GROUP

 CE = CERTIFICATE OF EXEMPTION (WITH LINES OF AUTHORITY)
 CI = CASUALTY
 CP = CAPTIVE INSURER
 CW = CASUALTY WITH WORKERS' COMPENSATION
 DI = DISABILITY
 DS = DENTAL SERVICE

 HC = HEALTH CARE SERVICES ORGANIZATION
 HS = HOSPITAL SERVICE
 LC = LIFE CARE PROVIDER
 LP = LIFE CARE PROVIDER PROVISIONAL PERMIT

 LI = LIFE
 LR = LIFE AND DISABILITY REINSURANCE
 MG = MORTGAGE GUARANTY
 MR = MECHANICAL REIMBURSEMENT REINSURANCE
 MS = MEDICAL SERVICE

 MT = MARINE AND TRANSPORTATION OS = OPTOMETRIC SERVICE
 PD = PREPAID DENTAL PLAN
 PI = PROPERTY
 PL = PREPAID LEGAL

 RG = DOMESTIC RISK RETENTION GROUP
 SU = SURETY
 TI = TITLE
 UR = UNAFFILIATED CREDIT LIFE AND DISABILITY REINSURANCE
 VA = VARIABLE ANNUITY

 VE = VEHICLE
 VL = VARIABLE LIFE
 UR = UNAFFILIATED CREDIT LIFE AND DISABILITY REINSURANCE
 VA = VARIABLE ANNUITY

Financial information is as of 12/31/2010 unless alternative fiscal year end is indicated. † Fiscal year financial information due August 1 or November 1, 2011 pursuant to A.R.S. § 20-1083. ‡ Financial information was not required during this period or is not available due to regulatory action or notification of merger or withdrawal.

INSURERS AUTHORIZED IN ARIZONA AS OF DECEMBER 31, 2010 - (continued)											
NAME	DOMICI	ILE	NAIC #	TELEPHONE	ASSETS	LIABILITIES	CAPITAL & SURPLUS	ARIZONA PREMIUMS	AUTHORIZED LINES		
SECURITY MUTUAL LIFE INS CO OF NEW YORK		NY	68772	(607) 723-3551	2,497,363,798	2,381,157,833	116,205,965	1,236,632	DI LI		
SECURITY NATIONAL LIFE INS CO		UT	69485	(801) 264-1060	370,387,379	349,225,541	21,161,838	710,823	DI LI		
SEECHANGE HEALTH INS CO		OH	63541	(763) 582-1260	6,045,629	45,580	6,000,049	0	DI LI		
SELECT INS CO		ТΧ	22233	(860) 227-3966	67,192,404	2,395,754	64,796,650	0	CW MT PI SU VE		
SELECT MARKETS INS CO		IL	19836	(210) 321-8400	14,448,295	2,463,100	11,985,195	(56)	CW MT PI SU VE		
SELECTIVE INS CO OF NEW YORK		NY	13730	(973) 948-3000	319,753,333	243,936,547	75,816,786	471,412	CI MT PI SU VE		
SENECA INS CO, INC.		NY	10936	(212) 344-3000	384,646,890	202,562,466	182,084,424	1,621,276	CW MT PI SU VE		
SENECA SPECIALTY INS CO		AZ	10729	(212) 344-3000	27,456,987	364,932	27,092,055	68,950	CI MT PI SU VE		
SENIOR AMERICAN LIFE INS CO		PA	76759	(215) 918-0515	21,530,628	19,586,655	1,943,973	633,748	DI LI		
SENIOR HEALTH INS CO OF PENNSYLVANIA		PA	76325	(317) 566-7500	3,317,023,144	3,139,708,226	177,314,918	4,286,782	DI LI		
SENIOR LIFE INS CO		GA	78662	(229) 228-6936	35,251,266	25,527,995	9,723,271	654	DI LI		
SENTINEL AMERICAN LIFE INS CO		ТΧ	77119	(212) 598-8829	33,579,989	26,766,479	6,813,510	0	DI LI		
SENTINEL INS CO, LTD.		СТ	11000	(860) 547-5000	199,002,752	67,860,415	131,142,336	30,689,965	CW MT PI SU VE		
SENTINEL SECURITY LIFE INS CO		UT	68802	(801) 484-8514	53,036,071	34,400,610	18,635,461	767,680	DI LI		
SENTRUITY CASUALTY CO		ТΧ	12870	(713) 580-3000	37,997,099	14,839,953	23,157,146	282	CI MT SU		
SENTRY CASUALTY CO		WI	28460	(715) 346-6000	176,506,841	108,738,402	67,768,439	691,990	CW DI MT PI SU VE		
SENTRY INS A MUTUAL CO		WI	24988	(715) 346-6000	5,749,788,124	2,384,386,271	3,365,401,852	9,369,233	CW DI MT PI SU VE		
SENTRY LIFE INS CO		WI	68810	(715) 346-6000	3,732,027,113	3,456,381,141	275,645,973	16,169,327	DI LI VA VL		
SENTRY SELECT INS CO		WI	21180	(715) 346-6000	620,963,679	394,563,628	226,400,050	1,965,434	CW DI MT PI SU VE		
SEQUOIA INDEMNITY CO		NV	12338	(831) 657-4528	17,095,343	8,835,978	8,259,365	1,751,219	CW MT PI SU VE		
SEQUOIA INS CO		CA	22985	(831) 333-9880	215,899,145	130,155,809	85,743,336	2,545,889	CW MT PI SU VE		
SERVICE INS CO		FL	36560	(941) 746-4107	22,769,807	2,735,673	20,034,133	3,317	CW MT PI SU VE		
SERVICE LIFE AND CASUALTY INS CO		ТΧ	77151	(512) 343-0600	103,037,004	61,943,373	41,093,631	(6,809)	DI LI		
SETTLERS LIFE INS CO		WI	97241	(608) 257-5611	373,044,138	313,057,202	59,986,936	106,001	DI LI		
SFM MUTUAL INS CO		MN	11347	(952) 838-4200	378,567,033	300,864,038	77,702,995	68,159	CW		
SHENANDOAH LIFE INS CO		VA	68845	(540) 985-4400	Fir	nancial Informatio	n Not Available :	ŧ	REHABILITATION		
SHERIDAN RE, INC.		AZ		(602) 427-3251	Fi	inancial Information	on Not Available		CP		
SIERRA HEALTH AND LIFE INS CO, INC.		CA	71420	(702) 242-7732	128,382,600	47,055,071	81,327,529	293,426	DI LI		
SIERRA WINDS **	FY Ending 10/31/2010	AZ	96032	(623) 972-0212	33,791,141	51,247,227	(17,456,080)	0	LC		
SIGHTCARE, INC.		AZ	47012	(480) 961-1865	719,625	234,100	485,526	4,803,388	OS		
SIGNIFICA INS GROUP, INC.		PA	67636	(570) 200-4440	18,787,686	842,478	17,945,208	5,431,490	DI LI		
SILVERSCRIPT INS CO		ΤN	12575	(615) 743-6616	361,971,473	222,333,553	139,637,920	3,689,029	DI		
SLOVENE NATIONAL BENEFIT SOCIETY		PA	57673	(412) 695-1100	178,251,763	172,261,179	5,990,584	0	DI LI		
SOCIAL SERVICES PROVIDERS CAPTIVE INS CO		AZ		(602) 427-3200	Fi	nancial Informatio	on Not Available		CP		
SOMERSET LIFE INS CO		AZ	63169	(201) 666-5156	17,026,775	12,109,082	4,917,693	0	LR		
SOMPO JAPAN INS CO OF AMERICA		NY	11126	(212) 416-1200	839,619,920	402,980,636	436,639,284	764,748	CW MT PI SU VE		
SONS OF NORWAY		MN	57142	(612) 827-3611	312,244,794	304,219,711	8,025,083	792,635	DI LI		
SOUTH STATES INS CO, INC.		AZ		(602) 648-4040	Fi	nancial Informatio	on Not Available		CP		
SOUTHERN INS CO		ТΧ	19216	(972) 788-6000	49,269,819	17,298,683	31,971,136	823,620	CW DI MT PI SU VE		

Company Names: Authorized Lines:

 CO = COMPANY
 CORP = CORPORATION
 INS = INSURANCE
 RRG = RISK RETENTION GROUP

 CE = CERTIFICATE OF EXEMPTION (WITH LINES OF AUTHORITY)
 CI = CASUALTY
 CP = CAPTIVE INSURER
 CW = CASUALTY WITH WORKERS' COMPENSATION
 DI = DISABILITY
 DS = DENTAL SERVICE

 HC = HEALTH CARE SERVICES ORGANIZATION
 HS = HOSPITAL SERVICE
 LC = LIFE CARE PROVIDER
 LP = LIFE CARE PROVIDER PROVISIONAL PERMIT

 LI = LIFE
 LR = LIFE AND DISABILITY REINSURANCE
 MG = MORTGAGE GUARANTY
 MR = MECHANICAL REIMBURSEMENT REINSURANCE
 MS = MEDICAL SERVICE

 MT = MARINE AND TRANSPORTATION OS = OPTOMETRIC SERVICE
 PD = PREPAID DENTAL PLAN
 PI = PROPERTY
 PL = PREPAID LEGAL

 RG = DOMESTIC RISK RETENTION GROUP
 SU = SURETY
 TI = TITLE
 UR = UNAFFILIATED CREDIT LIFE AND DISABILITY REINSURANCE
 VA = VARIABLE ANNUITY

 VE = VEHICLE
 VL = VARIABLE LIFE
 UR = UNAFFILIATED CREDIT LIFE AND DISABILITY REINSURANCE
 VA = VARIABLE ANNUITY

Financial information is as of 12/31/2010 unless alternative fiscal year end is indicated. † Fiscal year financial information due August 1 or November 1, 2011 pursuant to A.R.S. § 20-1083. ‡ Financial information was not required during this period or is not available due to regulatory action or notification of merger or withdrawal.

NAME	S AUTHORIZED IN		TELEPHONE	ASSETS	LIABILITIES	CAPITAL & SURPLUS	ARIZONA PREMIUMS	AUTHORIZED LINES
SOUTHLAND NATIONAL INS CORP	AL	79057	(205) 345-7410	183,667,751	173,874,298	9,793,456	1,456,943	DI LI
SOUTHWEST EQUITY LIFE INS CO	AZ	98426	(319) 355-8511	7,458,107	2,219,883	5,238,224	0	LR
SOUTHWEST GENERAL INS CO	NM	27499	(505) 722-6621	2,877,183	1,262,837	1,614,346	257,098	VE
SOUTHWEST INS CO, INC.	AZ		(800) 682-0291	Fi	nancial Informati	on Not Available	:	CP
SOUTHWEST MARINE AND GENERAL INS CO	AZ	12294	(212) 551-0600	68,409,160	39,252,529	29,156,631	92,633	CW MT PI SU
SPARTA INS CO	CT	20613	(860) 275-6500	439,377,090	188,557,217	250,819,873	2,123,430	CW DI MT PI SU VE
SPECTRUM LIFE INS CO	AZ		(602) 254-5866	Fir	nancial Informatio	on Not Available	†	UR
SPIRIT MOUNTAIN INS CO RRG, INC.	DC	10754	(202) 471-5944	6,339,896	3,556,709	2,783,187	67,677	CI
SPLENDIDO AT RANCHO VISTOSO **	AZ		(847) 492-7500	81,097,000	80,895,000	202,000	0	LC
SPRINGFIELD INS CO	CA	36790	(626) 915-1951	89,224,433	54,390,914	34,833,519	65,952	CW
SRP CAPTIVE RISK SOLUTIONS, LIMITED	FY Ending 04/30/2010 AZ		(480) 682-4985	Fi	nancial Informati	on Not Available	:	CP
ST. CHARLES INS CO RRG	SC	11114	(843) 766-2327	12,317,564	6,999,215	5,318,349	630	CI
ST. PAUL FIRE AND MARINE INS CO	CT	24767	(860) 277-0111	18,356,919,227	12,536,050,944	5,820,868,283	6,045,407	CW DI MT PI SU VE
ST. PAUL GUARDIAN INS CO	CT	24775	(860) 277-0111	75,237,843	48,551,564	26,686,279	196,800	CW DI MT PI SU VE
ST. PAUL MEDICAL LIABILITY INS CO	CT	41750	(860) 277-0111	197,065,095	136,232,112	60,832,983	0	CW MT PI SU VE
ST. PAUL MERCURY INS CO	CT	24791	(860) 277-0111	401,668,931	261,496,939	140,171,991	3,022,741	CW DI MT PI SU VE
ST. PAUL PROTECTIVE INS CO	IL	19224	(651) 310-7911	506,229,491	271,830,116	234,399,376	537,825	CW DI MT PI SU VE
STANDARD CASUALTY CO	TX	12645	(830) 629-6111	19,148,847	6,484,269	12,664,578	184,024	CI PI SU
STANDARD FIRE INS CO, THE	CT	19070	(860) 277-0111	3,522,928,723	2,330,114,002	1,192,814,721	17,054,555	CW DI MT PI SU VE
STANDARD GUARANTY INS CO	DE	42986	(770) 763-1000	175,657,472	87,248,813	88,408,659	7,919,952	CI DI MT PI VE
STANDARD INS CO	OR	69019	(971) 321-7000	15,616,840,023	14,445,326,207	1,171,513,816	53,920,115	DI LI VA
STANDARD LIFE AND ACCIDENT INS CO	TX	86355	(409) 763-4661	512,939,868	290,413,169	222,526,699	998,541	DI LI
STANDARD LIFE INS CO OF INDIANA	IN	69051	(317) 471-8800	1,868,661,397	1,839,232,451	29,428,946	0	REHABILITATION
STANDARD SECURITY LIFE INS CO OF NY	NY	69078	(212) 355-4141	363,526,431	254,261,995	109,264,436	7,967,167	DI LI
STAR INS CO	MI	18023	(248) 358-1100	795,227,573	568,875,916	226,351,657	3,441,155	CW DI MT PI SU VE
STARMOUNT LIFE INS CO	LA	68985	(225) 926-2888	37,472,626	20,694,000	16,778,626	250,409	DI LI
STARNET INS CO	DE	40045	(203) 542-3800	170,790,571	61,809,950	108,980,621	5,739,342	CW DI MT PI SU VE
STARR INDEMNITY & LIABILITY CO	TX	38318	(646) 227-6400	913,057,700	389,453,374	523,604,326	4,269,547	CW DI MT PI SU VE
STARVED ROCK LIFE INS CO	AZ		(847) 572-6864	Fir	nancial Informatio	on Not Available	t	UR
STATE AUTO NATIONAL INS CO	ОН	19530	(817) 348-1600	10,427,760	427,760	10,000,000	626,016	CI MT PI SU VE
STATE AUTO PROPERTY & CASUALTY INS CO	IA	25127	(614) 464-5000	2,001,082,862	1,428,303,885	572,778,977	3,921,118	CW MT PI SU VE
STATE AUTOMOBILE MUTUAL INS CO	ОН	25135	(614) 464-5000	1,929,317,615	895,968,197	1,033,349,418	3,326,033	CW MT PI SU VE
STATE FARM ANNUITY AND LIFE INS CO	IL	94498	(309) 766-2311	8,377,664	32,662	8,345,003	0	DI LI
STATE FARM FIRE AND CASUALTY CO	IL	25143	(309) 766-2311	27,656,824,371	18,883,874,846	8,772,949,525	377,249,149	CW DI MT PI SU VE
STATE FARM GENERAL INS CO	IL	25151	(309) 766-2311	5,294,008,653	2,815,228,293	2,478,780,360	20,170	CW DI MT PI SU
STATE FARM LIFE INS CO	IL	69108	(309) 766-2311	50,996,175,901	44,793,729,452	6,202,446,449	70,281,148	LI VA VL
STATE FARM MUTUAL AUTOMOBILE INS CO	IL	25178	(309) 766-2311	106,988,005,370	45,765,913,311	61,222,092,059	526,347,301	CI DI MT PI SU VE
STATE LIFE INS CO, THE	IN	69116	(317) 681-5300	3,646,681,091	3,424,998,536	221,682,555	11,943,185	DI LI
STATE MUTUAL INS CO	GA	69132	(706) 291-1054	383,450,176	357,675,973	25,774,203	647,287	DI LI

Company Names: Authorized Lines:

 CO = COMPANY
 CORP = CORPORATION
 INS = INSURANCE
 RRG = RISK RETENTION GROUP

 CE = CERTIFICATE OF EXEMPTION (WITH LINES OF AUTHORITY)
 CI = CASUALTY
 CP = CAPTIVE INSURER
 CW = CASUALTY WITH WORKERS' COMPENSATION
 DI = DISABILITY
 DS = DENTAL SERVICE

 HC = HEALTH CARE SERVICES ORGANIZATION
 HS = HOSPITAL SERVICE
 LC = LIFE CARE PROVIDER
 LP = LIFE CARE PROVIDER PROVISIONAL PERMIT

 LI = LIFE
 LR = LIFE AND DISABILITY REINSURANCE
 MG = MORTGAGE GUARANTY
 MR = MECHANICAL REIMBURSEMENT REINSURANCE
 MS = MEDICAL SERVICE

 MT = MARINE AND TRANSPORTATION OS = OPTOMETRIC SERVICE
 PD = PREPAID DENTAL PLAN
 PI = PROPERTY
 PL = PREPAID LEGAL

 RG = DOMESTIC RISK RETENTION GROUP
 SU = SURETY
 TI = TITLE
 UR = UNAFFILIATED CREDIT LIFE AND DISABILITY REINSURANCE
 VA = VARIABLE ANNUITY

 VE = VEHICLE
 VL = VARIABLE LIFE
 UR = UNAFFILIATED CREDIT LIFE AND DISABILITY REINSURANCE
 VA = VARIABLE ANNUITY

Financial information is as of 12/31/2010 unless alternative fiscal year end is indicated. † Fiscal year financial information due August 1 or November 1, 2011 pursuant to A.R.S. § 20-1083. ‡ Financial information was not required during this period or is not available due to regulatory action or notification of merger or withdrawal.

INSURERS AUTHORIZED IN ARIZONA AS OF DECEMBER 31, 2010 - (continued) DOMICILE NAIC # TELEPHONE ASSETS LIABILITIES CAPITAL & ARIZONA AUTHORIZED LINES												
NAME	DOMICILE	NAIC #	TELEPHONE	ASSETS	LIABILITIES	CAPITAL & SURPLUS	ARIZONA PREMIUMS	AUTHORIZED LINES				
STATE NATIONAL INS CO, INC.	TX	12831	(817) 265-2000	198,475,217	67,117,426	131,357,791	6,609,212	CW MT PI SU VE				
STATES SELF-INSURERS RRG, INC.	VT	44075	(612) 766-3000	21,526,417	13,244,805	8,281,611	0	CI				
STERLING INVESTORS LIFE INS CO	GA	89184	(706) 235-8154	18,550,294	11,158,752	7,391,543	176,150	DI LI				
STERLING LIFE INS CO	IL	77399	(360) 647-9080	271,998,657	123,961,122	148,037,535	2,303,654	DI LI				
STEWART TITLE GUARANTY CO	TX	50121	(713) 625-8100	901,268,313	531,757,324	369,510,989	28,038,995	TI				
STICO MUTUAL INS CO, RRG	VT	10476	(802) 862-4400	18,509,972	8,563,394	9,946,578	0	CI				
STONEBRIDGE CASUALTY INS CO	OH	10952	(319) 355-8511	305,236,517	196,384,444	108,852,073	2,492,101	CI DI MT PI SU VE				
STONEBRIDGE LIFE INS CO	VT	65021	(319) 355-8511	2,157,569,217	1,789,036,607	368,532,610	9,987,111	DI LI				
STONEWALL INS CO	NE	22276	(402) 916-3000	95,108,846	27,538,781	67,570,065	0	CI MT PI VE				
STONINGTON INS CO	TX	10340	(972) 664-7000	574,591,241	441,362,574	133,228,667	1,251,181	CW MT PI SU VE				
STRATFORD INS CO	NH	40436	(201) 847-8600	173,840,982	107,744,260	66,096,722	763	CI PI VE				
SUA INS CO	IL	40134	Name changed	d 12/30/09, now kr	nown as CASTLEI	POINT NATIONA	L INS CO					
SUMMERLIN LIFE AND HEALTH INS CO	NV	11838	(702) 304-5500	10,173,118	5,567,861	4,605,257	0	DI LI				
SUMMIT CREDIT LIFE INS CO	AZ	85596	(602) 254-5866	5,583,758	6,635	5,577,123	0	LR				
SUN LIFE AND HEALTH INS CO (U.S.)	CT	80926	(781) 446-1523	65,728,255	23,445,063	42,283,192	2,484,017	DI LI				
SUN LIFE ASSURANCE CO OF CANADA	CANADA	80802	(781) 237-6030	16,039,271,041	15,148,496,272	890,774,769	42,081,909	DI LI				
SUN LIFE ASSURANCE CO OF CANADA (U.S.)	DE	79065	(781) 237-6030	48,259,078,119	46,379,221,849	1,879,856,270	67,636,321	DI LI VA VL				
SUN SURETY INS CO	SD	10909	(605) 348-1000	13,340,481	7,170,915	6,169,566	92,763	SU				
SUNAMERICA ANNUITY AND LIFE ASSURANCE CO	AZ	60941	(800) 871-2000	27,022,463,021	26,188,388,895	834,074,126	23,355,431	DI LI VA				
SUNAMERICA LIFE INS CO	AZ	69256	(888) 502-0600	17,333,204,313	13,435,381,305	3,897,823,008	629,993	DI LI VA				
SUNSET LIFE INS CO OF AMERICA	MO	69272	(816) 753-7000	392,216,305	357,955,340	34,260,968	381,986	DI LI				
SUNTRUST INS CO	AZ	85995	(602) 254-5866	16,330,104	521,327	15,808,777	0	DI LI				
SUNZ INS CO	FL	34762	(727) 497-1247	24,608,543	18,329,251	6,279,292	0	CW				
SUPERIOR INS CO	FL	12220	(813) 887-4878	Fir	nancial Informatic	on Not Available	ŧ	REHABILITATION				
SUPERIOR VISION INS, INC.	AZ	60188	(916) 859-6200	19,818,101	11,217,694	8,600,407	0	DI				
SUPREME COUNCIL OF THE ROYAL ARCANUM	MA	58181	(617) 426-4135	86,251,186	72,224,915	14,026,271	0	LI				
SURETEC INS CO	TX	10916	(713) 812-0800	115,996,536	48,595,961	67,400,576	118,281	SU				
SURETY BONDING CO OF AMERICA	SD	24047	(605) 336-0850	8,744,319	1,239,868	7,504,451	95,007	CI SU				
SURETY LIFE AND CASUALTY INS CO	ND	69329	(701) 235-6653	8,271,712	5,037,153	3,234,559	0	DI LI				
SURETY LIFE INS CO	NE	69310	(847) 402-5000	12,526,919	617,958	11,908,962	399,119	DI LI				
SUTLIFF LIFE INS CO	AZ	79090	(602) 439-4322	278,179	17,843	260,336	0	LR				
SUTLIFF WARRANTY CO	AZ	11249	(602) 439-4322	278,115	17,460	260,655	0	MR				
SWISS RE LIFE & HEALTH AMERICA INC.	CT	82627	(914) 828-8486	10,408,879,385	8,787,606,646	1,621,272,739	0	DI LI				
SWISS REINSURANCE AMERICA CORP	NY	25364	(914) 828-8665	13,230,744,336	8,191,448,329	5,039,296,007	0	CW DI MT PI SU VE				
SYMETRA LIFE INS CO	WA	68608	(425) 256-8000	23,192,365,853	21,440,060,953	1,752,304,900	49,153,974	DI LI VA VL				
SYMETRA NATIONAL LIFE INS CO	WA	90581	(425) 256-8000	17,136,479	6,385,341	10,751,138	1,768	DI LI				
SYNCORA GUARANTEE INC.	NY	20311	(212) 478-3400	764,532,291	631,979,074	132,553,217	0	SU				
T.H.E. INS CO	LA	12866	(727) 367-6900	163,840,517	111,925,682	51,914,835	1,135,736	CW MT PI SU VE				
TEACHERS INS AND ANNUITY ASSOCIATION OF AMERICA	NY	69345	(212) 490-9000	214,544,169,119	189,388,404,961	25,155,764,158	123,713,470	DI LI VA				

Company Names: Authorized Lines:

 CO = COMPANY
 CORP = CORPORATION
 INS = INSURANCE
 RRG = RISK RETENTION GROUP

 CE = CERTIFICATE OF EXEMPTION (WITH LINES OF AUTHORITY)
 CI = CASUALTY
 CP = CAPTIVE INSURER
 CW = CASUALTY WITH WORKERS' COMPENSATION
 DI = DISABILITY
 DS = DENTAL SERVICE

 HC = HEALTH CARE SERVICES ORGANIZATION
 HS = HOSPITAL SERVICE
 LC = LIFE CARE PROVIDER
 LP = LIFE CARE PROVIDER PROVISIONAL PERMIT

 LI = LIFE
 LR = LIFE AND DISABILITY REINSURANCE
 MG = MORTGAGE GUARANTY
 MR = MECHANICAL REIMBURSEMENT REINSURANCE
 MS = MEDICAL SERVICE

 MT = MARINE AND TRANSPORTATION OS = OPTOMETRIC SERVICE
 PD = PREPAID DENTAL PLAN
 PI = PROPERTY
 PL = PREPAID LEGAL

 RG = DOMESTIC RISK RETENTION GROUP
 SU = SURETY
 TI = TITLE
 UR = UNAFFILIATED CREDIT LIFE AND DISABILITY REINSURANCE
 VA = VARIABLE ANNUITY

 VE = VEHICLE
 VL = VARIABLE LIFE
 UR = UNAFFILIATED CREDIT LIFE AND DISABILITY REINSURANCE
 VA = VARIABLE ANNUITY

Financial information is as of 12/31/2010 unless alternative fiscal year end is indicated. † Fiscal year financial information due August 1 or November 1, 2011 pursuant to A.R.S. § 20-1083. ‡ Financial information was not required during this period or is not available due to regulatory action or notification of merger or withdrawal.

INSURERS AUTHORIZED IN ARIZONA AS OF DECEMBER 31, 2010 - (continued)												
NAME	DOMICILE	NAIC #	TELEPHONE	ASSETS	LIABILITIES	CAPITAL & SURPLUS	ARIZONA PREMIUMS	AUTHORIZED LINES				
TEACHERS INS CO	IL	22683	(217) 789-2500	296,345,954	183,767,627	112,578,327	2,062,127	CI DI MT PI VE				
TEB LIFE INS CO	AZ	81604	(540) 896-8941	3,434,530	205,858	3,228,672	0	LR				
TECHNOLOGY INS CO, INC.	NH	42376	(212) 220-7120	539,033,670	352,563,997	186,469,673	3,071,158	CW MT PI SU VE				
TENN RE, INC.	AZ		(602) 427-3251	Fi	CP							
TENNESSEE LIFE INS CO	AZ	85502	(931) 484-8411	645,196	169,514	475,682	0	LR				
TERRA INS CO (A RRG)	VT	10113	(802) 229-5042	27,633,984	9,387,799	18,246,185	0	CI				
TEXAS GENERAL INDEMNITY CO	CO	19526	(319) 399-5700	28,804,273	14,794,371	14,009,902	0	CI VE				
TEXAS LIFE INS CO	TX	69396	(817) 752-6521	779,597,826	726,532,120	53,065,706	1,004,964	LI				
TGG CAPTIVE INS CO	AZ		(480) 682-4985	Fi	nancial Informati	on Not Available		CP				
THRIVENT FINANCIAL FOR LUTHERANS	WI	56014	(612) 340-7000	59,224,749,903	55,129,173,287	4,095,576,616	80,719,836	VA DI LI VL				
THRIVENT LIFE INS CO	MN	97721	(612) 844-7000	3,182,806,483	3,010,793,089	172,013,394	1,492,160	DI LI				
TIAA-CREF LIFE INS CO	NY	60142	(888) 842-5433	3,570,994,624	3,200,413,334	370,581,290	5,474,401	DI LI VA VL				
TIERONE REINSURANCE CO	AZ		(480) 429-5000	Fin	ancial Informatio	n Not Available	t	UR				
TIG INDEMNITY CO	DE	25496	Name changed	1 7/1/10, now know	n as TORUS NA	TIONAL INS CO						
TIG INS CO	CA	25534	(603) 656-2233	2,478,263,414	1,536,083,125	942,180,289	0	CW DI MT PI SU VE				
TIME INS CO	WI	69477	(414) 271-3011	748,260,818	473,791,837	274,468,981	38,074,772	DI LI				
TIPPECANOE LIFE INS CO	AZ		(312) 332-0430	Fin	UR							
TITAN INDEMNITY CO	TX	13242	(614) 249-7111	279,554,837	91,533,703	188,021,134	11,613,704	CI MT PI SU VE				
TITAN INS CO	MI	36269	(614) 249-7111	126,954,236	17,045,914	109,908,322	276,743	CI MT PI SU VE				
TITAN INS CO, INC., A RRG	SC	11153	(843) 766-2327	27,589,808	5,739,949	21,849,859	11,730	CI				
TITLE INDUSTRY ASSURANCE CO RRG	VT	10084	(802) 862-4400	7,641,014	5,608,504	2,032,510	0	CI				
TITLE RESOURCES GUARANTY CO	TX	50016	(972) 644-6500	40,544,965	18,746,461	21,798,504	6,158,450	TI				
TM SPECIALTY INS CO	AZ	10738	(212) 297-6600	23,097,610	1,943,081	21,154,529	0	CW				
TNUS INS CO	NY	32301	(212) 297-6600	52,553,599	1,023,855	51,529,744	0	DI MT PI SU VE				
TOA REINSURANCE CO OF AMERICA, THE	DE	42439	(973) 898-9480	1,515,632,486	952,189,301	563,443,185	0	CI MT PI SU VE				
TOKIO MARINE & NICHIDO FIRE INS. CO., LTD. (U.S.BRANCH)	JAPAN	12904	(212) 297-6600	1,609,583,691	977,292,972	632,290,719	3,564,356	CW DI MT PI SU VE				
TOPA INS CO	CA	18031	(310) 201-0451	184,117,537	108,510,239	75,607,298	536,488	CI MT PI VE				
TORUS NATIONAL INS CO	DE	25496	(201) 743-7700	68,993,531	7,226,728	61,766,803	0	CW DI MT PI SU VE				
TOTAL DENTAL ADMINISTRATORS HEALTH PLAN, INC.	AZ	52120	(602) 266-1995	1,856,154	1,390,504	465,650	7,585,417	PD				
TOWER INS CO OF NEW YORK	NY	44300	(212) 655-2000	900,078,356	633,723,154	266,355,202	4,283,938	CW MT PI SU VE				
TOWER NATIONAL INS CO	MA	43702	(212) 655-2000	66,352,042	54,497,509	11,854,533	575,250	CW MT PI SU				
TOWN & COUNTRY LIFE INS CO	UT	77674	(801) 715-7123	5,216,591	2,329,625	2,886,966	104,946	DI LI				
TOYOTA MOTOR INS CO	IA	37621	(310) 468-4019	394,811,275	256,051,912	138,759,363	1,097,202	CI MT PI SU VE				
TPC INS SERVICES, INC.	AZ		(602) 635-4848	Fi	nancial Informati	on Not Available		CP				
TRACE LIFE INS CO	AZ		(602) 200-6900	Fin	ancial Informatio	n Not Available	†	UR				
TRADERS INS CO	MO	42749	(816) 822-1887	15,209,751	10,718,429	4,491,321	0	CI MT PI VE				
TRANS CITY CASUALTY INS CO	AZ	34002	(480) 483-6500	18,261,067	7,055,745	11,205,322	4,281,685	CW SU				
TRANS PACIFIC INS CO	NY	41238	(212) 297-6600	67,242,330	19,610,153	47,632,177	389,156	CW MT PI SU VE				
TRANS WORLD ASSURANCE CO	CA	69566	(650) 348-2300	342,090,968	270,063,211	72,027,757	136,060	DI LI				

Company Names: Authorized Lines:

 CO = COMPANY
 CORP = CORPORATION
 INS = INSURANCE
 RRG = RISK RETENTION GROUP

 CE = CERTIFICATE OF EXEMPTION (WITH LINES OF AUTHORITY)
 CI = CASUALTY
 CP = CAPTIVE INSURER
 CW = CASUALTY WITH WORKERS' COMPENSATION
 DI = DISABILITY
 DS = DENTAL SERVICE

 HC = HEALTH CARE SERVICES ORGANIZATION
 HS = HOSPITAL SERVICE
 LC = LIFE CARE PROVIDER
 LP = LIFE CARE PROVIDER PROVISIONAL PERMIT

 LI = LIFE
 LR = LIFE AND DISABILITY REINSURANCE
 MG = MORTGAGE GUARANTY
 MR = MECHANICAL REIMBURSEMENT REINSURANCE
 MS = MEDICAL SERVICE

 MT = MARINE AND TRANSPORTATION OS = OPTOMETRIC SERVICE
 PD = PREPAID DENTAL PLAN
 PI = PROPERTY
 PL = PREPAID LEGAL

 RG = DOMESTIC RISK RETENTION GROUP
 SU = SURETY
 TI = TITLE
 UR = UNAFFILIATED CREDIT LIFE AND DISABILITY REINSURANCE
 VA = VARIABLE ANNUITY

 VE = VEHICLE
 VL = VARIABLE LIFE
 UR = UNAFFILIATED CREDIT LIFE AND DISABILITY REINSURANCE
 VA = VARIABLE ANNUITY

Financial information is as of 12/31/2010 unless alternative fiscal year end is indicated. † Fiscal year financial information due August 1 or November 1, 2011 pursuant to A.R.S. § 20-1083. ‡ Financial information was not required during this period or is not available due to regulatory action or notification of merger or withdrawal.

TRANSAM ASSURANCE CO	AZ					SURPLUS	PREMIUMS	
	, u_	71986	(850) 456-7406	4,408,238	1,018,323	3,389,915	1,513	DI LI
TRANSAMERICA ADVISORS LIFE INS CO	AR	79022	(319) 355-8511	11,139,705,511	10,326,563,120	813,142,391	710,670	DI LI VA VL
TRANSAMERICA FINANCIAL LIFE INS CO	NY	70688	(914) 627-3630	24,312,485,405	23,517,817,917	794,667,488	30,222,999	DI LI VA
TRANSAMERICA LIFE INS CO	IA	86231	(319) 398-8511	106,886,675,813	102,588,552,026	4,298,123,787	172,670,182	DI LI VA VL
TRANSATLANTIC REINSURANCE CO	NY	19453	(212) 770-2000	13,123,864,748	8,798,426,806	4,325,437,942	0	CW DI MT PI SU VE
TRANS-CITY LIFE INS CO.	AZ	77690	(480) 483-6500	17,182,524	8,048,251	9,134,273	1,470,825	DI LI
TRANSGUARD INS CO OF AMERICA, INC.	IL	28886	(630) 864-3500	214,737,816	123,584,097	91,153,719	409,392	CW MT PI SU VE
TRANSPORT INS CO	OH	33014	(857) 300-4127	43,654,801	28,721,492	14,933,309	0	CW DI MT PI SU VE
TRANSPORTATION INS CO	IL	20494	(312) 822-5000	82,688,499	384,294	82,304,205	4,804,508	CW DI MT PI SU VE
TRANSUNION NATIONAL TITLE INS CO	SC	51152	Name changed	d 2/16/10, now kno	own as WFG NAT	IONAL TITLE INS	S CO	
TRAVCO INS CO	CT	28188	(860) 277-0111	215,764,507	147,279,213	68,485,294	0	CI MT PI SU VE
TRAVELERS CASUALTY AND SURETY CO	CT	19038	(860) 277-0111	15,034,563,922	9,594,801,776	5,439,762,147	4,237,741	CW DI MT PI SU VE
TRAVELERS CASUALTY AND SURETY CO OF AMERICA	CT	31194	(860) 277-0111	4,238,258,523	2,436,034,011	1,802,224,512	23,566,555	CW DI MT PI SU VE
TRAVELERS CASUALTY CO OF CONNECTICUT	CT	36170	(860) 277-0111	312,110,611	222,553,082	89,557,529	0	CW MT PI SU VE
TRAVELERS CASUALTY INS CO OF AMERICA	CT	19046	(860) 277-0111	1,822,597,924	1,308,184,571	514,413,354	11,584,811	CW MT PI SU VE
TRAVELERS COMMERCIAL CASUALTY CO	CT	40282	(860) 277-0111	313,629,484	221,078,562	92,550,922	0	CW DI MT PI VE
TRAVELERS COMMERCIAL INS CO	CT	36137	(860) 277-0111	338,559,024	246,994,891	91,564,133	4,644,615	CW MT PI SU VE
TRAVELERS HOME AND MARINE INS CO, THE	CT	27998	(860) 277-0111	380,497,214	304,114,924	76,382,289	48,021,287	CI MT PI SU VE
TRAVELERS INDEMNITY CO OF AMERICA, THE	CT	25666	(860) 277-0111	615,586,443	444,045,709	171,540,733	11,021,377	CW MT PI SU VE
TRAVELERS INDEMNITY CO OF CONNECTICUT, THE	CT	25682	(860) 277-0111	1,016,993,316	674,722,104	342,271,213	9,132,318	CW DI MT PI SU VE
TRAVELERS INDEMNITY CO, THE	CT	25658	(860) 277-0111	21,109,473,033	14,040,025,251	7,069,447,782	38,458,697	CW DI MT PI SU VE
TRAVELERS PERSONAL INS CO	CT	38130	(860) 277-0111	193,336,430	129,508,006	63,828,425	0	CI MT PI SU VE
TRAVELERS PERSONAL SECURITY INS CO	CT	36145	(860) 277-0111	206,654,084	141,196,700	65,457,384	0	CI MT PI SU VE
TRAVELERS PROPERTY CASUALTY CO OF AMERICA	CT	25674	(860) 277-0111	768,075,957	346,302,919	421,773,038	66,292,393	CW MT PI SU VE
TRAVELERS PROPERTY CASUALTY INS CO	CT	36161	(860) 277-0111	225,601,054	156,481,600	69,119,454	79,929	CI MT PI VE
TRAVELERS PROTECTIVE ASSOCIATION OF AMERICA, THE	МО	56006	(314) 371-0533	11,006,611	1,449,916	9,556,695	1,915	DI
TRENWICK AMERICA REINSURANCE CORP	CT	34894	(203) 418-4100	120,875,466	88,377,430	32,498,036	0	CW MT PI SU VE
TRIAD GUARANTY INS CORP	IL	24350	(336) 723-1282	911,466,484	685,536,758	225,929,726	4,084,253	MG
TRILLIUM GENERAL INS CO	AZ	13581	(602) 648-4040	1,016,840	103,963	912,877	271,585	VE
TRINITY UNIVERSAL INS CO	TX	19887	(904) 245-5644	2,642,784,732	1,743,152,014	899,632,719	0	CI MT PI SU VE
TRI-STATE INS CO OF MINNESOTA	MN	31003	(515) 473-3000	32,571,536	1,350,343	31,221,193	0	CW DI MT PI SU VE
TRITON INS CO	TX	41211	(817) 348-7565	677,678,477	366,316,883	311,361,594	577,878	CI DI MT VE
TRIUMPHE CASUALTY CO	PA	41106	(330) 659-8900	24,639,886	7,696,259	16,943,627	254,089	CI DI MT PI SU VE
TRI-VECTA INDEMNITY CO, INC.	AZ		(303) 388-5688	!	CP			
TRUASSURE INS CO	IL	92525	(800) 414-4988	5,566,989	334,999	5,231,990	0	DI LI
TRUCK INS EXCHANGE	CA	21709	(213) 932-3200	1,934,849,383	1,382,426,343	552,423,040	23,897,166	CW DI MT PI SU VE
TRUMBULL INS CO	CT	27120	(860) 547-5000	201,377,534	113,021,522	88,356,012	49,176,022	CW DI MT PI SU VE
TRUSTEES LIFE INS CO	AZ		(480) 948-1711	Fi	nancial Informatio	n Not Available	†	UR
TRUSTMARK INS CO	IL	61425	(847) 615-1500	1,234,273,138	996,482,487	237,790,651	1,971,410	DI LI

Company Names: Authorized Lines:

 CO = COMPANY
 CORP = CORPORATION
 INS = INSURANCE
 RRG = RISK RETENTION GROUP

 CE = CERTIFICATE OF EXEMPTION (WITH LINES OF AUTHORITY)
 CI = CASUALTY
 CP = CAPTIVE INSURER
 CW = CASUALTY WITH WORKERS' COMPENSATION
 DI = DISABILITY
 DS = DENTAL SERVICE

 HC = HEALTH CARE SERVICES ORGANIZATION
 HS = HOSPITAL SERVICE
 LC = LIFE CARE PROVIDER
 LP = LIFE CARE PROVIDER PROVISIONAL PERMIT

 LI = LIFE LAND DISABILITY REINSURANCE
 MG = MORTGAGE GUARANTY
 MR = MECHANICAL REIMBURSEMENT REINSURANCE
 MS = MEDICAL SERVICE

 MT = MARINE AND TRANSPORTATION
 OS = OPTOMETRIC SERVICE
 PD = PREPAID DENTAL PLAN
 PI = PROPERTY
 PL = PREPAID LEGAL

 RG = DOMESTIC RISK RETENTION GROUP
 SU = SURETY
 TI = TITLE
 UR = UNAFFILIATED CREDIT LIFE AND DISABILITY REINSURANCE
 VA = VARIABLE ANNUITY

 VE = VEHICLE
 VL = VARIABLE LIFE
 UR = UNAFFILIATED CREDIT LIFE AND DISABILITY REINSURANCE
 VA = VARIABLE ANNUITY

Financial information is as of 12/31/2010 unless alternative fiscal year end is indicated. † Fiscal year financial information due August 1 or November 1, 2011 pursuant to A.R.S. § 20-1083. ‡ Financial information was not required during this period or is not available due to regulatory action or notification of merger or withdrawal.

					,	,	ARIZONA AUTHORIZED LINE		
NAME	DOMICILE	NAIC #	TELEPHONE	ASSETS	LIABILITIES	CAPITAL & SURPLUS	PREMIUMS	AUTHORIZED LINES	
TRUSTMARK LIFE INS CO	IL	62863	(847) 615-1500	360,015,467	182,996,689	177,018,778	3,188,195	DI LI	
TWIN CITY FIRE INS CO	IN	29459	(860) 547-5000	640,265,482	339,079,261	301,186,221	41,470,199	CW DI MT PI SU VE	
U.S. FINANCIAL LIFE INS CO	OH	84530	(212) 314-2537	621,287,891	550,305,284	70,982,607	2,836,627	LI	
U.S. SPECIALTY INS CO	TX	29599	(713) 462-1000	1,746,662,307	1,215,938,482	530,723,825	3,460,594	CW DI MT PI SU VE	
UBS LIFE INS CO USA	CA	67423	(800) 986-0088	44,072,176	6,897,791	37,174,385	0	DI LI VA VL	
ULLICO CASUALTY CO	DE	37893	(202) 682-0900	320,687,204	217,880,197	102,807,008	3,250,743	CW DI MT PI SU VE	
ULLICO LIFE INS CO	TX	86371	(202) 682-0900	14,658,829	3,965,027	10,693,802	14,068	DI LI	
UNDERWRITER FOR THE PROFESSIONS INS CO	CO	41050	(707) 226-0100	255,257,199	194,464,582	60,792,618	0	CI	
UNICARE LIFE & HEALTH INS CO	IN	80314	(312) 234-7000	971,857,383	802,952,657	168,904,725	16,044,599	DI LI	
UNIFIED LIFE INS CO	TX	11121	(913) 685-2233	147,643,787	133,843,167	13,800,620	111,277	DI LI	
UNIGARD INDEMNITY CO	WA	25798	(425) 644-5236	65,824,613	44,255,732	21,568,881	403,169	CW MT PI SU VE	
UNIGARD INS CO	WA	25747	(425) 644-5236	553,661,161	373,259,992	180,401,169	7,241,935	CW DI MT PI SU VE	
UNIMERICA INS CO	WI	91529	(763) 797-7126	264,232,349	131,171,544	133,060,805	1,591,561	DI LI	
UNION BANKERS INS CO	TX	69701	(407) 995-8000	68,867,886	28,438,147	40,429,739	270,821	DI LI	
UNION CENTRAL LIFE INS CO, THE	NE	80837	(513) 595-2200	6,925,943,166	6,525,544,260	400,398,906	7,919,580	DI LI VA VL	
UNION FIDELITY LIFE INS CO	IL	62596	(215) 542-4590	18,522,530,948	18,083,614,980	438,915,968	1,455,397	DI LI	
UNION INS CO	IA	25844	(515) 473-3000	95,251,421	67,859,368	27,392,053	2,329,110	CW MT PI SU VE	
UNION INS CO OF PROVIDENCE	IA	21423	(515) 280-2511	97,325,988	49,682,406	47,643,582	2,158,022	CI MT PI VE	
UNION LABOR LIFE INS CO, THE	MD	69744	(202) 682-0900	3,928,789,251	3,835,410,678	93,378,573	1,284,980	DI LI	
UNION SECURITY INS CO	KS	70408	(816) 474-2345	5,529,400,728	5,079,786,066	449,614,662	31,080,162	DI LI VA VL	
UNIONE ITALIANA REINSURANCE CO OF AMERICA, INC.	NY	36048	(402) 536-3000	75,869,955	47,927,857	27,942,098	0	CI MT PI SU VE	
UNITED AGRICULTURAL BENEFIT TRUST *	CA		(949) 975-1424	21,677,651	1,975,289	19,702,362	1,270,870	CE (DI LI)	
UNITED AMERICAN INS CO	NE	92916	(972) 529-5085	1,698,071,608	1,431,870,922	266,200,686	10,992,746	DI LI	
UNITED AUTOMOBILE INS CO	FL	35319	(305) 940-7299	411,110,744	320,119,849	90,990,896	11,656,155	VE	
UNITED BENEFIT LIFE INS CO	OH	65269	(512) 451-2224	3,184,659	59,287	3,125,372	0	DI LI	
UNITED CONCORDIA INS CO	AZ	85766	(717) 260-7081	55,745,541	21,399,334	34,346,207	12,270,717	DI LI	
UNITED CONTRACTORS INS CO, INC., A RRG	DC	12280	(877) 872-7475	30,368,082	17,075,794	13,292,288	218,485	CI	
UNITED DENTAL CARE OF ARIZONA, INC.	AZ	47708	(816) 474-2345	3,804,218	805,995	2,998,223	4,885,826	PD	
UNITED EDUCATORS INS, A RECIPROCAL RRG	VT	10020	(301) 907-4908	650,517,208	424,004,581	226,512,628	461,166	CI	
UNITED FARM FAMILY LIFE INS CO	IN	69892	(317) 692-7200	1,843,287,666	1,608,911,895	234,375,772	398,427	DI LI	
UNITED FIDELITY LIFE INS CO	ТХ	87645	(816) 391-2000	718,877,074	351,737,854	367,139,220	167,894	DI LI	
UNITED FINANCIAL CASUALTY CO	OH	11770	(440) 461-5000	1,693,526,013	1,287,239,167	406,286,846	17,285,565	CI MT PI VE	
UNITED FIRE & CASUALTY CO	IA	13021	(319) 399-5700	1,260,655,151	666,347,320	594,307,831	19,194	CI MT PI SU VE	
UNITED FIRE & INDEMNITY CO	ТХ	19496	(409) 766-4600	41,503,095	25,734,337	15,768,758	0	CI MT PI VE	
UNITED GENERAL TITLE INS CO	CA	51624	(303) 305-1300	15,538,041	3,772,445	11,765,597	0	TI	
UNITED GUARANTY COMMERCIAL INS CO OF NC	NC	16659	(336) 373-0232	244,476,934	199,096,824	45,380,110	0	CI	
UNITED GUARANTY CREDIT INS CO	NC	40525	(800) 334-0296	24,369,971	4,484,181	19,885,790	0	MG	
UNITED GUARANTY MORTGAGE INDEMNITY CO	NC	26999	(336) 373-0232	411,123,908	278,521,082	132,602,826	53,226	MG	
UNITED GUARANTY RESIDENTIAL INS CO	NC	15873	(336) 373-0232	2,661,941,516	1,428,616,128	1,233,325,388	8,904,902	MG	

Company Names: Authorized Lines:

 CO = COMPANY
 CORP = CORPORATION
 INS = INSURANCE
 RRG = RISK RETENTION GROUP

 CE = CERTIFICATE OF EXEMPTION (WITH LINES OF AUTHORITY)
 CI = CASUALTY
 CP = CAPTIVE INSURER
 CW = CASUALTY WITH WORKERS' COMPENSATION
 DI = DISABILITY
 DS = DENTAL SERVICE

 HC = HEALTH CARE SERVICES ORGANIZATION
 HS = HOSPITAL SERVICE
 LC = LIFE CARE PROVIDER
 LP = LIFE CARE PROVIDER PROVISIONAL PERMIT

 LI = LIFE
 LR = LIFE AND DISABILITY REINSURANCE
 MG = MORTGAGE GUARANTY
 MR = MECHANICAL REIMBURSEMENT REINSURANCE
 MS = MEDICAL SERVICE

 MT = MARINE AND TRANSPORTATION OS = OPTOMETRIC SERVICE
 PD = PREPAID DENTAL PLAN
 PI = PROPERTY
 PL = PREPAID LEGAL

 RG = DOMESTIC RISK RETENTION GROUP
 SU = SURETY
 TI = TITLE
 UR = UNAFFILIATED CREDIT LIFE AND DISABILITY REINSURANCE
 VA = VARIABLE ANNUITY

 VE = VEHICLE
 VL = VARIABLE LIFE
 UR = UNAFFILIATED CREDIT LIFE AND DISABILITY REINSURANCE
 VA = VARIABLE ANNUITY

Financial information is as of 12/31/2010 unless alternative fiscal year end is indicated. † Fiscal year financial information due August 1 or November 1, 2011 pursuant to A.R.S. § 20-1083. ‡ Financial information was not required during this period or is not available due to regulatory action or notification of merger or withdrawal.

NAME			TELEPHONE	ASSETS	LIABILITIES	CAPITAL & SURPLUS	Arizona Premiums	AUTHORIZED LINES
UNITED HERITAGE LIFE INS CO	ID	63983	(800) 657-6351	465,634,477	419,420,845	46,213,631	710,896	DI LI
UNITED HERITAGE PROPERTY & CASUALTY CO	ID	18939	(208) 493-6200	26,549,803	16,027,674	10,522,129	0	CI PI
UNITED HOME INS CO, A RRG	VT	10712	(802) 864-5599	5,587,029	3,704,481	1,882,548	0	CI
UNITED HOME LIFE INS CO	IN	69922	(317) 692-7979	63,596,745	46,959,066	16,637,679	235,469	DI LI
UNITED INS CO INC.	UT	12256	(801) 226-2662	9,518,271	5,719,159	3,799,111	474,054	CI MT PI VE
UNITED INS CO OF AMERICA	IL	69930	(314) 819-4300	3,387,913,267	2,982,457,457	405,455,810	33,161	DI LI
UNITED INVESTORS LIFE INS CO	NE	94099	(205) 268-1000	1,594,526,975	1,408,080,957	186,446,018	857,951	LI VA VL
UNITED LIFE INS CO	IA	69973	(319) 399-5700	1,554,036,238	1,395,657,300	158,378,938	309,200	DI LI
UNITED MISSOURI INS CO	AZ		(602) 254-5866	Fir	nancial Informatio	on Not Available	†	UR
UNITED NATIONAL CASUALTY INS CO	IN	11445	(610) 664-1500	45,376,106	22,090,568	23,285,538	0	CW DI MT PI SU VE
UNITED NATIONAL SPECIALTY INS CO	WI	41335	(610) 664-1500	86,688,270	25,911,588	60,776,682	0	CW DI MT PI SU VE
UNITED OF OMAHA LIFE INS CO	NE	69868	(402) 342-7600	15,119,798,408	13,909,619,189	1,210,179,219	63,114,065	DI LI VA VL
UNITED PROSPERITY LIFE INS CO	AZ	80055	(512) 450-5000	4,142,652	150,132	3,992,520	0	DI LI
UNITED SECURITY ASSURANCE CO OF PENNSYLVANIA	PA	42129	(215) 723-3044	115,360,107	96,106,487	19,253,616	3,831	DI LI
UNITED SECURITY LIFE AND HEALTH INS CO	IL	81108	(800) 875-4422	20,892,341	17,250,167	3,642,174	3,598,113	DI LI
UNITED SERVICES AUTOMOBILE ASSOCIATION	TX	25941	(210) 498-2211	22,709,411,365	6,791,910,708	15,917,500,657	151,693,448	CI MT PI VE
UNITED STATES FIDELITY AND GUARANTY CO	CT	25887	(860) 277-0111	4,599,086,294	2,141,137,360	2,457,948,934	7,651,794	CW DI MT PI SU VE
UNITED STATES FIRE INS CO	DE	21113	(973) 490-6600	2,511,795,130	1,610,606,897	901,188,233	4,345,861	CW DI MT PI SU VE
UNITED STATES LIABILITY INS CO	PA	25895	(610) 688-2535	552,368,481	194,964,900	357,403,579	2,628,953	CW MT PI SU VE
UNITED STATES LIFE INS. CO. IN THE CITY OF N. Y., THE	NY	70106	(212) 709-6000	11,591,715,992	10,424,269,339	1,167,446,653	5,383,462	DI LI
UNITED TEACHER ASSOCIATES INS CO	TX	63479	(512) 451-2224	771,956,870	702,877,027	69,079,843	2,237,491	DI LI
UNITED WISCONSIN INS CO	WI	29157	(262) 787-7700	335,295,904	264,921,604	70,374,300	177,901	CW DI
UNITED WORLD LIFE INS CO	NE	72850	(402) 978-5127	101,016,096	55,645,223	45,370,873	7,901,071	DI LI
UNITEDHEALTHCARE INS CO	СТ	79413	(877) 832-7734	13,677,425,307	9,655,463,484	4,021,961,822	1,019,084,441	DI LI
UNITEDHEALTHCARE OF ARIZONA, INC.	AZ	96016	(800) 204-6629	108,756,442	23,268,816	85,487,626	142,720,738	HC
UNITRIN AUTO AND HOME INS CO	NY	16063	(904) 245-5600	127,423,021	99,332,871	28,090,150	26	CW MT PI SU VE
UNITRIN DIRECT INS CO	IL	10226	(760) 599-4700	27,311,052	9,741,285	17,569,767	1,725,830	CI PI VE
UNITRIN DIRECT PROPERTY & CASUALTY CO	IL	10915	(760) 599-4700	27,702,859	17,163,401	10,539,457	4,037,101	CI MT PI VE
UNITRIN SAFEGUARD INS CO	WI	40703	(262) 207-8500	18,072,971	11,963,379	6,109,592	0	CI MT PI VE
UNITY FINANCIAL LIFE INS CO	PA	63819	(513) 247-0711	105,975,897	95,795,867	10,180,030	568,374	LI
UNITY MUTUAL LIFE INS CO	NY	70114	(315) 448-7000	286,613,828	271,420,901	15,192,927	27,408	LI
UNIVERSAL CASUALTY CO	IL	42862	(847) 700-9100	77,932,243	70,226,977	7,705,266	677,490	CI DI MT PI SU VE
UNIVERSAL FIDELITY LIFE INS CO	OK	70122	(580) 255-8530	10,843,309	7,633,992	3,209,317	0	DI LI
UNIVERSAL FIRE & CASUALTY INS CO	IN	32867	(616) 662-3900	10,249,369	4,000,002	6,249,367	47,163	CI PI SU
UNIVERSAL GUARANTY LIFE INS CO	OH	70130	(217) 241-6300	272,524,420	242,081,540	30,442,880	23,778	LI
UNIVERSAL HEALTH CARE INS CO, INC.	FL	12577	(727) 822-3446	70,890,924	15,374,966	55,515,958	22,663,467	DI
UNIVERSAL NORTH AMERICA INS CO	TX	10759	(210) 877-5800	146,950,434	85,507,970	61,442,464	1,822,019	CI MT PI VE
UNIVERSAL PRUDENTIAL ARIZONA REINSURANCE CO	AZ		(602) 648-4040	F	inancial Informati	on Not Available	e	CP
UNIVERSAL SURETY CO	NE	25933	(402) 435-4302	116,690,751	33,034,177	83,656,574	49,691	SU

Company Names: Authorized Lines:

 CO = COMPANY
 CORP = CORPORATION
 INS = INSURANCE
 RRG = RISK RETENTION GROUP

 CE = CERTIFICATE OF EXEMPTION (WITH LINES OF AUTHORITY)
 CI = CASUALTY
 CP = CAPTIVE INSURER
 CW = CASUALTY WITH WORKERS' COMPENSATION
 DI = DISABILITY
 DS = DENTAL SERVICE

 HC = HEALTH CARE SERVICES ORGANIZATION
 HS = HOSPITAL SERVICE
 LC = LIFE CARE PROVIDER
 LP = LIFE CARE PROVIDER PROVISIONAL PERMIT

 LI = LIFE
 LR = LIFE AND DISABILITY REINSURANCE
 MG = MORTGAGE GUARANTY
 MR = MECHANICAL REIMBURSEMENT REINSURANCE
 MS = MEDICAL SERVICE

 MT = MARINE AND TRANSPORTATION
 OS = OPTOMETRIC SERVICE
 PD = PREPAID DENTAL PLAN
 PI = PROPERTY
 PL = PREPAID LEGAL

 RG = DOMESTIC RISK RETENTION GROUP
 SU = SURETY
 TI = TITLE
 UR = UNAFFILIATED CREDIT LIFE AND DISABILITY REINSURANCE
 VA = VARIABLE ANNUITY

 VE = VEHICLE
 VL = VARIABLE LIFE
 UR = UNAFFILIATED CREDIT LIFE AND DISABILITY REINSURANCE
 VA = VARIABLE ANNUITY

Financial information is as of 12/31/2010 unless alternative fiscal year end is indicated. † Fiscal year financial information due August 1 or November 1, 2011 pursuant to A.R.S. § 20-1083. ‡ Financial information was not required during this period or is not available due to regulatory action or notification of merger or withdrawal.

NAME			TELEPHONE	DECEMBER ASSETS	LIABILITIES	CAPITAL & SURPLUS	ARIZONA PREMIUMS	AUTHORIZED LINES
UNIVERSAL UNDERWRITERS INS CO	KS	41181	(913) 339-1000	385,755,195	42,035,777	343,719,417	10,344,811	CW DI MT PI SU VE
UNIVERSAL UNDERWRITERS LIFE INS CO	KS	70173	(913) 339-1000	240,393,486	173,367,270	67,026,216	476,376	DI LI
UNIVERSAL UNDERWRITERS OF TEXAS INS CO	ТХ	40843	(847) 605-6000	13,071,135	3,949,688	9,121,448	828,699	CW MT PI SU VE
UNIVEST REINSURANCE CO	AZ		(602) 200-6900	Fir	nancial Informatio	n Not Available	t	UR
UNUM LIFE INS CO OF AMERICA	ME	62235	(423) 755-2277	17,822,750,751	16,283,123,409	1,539,627,342	42,824,456	DI LI
URGENT CARE ASSURANCE CO RRG	NV	12915	(941) 955-0793	2,642,879	1,568,494	1,074,385	20,691	CI
US HEALTH AND LIFE INS CO	MI	97772	(810) 826-4845	30,822,266	21,455,392	9,366,874	0	DI LI
US RAIL INS CO, A RRG	VT	12923	(802) 229-5042	Fir	nancial Informatio	n Not Available :	\$	CI
USAA CASUALTY INS CO	TX	25968	(210) 498-2211	7,241,899,683	3,581,128,076	3,660,771,607	122,785,507	CI MT PI VE
USAA DIRECT LIFE INS CO	NE	72613	(210) 498-8000	9,240,141	144,844	9,095,297	1,830	DI LI
USAA GENERAL INDEMNITY CO	TX	18600	(210) 498-2211	803,117,118	523,832,068	279,285,050	22,378,713	CI MT PI VE
USAA LIFE INS CO	TX	69663	(210) 498-8000	16,815,590,641	15,330,083,060	1,485,507,581	76,169,877	DI LI VA VL
USABLE LIFE	AR	94358	(501) 375-7200	334,173,239	196,701,669	137,471,570	648,294	DI LI
USAGENCIES DIRECT INS CO	NY	10413	(225) 928-9000	5,462,896	210,353	5,252,543	0	VE
USPLATE GLASS INS CO	IL	28497	(708) 449-6060	20,621,607	5,074,208	15,547,399	452	CI
UTICA MUTUAL INS CO	NY	25976	(315) 734-2000	2,284,500,980	1,517,447,419	767,053,561	205,180	CW DI MT PI SU VE
UVN INS CO.	AZ		(480) 682-4985	Fi	CP			
VALIANT INS CO	DE	26611	(212) 444-4000	84,981,971	30,753,876	54,228,095	56,463	CI DI MT PI SU VE
VALLEY ASSURANCE CO	AZ		(480) 563-2315	Fi	inancial Informati	on Not Available		CP
VALLEY FORGE INS CO	PA	20508	(312) 822-5000	68,001,213	39,777	67,961,436	10,486,071	CW DI MT PI SU VE
VALLEY INS CO	CA	14133	(904) 245-5644	22,285,909	2,220,637	20,065,272	0	CI MT PI SU VE
VALUE HEALTH REINSURANCE, INC.	AZ	89518	(757) 459-5200	6,885,473	14,007	6,871,466	0	LR
VANLINER INS CO	MO	21172	(636) 343-9889	462,714,083	356,378,382	106,335,701	1,398,057	CW MT PI VE
VANTIS LIFE INS CO	СТ	68632	(860) 298-6000	898,680,968	827,624,464	71,056,504	62,588	DI LI
VANTISLIFE INS CO	СТ	68632	Name changed	1 4/1/10, now knov	vn as VANTIS LIF	E INS CO		
VARIABLE ANNUITY LIFE INS CO, THE	ТХ	70238	(713) 526-5251	63,975,360,196	60,175,076,536	3,800,283,660	40,310,652	LI VA
VEHICULAR SERVICE INS CO, RISK RETENTION GRP	OK	11063	(256) 851-6777	2,535,022	638,201	1,896,821	3,520	CI
VERLAN FIRE INS CO	NH	10815	(508) 855-1000	22,766,353	52,684	22,713,669	73,745	CI MT PI
VESTA INS CORP	ТХ	42668	(205) 970-7000	Fir	nancial Informatio	n Not Available :	‡	REHABILITATION
VI AT GRAYHAWK, A VI AND PLAZA COMPANIES COMMUNITY	/ ** AZ	95398	(312) 803-8520	54,951,449	99,364,388	(44,412,939)	0	LC
VI AT SILVERSTONE, A VI AND PLAZA COMPANIES COMMUNI	ITY ** AZ		(312) 803-8520	220,223,803	134,899,635	85,324,168	0	LC
VICTORIA AUTOMOBILE INS CO	IN	10644	(614) 249-7111	12,583,600	4,050,725	8,532,875	583,978	VE
VICTORIA FIRE & CASUALTY CO	OH	42889	(614) 249-7111	217,846,167	151,222,197	66,623,970	64,056	CI MT PI SU VE
VICTORIA SELECT INS CO	OH	10105	(614) 249-7111	31,069,163	23,212,782	7,856,381	1,104,939	VE
VICTORIA SPECIALTY INS CO	ОН	10777	(614) 249-7111	21,517,100	18,090,413	3,426,687	10,149,159	VE
VIGILANT INS CO	NY	20397	(908) 903-2000	422,391,673	209,745,505	212,646,168	3,750,066	CW DI MT PI SU VE
VIKING INS CO OF WISCONSIN	WI	13137	(715) 346-6000	362,329,051	195,001,010	167,328,040	4,811,361	VE
VIRGINIA SURETY CO, INC.	IL	40827	(312) 356-3000	1,009,071,724	715,015,367	294,056,357	369,723	CW DI MT PI PL SU VE
VISION SERVICE PLAN INS CO	CT	39616	(916) 851-5000	197,228,229	79,012,008	118,216,221	21,214,864	DI

Company Names: Authorized Lines:

 CO = COMPANY
 CORP = CORPORATION
 INS = INSURANCE
 RRG = RISK RETENTION GROUP

 CE = CERTIFICATE OF EXEMPTION (WITH LINES OF AUTHORITY)
 CI = CASUALTY
 CP = CAPTIVE INSURER
 CW = CASUALTY WITH WORKERS' COMPENSATION
 DI = DISABILITY
 DS = DENTAL SERVICE

 HC = HEALTH CARE SERVICES ORGANIZATION
 HS = HOSPITAL SERVICE
 LC = LIFE CARE PROVIDER
 LP = LIFE CARE PROVIDER PROVISIONAL PERMIT

 LI = LIFE
 LR = LIFE AND DISABILITY REINSURANCE
 MG = MORTGAGE GUARANTY
 MR = MECHANICAL REIMBURSEMENT REINSURANCE
 MS = MEDICAL SERVICE

 MT = MARINE AND TRANSPORTATION OS = OPTOMETRIC SERVICE
 PD = PREPAID DENTAL PLAN
 PI = PROPERTY
 PL = PREPAID LEGAL

 RG = DOMESTIC RISK RETENTION GROUP
 SU = SURETY
 TI = TITLE
 UR = UNAFFILIATED CREDIT LIFE AND DISABILITY REINSURANCE
 VA = VARIABLE ANNUITY

 VE = VEHICLE
 VL = VARIABLE LIFE
 UR = UNAFFILIATED CREDIT LIFE AND DISABILITY REINSURANCE
 VA = VARIABLE ANNUITY

Financial information is as of 12/31/2010 unless alternative fiscal year end is indicated. † Fiscal year financial information due August 1 or November 1, 2011 pursuant to A.R.S. § 20-1083. ‡ Financial information was not required during this period or is not available due to regulatory action or notification of merger or withdrawal.

INSURERS AUTHORIZED			TELEPHONE	ASSETS	LIABILITIES	CAPITAL &	ARIZONA	AUTHORIZED LINES
		0.15.10	(040) 000 (470	10,107,100	707 (00	SURPLUS	PREMIUMS	
VISTA LIFE INS CO	MI		(313) 390-6170	40,437,180	727,688	39,709,492	0	DILI
WARNER INS CO	IL		(312) 661-4700	39,325,118	6,457,190	32,867,928	624,516	CIVE
WASHINGTON AND MICHIGAN INS, INC.	AZ		(480) 889-8960		nancial Informatio			CP
WASHINGTON INTERNATIONAL INS CO	NH		(847) 273-1210	117,475,838	56,751,920	60,723,918	1,108,477	CW DI MT PI SU VE
WASHINGTON NATIONAL INS CO	IN		(317) 817-6100	4,911,662,535	4,419,862,519	491,800,016	4,064,496	DI LI
WAUSAU BUSINESS INS CO	WI		(617) 357-9500	199,828,528	142,730,559	57,097,969	9,742,076	CW MT PI SU VE
WAUSAU UNDERWRITERS INS CO	WI		(617) 357-9500	270,685,842	170,866,948	99,818,894	13,737,381	CW DI MT PI SU VE
WELLCARE HEALTH INS OF ARIZONA, INC.	AZ	83445	(813) 243-2974	141,111,109	80,422,452	60,688,657	935	DI LI
WELLCARE HEALTH INS OF ILLINOIS, INC.	IL	64467	(813) 865-1658	56,269,389	14,430,734	41,838,655	0	DI LI
WELLCARE PRESCRIPTION INS, INC.	FL	10155	(813) 290-6200	189,635,748	67,659,672	121,976,076	6,280,109	DI
WELLINGTON LIFE INS CO	AZ	85537	(757) 459-5200	6,695,528	130,690	6,564,838	0	DI LI
WESCO INS CO	DE	25011	(212) 220-7120	234,686,559	173,743,966	60,942,593	5,731,021	CW DI MT PI SU VE
WEST AMERICAN INS CO	IN	44393	(617) 357-9500	347,377,994	112,432,488	234,945,506	2,715,875	CW MT PI SU VE
WEST COAST LIFE INS CO	NE	70335	(415) 591-8200	3,827,235,297	3,183,137,243	644,098,054	18,880,979	DI LI
WESTCHESTER FIRE INS CO	NY	21121	(215) 640-1000	2,185,991,456	1,309,554,218	876,437,238	4,554,014	CW MT PI SU VE
WESTCOR LAND TITLE INS CO	CA	50050	(407) 629-5842	33,245,068	20,159,683	13,085,385	2,525,751	TI
WESTERN AGRICULTURAL INS CO	IA	27871	(515) 225-5400	142,830,346	85,752,245	57,078,101	7,281,312	CI DI MT PI SU VE
WESTERN AND SOUTHERN LIFE INS CO	OH	70483	(513) 629-1800	8,484,076,858	4,950,470,715	3,533,606,143	1,413,230	DI LI
WESTERN GENERAL INS CO	CA	27502	(818) 880-9070	67,836,901	35,555,870	32,281,031	7,295,682	CI PI VE
WESTERN GROWERS ASSURANCE TRUST FY Ending 06/30/201	0 CA		(949) 863-1000	53,742,111	3,967,313	49,774,798	14,506,824	CE (DI LI)
WESTERN HERITAGE INS CO	AZ	37150	(614) 249-1545	115,554,359	19,540,465	96,013,894	2,616,587	CI DI MT PI SU VE
WESTERN HOME INS CO	MN	26395	(952) 835-5350	35,359,392	16,428,124	18,931,268	0	CI MT PI
WESTERN INS CO	NV	10008	(775) 829-6650	36,830,224	19,531,409	17,298,815	177,371	SU
WESTERN INS RRG, INC.	AZ	11978	(602) 427-3234	573,415	40,691	532,723	0	RG
WESTERN MUTUAL INS CO	UT	68420	Name changed	l 11/1/10, now kno	wn as WMI MUTU	JAL INS CO		
WESTERN NATIONAL ASSURANCE CO	MN	24465	(952) 835-5350	42,473,624	23,580,702	18,892,922	0	CI DI MT PI SU VE
WESTERN NATIONAL LIFE INS CO	ΤX	70432	(800) 424-4990	44,568,634,203	41,059,789,555	3,508,844,648	43,257,148	DI LI VA
WESTERN PACIFIC MUTUAL INS CO, A RRG	CO	40940	(303) 388-5688	134,314,186	50,006,497	84,307,689	136,728	CI
WESTERN RESERVE LIFE ASSURANCE CO. OF OHIO	OH	91413	(727) 299-1800	9,497,886,339	8,986,621,846	511,264,493	10,491,074	DI LI VA VL
WESTERN SURETY CO	SD	13188	(605) 336-0850	1,481,291,531	655,652,853	825,638,678	5,989,037	CI SU
WESTERN UNITED LIFE ASSURANCE CO	WA	77925	(800) 247-2045	753,863,995	727,771,076	26,092,919	529,741	REHABILITATION
WESTERN-SOUTHERN LIFE ASSURANCE CO	OH	92622	(513) 629-1800	11,725,339,580	10,693,006,148	1,032,333,432	13,130,719	DI LI VA
WESTFIELD INS CO	OH	24112	(330) 887-0101	2,231,574,723	1,485,235,662	746,339,061	19,283,355	CW DI MT PI SU VE
WESTFIELD NATIONAL INS CO	OH		(330) 887-0101	489,254,573	296,095,044	193,159,529	856,399	CW DI MT PI SU VE
WESTMINSTER VILLAGE **	AZ		(480) 451-2000	35,659,060	50,019,303	(14,360,243)	0	LC
WESTPORT INS CORP	MO		(913) 676-5200	5,784,689,464	4,108,569,431	1,676,120,033	4,276,436	CW DI MT PI SU VE
WESTPORT LIFE INS CO	AZ		(602) 254-5866	13,789,451	5,655,322	8,134,129	0	LR
WESTWARD LIFE INS CO	AZ		(540) 776-8117	10,023,862	1,885,503	8,138,359	69,639	DILI
WEG NATIONAL TITLE INS CO	SC		(803) 799-4747	15,776,017	5,571,020	10,204,997	97,797	TI
	50	51152	(303) / //-14/	10,770,017	5,571,020	10,204,777	/1,1/1	11

Company Names: Authorized Lines:

 CO = COMPANY
 CORP = CORPORATION
 INS = INSURANCE
 RRG = RISK RETENTION GROUP

 CE = CERTIFICATE OF EXEMPTION (WITH LINES OF AUTHORITY)
 CI = CASUALTY
 CP = CAPTIVE INSURER
 CW = CASUALTY WITH WORKERS' COMPENSATION
 DI = DISABILITY
 DS = DENTAL SERVICE

 HC = HEALTH CARE SERVICES ORGANIZATION
 HS = HOSPITAL SERVICE
 LC = LIFE CARE PROVIDER
 LP = LIFE CARE PROVIDER PROVISIONAL PERMIT

 LI = LIFE
 LR = LIFE AND DISABILITY REINSURANCE
 MG = MORTGAGE GUARANTY
 MR = MECHANICAL REIMBURSEMENT REINSURANCE
 MS = MEDICAL SERVICE

 MT = MARINE AND TRANSPORTATION OS = OPTOMETRIC SERVICE
 PD = PREPAID DENTAL PLAN
 PI = PROPERTY
 PL = PREPAID LEGAL

 RG = DOMESTIC RISK RETENTION GROUP
 SU = SURETY
 TI = TITLE
 UR = UNAFFILIATED CREDIT LIFE AND DISABILITY REINSURANCE
 VA = VARIABLE ANNUITY

 VE = VEHICLE
 VL = VARIABLE LIFE
 UR = UNAFFILIATED CREDIT LIFE AND DISABILITY REINSURANCE
 VA = VARIABLE ANNUITY

Financial information is as of 12/31/2010 unless alternative fiscal year end is indicated. † Fiscal year financial information due August 1 or November 1, 2011 pursuant to A.R.S. § 20-1083. ‡ Financial information was not required during this period or is not available due to regulatory action or notification of merger or withdrawal.

INSURERS AUTHORIZED IN ARIZONA AS OF DECEMBER 31, 2010 - (continued)										
NAME	DOMICILE	NAIC #	TELEPHONE	ASSETS	LIABILITIES	CAPITAL & SURPLUS	ARIZONA PREMIUMS	AUTHORIZED LINES		
WHITE MOUNTAINS REINSURANCE CO OF AMERICA	NY	38776	(212) 312-2500	2,400,519,952	1,657,962,462	742,557,490	0	CW MT PI SU VE		
WILLIAMSBURG NATIONAL INS CO	MI	25780	(248) 358-1100	114,434,150	91,412,734	23,021,416	393,620	CW MT PI SU VE		
WILSHIRE INS CO	NC	13234	(919) 833-1600	173,173,836	84,579,344	88,594,492	5,306,294	CI DI MT PI SU VE		
WILTON REASSURANCE CO	MN	66133	(203) 862-3172	1,383,624,845	1,055,563,293	328,061,553	0	DI LI		
WILTON REASSURANCE LIFE CO OF NEW YORK	NY	60704	(203) 762-4400	1,199,634,337	1,100,983,465	98,650,873	330,037	DI LI VA VL		
WINDSOR LIFE INS CO	TX	65960	(214) 559-0850	2,836,780	87,982	2,748,798	0	DI LI		
WMI MUTUAL INS CO	UT	68420	(801) 263-8000	13,260,222	6,923,584	6,336,638	1,005,847	DI LI		
WOMAN'S LIFE INS SOCIETY	MI	56170	(810) 985-5191	186,505,144	158,433,218	28,071,927	7,121	LI		
WOODMEN OF THE WORLD LIFE INS SOCIETY	NE	57320	(402) 342-1890	8,570,567,800	7,671,064,644	899,503,156	1,845,384	VA DI LI VL		
WORK FIRST CASUALTY CO	DE	31232	(302) 477-1710	40,283,670	29,961,639	10,322,031	681,949	CW		
WORKMEN'S AUTO INS CO	CA	13250	(213) 747-6492	61,092,501	39,439,947	21,652,554	1,281	CI MT PI SU VE		
WORKMEN'S LIFE INS CO	AZ	78409	(213) 747-6492	506,536	5,640	500,896	0	DI LI		
WORLD CORP INS CO	NE	79987	(402) 496-8000	23,308,315	662,329	22,645,986	23,494	DI LI		
WORLD INS CO	NE	70629	(402) 496-8000	275,063,491	160,907,805	114,155,686	4,525,385	DI LI		
WRM AMERICA INDEMNITY CO, INC.	NY	20273	(516) 750-9412	56,250,324	4,578,265	51,672,060	433,489	CW DI MT PI SU VE		
XL INS AMERICA, INC.	DE	24554	(203) 964-5200	674,094,240	428,797,875	245,296,365	2,837,949	CW MT PI SU VE		
XL INS CO OF NEW YORK, INC.	NY	40193	(203) 964-5200	223,634,077	146,566,059	77,068,018	0	CI MT PI SU VE		
XL LIFE INS AND ANNUITY CO	IL	88080	(847) 517-2990	7,541,503	552,255	6,989,248	0	DI LI		
XL RE LIFE AMERICA INC.	DE	80586	Name change	d 1/5/10, now knov	OF AMERICA					
XL REINSURANCE AMERICA INC.	NY	20583	(203) 964-5200	5,218,962,173	2,945,251,670	2,273,710,503	0	CW MT PI SU VE		
XL SPECIALTY INS CO	DE	37885	(203) 964-5200	498,918,153	320,168,786	178,749,367	13,169,943	CW MT PI SU VE		
XPRESS ASSURANCE, INC.	AZ		(602) 427-3251	Fi	inancial Informati	on Not Available		CP		
YADKIN VALLEY LIFE INS CO	AZ	90735	(803) 931-1720	412,546	82,571	329,975	0	LR		
YORK INS CO	RI	24325	(401) 453-7000	20,683,125	10,294,435	10,388,690	0	CW MT PI		
YOSEMITE INS CO	IN	26220	(812) 468-5338	373,964,395	84,817,135	289,147,260	780,152	CI DI MT PI SU VE		
YOUNG AMERICA INS CO	TX	27090	(214) 333-4002	35,609,599	21,088,681	14,520,917	9,721,130	CI PI VE		
ZALE INDEMNITY CO	TX	30325	(972) 580-4080	20,659,042	7,462,225	13,196,817	44,926	CI MT PI SU		
ZALE LIFE INS CO	AZ	71323	(972) 580-4080	10,709,892	2,388,719	8,321,173	22,257	DI LI		
ZENITH INS CO	CA	13269	(818) 713-1000	1,703,545,873	1,013,391,735	690,154,139	852,741	CW MT PI SU VE		
ZURICH AMERICAN INS CO	NY	16535	(847) 605-6000	29,420,388,445	22,046,223,864	7,374,164,582	60,994,429	CW DI MT PI PL SU VE		
ZURICH AMERICAN INS CO OF ILLINOIS	IL	27855	(847) 605-6000	46,511,886	9,168,852	37,343,034	639,578	CW MT PI SU VE		
ZURICH AMERICAN LIFE INS CO	IL	90557	(877) 301-5376	13,208,145,900	13,023,984,494	184,161,406	1,256,794	DI LI VA VL		
1873 GROUP, INC.	AZ		(602) 427-3251	Fi	inancial Informati	on Not Available		CP		
2-10 INS CO, A RRG	DC	13792	92 Name changed 8/25/10, now known as NEW HOME WARRANTY INS CO., A RRG							
21ST CENTURY ADVANTAGE INS CO	MN	25232	(302) 252-2000	31,944,730	7,071,760	24,872,970	11,815,473	CW DI MT PI SU VE		
21ST CENTURY CENTENNIAL INS CO	PA	34789	(302) 252-2000	556,682,298	129,151,944	427,530,354	644,095	CI DI MT PI SU VE		
21ST CENTURY INDEMNITY INS CO	PA	43974	(302) 252-2000	53,830,652	13,041,098	40,789,554	1,087,455	CI DI MT PI VE		
21ST CENTURY INS CO OF THE SOUTHWEST	TX	10245	(302) 252-2000	3,901,539	194,368	3,707,171	5,592,602	CI MT PI SU VE		
21ST CENTURY NATIONAL INS CO	NY	36587	(302) 252-2000	27,472,272	6,430,953	21,041,319	4,806,128	CI DI MT PI SU VE		

Company Names: Authorized Lines:

 CO = COMPANY
 CORP = CORPORATION
 INS = INSURANCE
 RRG = RISK RETENTION GROUP

 CE = CERTIFICATE OF EXEMPTION (WITH LINES OF AUTHORITY)
 CI = CASUALTY
 CP = CAPTIVE INSURER
 CW = CASUALTY WITH WORKERS' COMPENSATION
 DI = DISABILITY
 DS = DENTAL SERVICE

 HC = HEALTH CARE SERVICES ORGANIZATION
 HS = HOSPITAL SERVICE
 LC = LIFE CARE PROVIDER
 LP = LIFE CARE PROVIDER PROVISIONAL PERMIT

 LI = LIFE
 LR = LIFE AND DISABILITY REINSURANCE
 MG = MORTGAGE GUARANTY
 MR = MECHANICAL REIMBURSEMENT REINSURANCE
 MS = MEDICAL SERVICE

 MT = MARINE AND TRANSPORTATION OS = OPTOMETRIC SERVICE
 PD = PREPAID DENTAL PLAN
 PI = PROPERTY
 PL = PREPAID LEGAL

 RG = DOMESTIC RISK RETENTION GROUP
 SU = SURETY
 TI = TITLE
 UR = UNAFFILIATED CREDIT LIFE AND DISABILITY REINSURANCE
 VA = VARIABLE ANNUITY

 VE = VEHICLE
 VL = VARIABLE LIFE
 UR = UNAFFILIATED CREDIT LIFE AND DISABILITY REINSURANCE
 VA = VARIABLE ANNUITY

Financial information is as of 12/31/2010 unless alternative fiscal year end is indicated. † Fiscal year financial information due August 1 or November 1, 2011 pursuant to A.R.S. § 20-1083. ‡ Financial information was not required during this period or is not available due to regulatory action or notification of merger or withdrawal.

NAME	DOMICILE	NAIC #	TELEPHONE	ASSETS	LIABILITIES	CAPITAL & SURPLUS	Arizona <i>A</i> Premiums	AUTHORIZED LINES
21ST CENTURY NORTH AMERICA INS CO	NY	32220	(302) 252-2000	699,204,790	239,743,048	459,461,742	10,774,573	CI DI MT PI SU VE
21ST CENTURY PREFERRED INS CO	PA	22225	(302) 252-2000	48,347,575	12,949,353	35,398,222	1,311,394	CI DI MT PI SU VE
21ST CENTURY PREMIER INS CO	PA	20796	(302) 252-2000	263,893,860	63,942,444	199,951,416	278,858	CW DI MT PI SU VE
5 STAR LIFE INS CO	LA	77879	(703) 706-5975	202,943,444	150,154,482	52,788,962	2,465,532	DI LI

 CO = COMPANY
 CORP = CORPORATION
 INS = INSURANCE
 RRG = RISK RETENTION GROUP

 CE = CERTIFICATE OF EXEMPTION (WITH LINES OF AUTHORITY)
 CI = CASUALTY
 CP = CAPTIVE INSURER
 CW = CASUALTY WITH WORKERS' COMPENSATION
 DI = DISABILITY
 DS = DENTAL SERVICE

 HC = HEALTH CARE SERVICES ORGANIZATION
 HS = HOSPITAL SERVICE
 LC = LIFE CARE PROVIDER
 LP = LIFE CARE PROVIDER PROVISIONAL PERMIT

 LI = LIFE LAND DISABILITY REINSURANCE
 MG = MORTGAGE GUARANTY
 MR = MECHANICAL REIMBURSEMENT REINSURANCE
 MS = MEDICAL SERVICE

 MT = MARINE AND TRANSPORTATION
 OS = OPTOMETRIC SERVICE
 PD = PREPAID DENTAL PLAN
 PI = PROPERTY
 PL = PREPAID LEGAL

 RG = DOMESTIC RISK RETENTION GROUP
 SU = SURETY
 TI = TITLE
 UR = UNAFFILIATED CREDIT LIFE AND DISABILITY REINSURANCE
 VA = VARIABLE ANNUITY

 VE = VEHICLE
 VL = VARIABLE LIFE
 VA = VARIABLE ANNUITY
 VE = VEHICLE
 VL = VARIABLE LIFE

 Company Names: Authorized Lines:

Financial information is as of 12/31/2010 unless alternative fiscal year end is indicated. † Fiscal year financial information due August 1 or November 1, 2011 pursuant to A.R.S. § 20-1083. ‡ Financial information was not required during this period or is not available due to regulatory action or notification of merger or withdrawal.

TOP 25 AUTHORIZED PREMIUM WRITERS FOR SELECT LINES OF BUSINESS

FIRE

2010 Ranking of Top Twenty-Five Insurers by Premiums Written

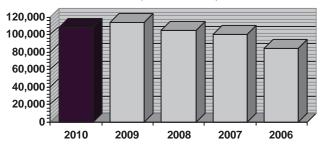
	(\$000 Omitted)										
			Markat	Share	PREMIUMS WRITTEN	PREMIUMS EARNED	LOSSES PAID	LOSSES	LOSS RATIO		
	NAIC#	INSURER NAME	110	'09	(1)	(2)	(3)	(4)	(4)/(2)		
1.	42978	AMERICAN SECURITY INS CO	19.2%	20.8%	20,844	22,657	2,510	2,747	12.1%		
2.	24813	BALBOA INS CO	7.4%	6.9%	8,000	7,836	720	721	9.2%		
3.	21482	FACTORY MUTUAL INS CO	5.2%	5.7%	5,673	5,988	3,120	1,001	16.7%		
4.	18988	AUTO-OWNERS INS CO	5.1%	4.9%	5,595	5,626	3,922	4,812	85.5%		
5.	23035	LIBERTY MUTUAL FIRE INS CO	4.0%	3.8%	4,404	4,241	843	4,745	111.9%		
6.	25658	TRAVELERS INDEMNITY CO, THE	3.4%	3.8%	3,678	3,978	913	665	16.7%		
7.	11185	FOREMOST INS CO GRAND RAPIDS, MICHIGAN	3.4%	2.5%	3,655	3,170	1,894	1,996	63.0%		
8.	16535	ZURICH AMERICAN INS CO	2.9%	2.2%	3,188	2,923	0	62	2.1%		
9.	35300	ALLIANZ GLOBAL RISKS US INS CO	2.9%	2.5%	3,156	3,141	63	325	10.3%		
10.	24740	SAFECO INS CO OF AMERICA	2.6%	2.4%	2,782	2,743	723	2,031	74.0%		
11.	25674	TRAVELERS PROPERTY CASUALTY CO OF AMERICA	2.5%	2.5%	2,715	2,937	350	282	9.6%		
12.	19062	AUTOMOBILE INS CO OF HARTFORD, CT, THE	2.2%	1.7%	2,425	2,160	937	893	41.3%		
13.	23469	AMERICAN MODERN HOME INS CO	2.1%	2.4%	2,335	2,348	1,076	1,303	55.5%		
14.	20443	CONTINENTAL CASUALTY CO	1.9%	1.1%	2,090	1,765	36	467	26.5%		
15.	25941	UNITED SERVICES AUTOMOBILE ASSOCIATION	1.9%	1.9%	2,090	2,148	148	(14)	(0.7%)		
16.	41297	SCOTTSDALE INS CO	1.8%	2.1%	1,916	2,119	488	414	19.5%		
17.	10014	AFFILIATED FM INS CO	1.6%	1.4%	1,783	1,628	2,323	(2,280)	(140.0%)		
18.	10921	AAA FIRE & CASUALTY INS CO	1.6%	1.3%	1,757	1,571	2,120	2,761	175.7%		
19.	26247	AMERICAN GUARANTEE AND LIABILITY INS CO	1.3%	1.4%	1,384	1,394	0	(11)	(0.8%)		
20.	38652	AMERICAN MODERN SELECT INS CO	1.3%	1.0%	1,382	1,261	325	429	34.0%		
21.	25968	USAA CASUALTY INS CO	1.2%	1.2%	1,297	1,366	12	29	2.1%		
22.	26905	CENTURY-NATIONAL INS CO	0.9%	0.9%	976	977	372	407	41.7%		
23.	37710	FIRST AMERICAN PROPERTY & CASUALTY INS CO	0.9%	0.8%	929	911	793	898	98.6%		
24.	24554	XL INS AMERICA, INC.	0.8%	0.9%	870	869	0	65	7.5%		
25.	21415	EMPLOYERS MUTUAL CASUALTY CO	0.8%	0.8%	849	911	599	618	67.9%		
		Current Year Top 25:	78.9%		85,774	86,667	24,289	25,364	29.3%		
		Total for Current Year: 254 Insurers			108,748	110,281	45,156	43,008	39.0%		

Total for Current Year: 254 Insurers Prior Year: 253 Insurers

CO = COMPANY CORP = CORPORATION INS = INSURANCE RRG = RISK RETENTION GROUP Company Names:

Note: Due to rounding, numbers may not produce the totals presented.

Insurers Reporting may include insurers that did not have any written premiums but may have reported other activity such as Direct Premiums Earned, Dividends Paid, Losses Paid and Losses Incurred.



Total Arizona Premiums for This Line for All Insurers Reporting (\$000 Omitted)

113,923

109,400

26,948

30,866

28.2%

HOMEOWNERS MULTIPLE PERIL

2010 Ranking of Top Twenty-Five Insurers by Premiums Written

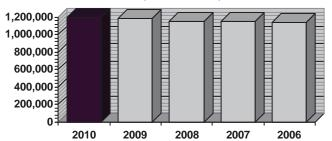
(\$000 Omitted)

	(\$000 Officied)			lieu)					
	NAIC#	INSURER NAME	Market	Share	PREMIUMS WRITTEN	PREMIUMS EARNED	LOSSES PAID	LOSSES INCURRED	loss Ratio
			'10	'09	(1)	(2)	(3)	(4)	(4)/(2)
1.	25143	STATE FARM FIRE AND CASUALTY CO	21.1%	20.5%	253,008	248,127	249,545	269,601	108.7%
2.	21598	FARMERS INS CO OF ARIZONA	8.0%	9.5%	95,502	105,045	77,149	98,082	93.4%
3.	19275	AMERICAN FAMILY MUTUAL INS CO	7.3%	7.6%	87,301	89,032	85,302	130,136	146.2%
4.	17230	ALLSTATE PROPERTY AND CASUALTY INS CO	5.3%	5.2%	63,310	63,069	70,613	170,386	270.2%
5.	21652	FARMERS INS EXCHANGE	4.0%	3.4%	47,561	43,939	31,462	38,092	86.7%
6.	19240	ALLSTATE INDEMNITY CO	3.7%	4.2%	43,805	47,051	38,619	78,555	167.0%
7.	25941	UNITED SERVICES AUTOMOBILE ASSOCIATION	3.1%	2.8%	37,602	35,385	40,617	49,399	139.6%
8.	19232	ALLSTATE INS CO	2.3%	2.6%	27,777	29,453	30,730	62,239	211.3%
9.	25968	USAA CASUALTY INS CO	2.3%	2.1%	27,578	26,193	33,222	43,885	167.5%
10.	34690	PROPERTY AND CASUALTY INS CO OF HARTFORD	2.3%	2.3%	27,326	27,278	31,155	40,907	150.0%
11.	11185	FOREMOST INS CO GRAND RAPIDS, MICHIGAN	2.3%	2.2%	27,110	26,337	22,069	26,247	99.7%
12.	26298	METROPOLITAN PROPERTY AND CASUALTY INS CO	2.1%	2.0%	25,019	24,544	26,903	32,573	132.7%
13.	27998	TRAVELERS HOME AND MARINE INS CO, THE	1.9%	1.6%	23,273	21,109	16,689	19,903	94.3%
14.	10921	AAA FIRE & CASUALTY INS CO	1.6%	1.5%	19,473	18,329	23,779	31,517	172.0%
15.	20990	COUNTRY MUTUAL INS CO	1.3%	1.4%	16,020	16,537	19,622	30,509	184.5%
16.	20346	PACIFIC INDEMNITY CO	1.3%	1.4%	15,998	16,203	7,799	10,895	67.2%
17.	23035	LIBERTY MUTUAL FIRE INS CO	1.2%	1.4%	14,884	15,947	11,015	15,822	99.2%
18.	24740	SAFECO INS CO OF AMERICA	1.1%	1.0%	12,988	12,308	8,176	13,703	111.3%
19.	13773	FARM BUREAU PROPERTY & CASUALTY INS CO	1.0%	1.0%	11,642	11,370	10,121	11,924	104.9%
20.	20419	HOMESITE INDEMNITY CO	0.9%	1.0%	10,697	10,874	12,130	13,220	121.6%
21.	11000	SENTINEL INS CO, LTD.	0.9%	0.9%	10,483	10,608	12,385	13,122	123.7%
22.	37478	HARTFORD INS CO OF THE MIDWEST	0.9%	0.9%	10,261	10,414	15,664	20,453	196.4%
23.	19623	AMERICAN SUMMIT INS CO	0.8%	0.9%	9,910	9,988	8,620	9,163	91.7%
24.	33588	FIRST LIBERTY INS CORP, THE	0.8%	0.9%	9,722	9,997	7,285	9,974	99.8%
25.	29068	IDS PROPERTY CASUALTY INS CO	0.8%	0.7%	9,710	8,951	13,285	14,409	161.0%
		Current Year Top 25:	78.3%		937,961	938,087	903,953	1,254,716	133.8%
		Total for Current Year: 183 Insurers			1,198,006	1,195,040	1,188,587	1,663,265	139.2%
		Prior Year: 193 Insurers			1,186,128	1,169,339	543,278	550,569	47.1%

Company Names: CO = COMPANY CORP = CORPORATION INS = INSURANCE RRG = RISK RETENTION GROUP

Note: Due to rounding, numbers may not produce the totals presented.

Insurers Reporting may include insurers that did not have any written premiums but may have reported other activity such as Direct Premiums Earned, Dividends Paid, Losses Paid and Losses Incurred.



Total Arizona Premiums for This Line for All Insurers Reporting (\$000 Omitted)

COMMERCIAL MULTIPLE PERIL

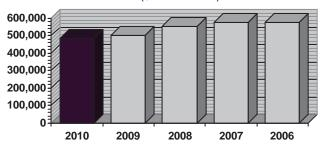
2010 Ranking of Top Twenty-Five Insurers by Premiums Written

(\$000 Omitted) PREMIUMS PREMIUMS LOSSES LOSSES LOSS NAIC# INSURER NAME Market Share WRITTEN EARNED PAID INCURRED RATIO '10 '09 (1) (2) (3) (4) (4)/(2) 1. 18058 PHILADELPHIA INDEMNITY INS CO 4.7% 3.8% 22.842 21.052 11.227 22.914 108.8% 2. 25143 STATE FARM FIRE AND CASUALTY CO 4.4% 4.5% 21,539 22,200 12,548 14,758 66.5% 3. 21598 FARMERS INS CO OF ARIZONA 4.0% 4.2% 19,561 20,276 11,435 10,701 52.8% 4. 19275 AMERICAN FAMILY MUTUAL INS CO 3.9% 4.1% 18,789 19,341 15,991 18,426 95.3% 5. 29424 HARTFORD CASUALTY INS CO 3.7% 4.3% 18,022 20,119 14,418 16,466 81.8% 6. 18333 PEERLESS INDEMNITY INS CO 3.5% 2.5% 17.023 14.862 10,052 15.276 102.8% 7. 19240 ALLSTATE INDEMNITY CO 3.2% 15,477 15,108 13,551 28,014 185.4% 3.1% 8. 25674 TRAVELERS PROPERTY CASUALTY CO OF AMERICA 3.0% 3.1% 14.680 15.383 8.589 17.767 115.5% 9. 32700 OWNERS INS CO 2.8% 2.9% 13,855 14,278 11,778 1,834 12.8% 10. 21709 TRUCK INS EXCHANGE 2.7% 13,008 12,964 11,822 19,945 153.9% 2.6% 11. 20281 FEDERAL INS CO 2.6% 12,723 12,674 3,809 9,401 74.2% 2 4% 12. 21652 FARMERS INS EXCHANGE 12,048 11,791 8,877 10,464 88.8% 2.5% 2.3% 13. 21687 MID-CENTURY INS CO 2.4% 2.3% 11,529 11,333 9,961 25,225 222.6% 14. 10677 CINCINNATI INS CO, THE 10,569 10,967 4,981 10,609 96.7% 2.2% 2.1% 15. 19046 TRAVELERS CASUALTY INS CO OF AMERICA 2.1% 1.3% 9,999 8,193 10,975 17,925 218.8% 16. 39217 QBE INS CORP 2.0% 1.6% 9,973 9,363 1,954 3,027 32.3% 19100 AMCO INS CO 9,872 12,691 9,443 13,463 106.1% 17. 2.0% 3.5% 18. 18988 AUTO-OWNERS INS CO 8,687 4,705 5,775 1.6% 1.9% 7,921 66.5% 19. 21857 AMERICAN INS CO, THE 1.5% 1.7% 7,430 7,611 7,234 10,811 142.0% 20. 13773 FARM BUREAU PROPERTY & CASUALTY INS CO 1.5% 1.5% 7,200 7,217 4,140 6,079 84.2% 21. 20478 NATIONAL FIRE INS CO OF HARTFORD 1.3% 1.3% 6,505 6,052 6,282 8,457 139.7% 22. 19232 ALLSTATE INS CO 1.2% 1.4% 6,073 6,471 5,236 10,251 158.4% 23. 25658 TRAVELERS INDEMNITY CO, THE 1.2% 0.8% 5,826 5,061 3,310 3,989 78.8% 24. 21873 FIREMAN'S FUND INS CO 1.1% 2.1% 5,529 8,156 1,599 7,380 90.5% 25. 25666 TRAVELERS INDEMNITY CO OF AMERICA, THE 1.1% 5,933 5,876 8,228 138.7% 1.4% 5,414 103.1% Current Year Top 25: 62.3% 303.405 307.783 209.794 317.183 487,051 Total for Current Year: 296 Insurers 495.768 375.701 619.095 124.9% Prior Year: 298 Insurers 504,914 519,151 254,821 179,372 34.6%

Company Names: CO = COMPANY CORP = CORPORATION INS = INSURANCE RRG = RISK RETENTION GROUP

Note: Due to rounding, numbers may not produce the totals presented.

Insurers Reporting may include insurers that did not have any written premiums but may have reported other activity such as Direct Premiums Earned, Dividends Paid, Losses Paid and Losses Incurred.



Total Arizona Premiums for This Line for All Insurers Reporting (\$000 Omitted)

MEDICAL MALPRACTICE

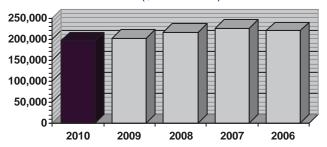
2010 Ranking of Top Twenty-Five Insurers by Premiums Written

(***	O IN
(\$000	Omitted)

	(\$000 Omitted)										
	NAIC#	INSURER NAME	Market	Share	PREMIUMS WRITTEN	PREMIUMS EARNED	LOSSES PAID	LOSSES INCURRED	LOSS RATIO		
	NAIO		'10	'09	(1)	(2)	(3)	(4)	(4)/(2)		
1.	32832	MUTUAL INS CO OF ARIZONA	67.4%	68.8%	138,262	143,221	44,159	29,356	20.5%		
2.	11843	MEDICAL PROTECTIVE CO, THE	5.4%	4.8%	10,996	10,292	2,485	4,660	45.3%		
3.	44083	PREFERRED PHYSICIANS MEDICAL RRG, INC.	3.9%	3.8%	8,076	8,090	0	2,995	37.0%		
4.	11598	APPLIED MEDICO-LEGAL SOLUTIONS RRG, INC.	2.6%	2.8%	5,376	5,640	2,882	1,950	34.6%		
5.	20443	CONTINENTAL CASUALTY CO	2.6%	2.3%	5,261	5,053	1,861	(385)	(7.6%)		
6.	20427	AMERICAN CASUALTY CO OF READING, PENNSYLVANIA	1.8%	1.7%	3,641	3,608	725	1,268	35.1%		
7.	34495	DOCTORS' CO, AN INTERINSURANCE EXCHANGE, THE	1.7%	1.3%	3,557	3,463	1,838	(365)	(10.5%)		
8.	13067	PROFESSIONALS RRG, INC.	1.7%	1.6%	3,450	3,450	1,001	2,260	65.5%		
9.	19445	NATIONAL UNION FIRE INS CO OF PITTSBURGH, PA	1.2%	1.3%	2,509	2,628	14	1,473	56.0%		
10.	44105	OPHTHALMIC MUTUAL INS. CO., RRG	1.0%	0.9%	2,027	2,064	150	1,105	53.6%		
11.	15865	NCMIC INS CO	0.9%	0.9%	1,934	1,911	207	1,643	86.0%		
12.	12754	MEDICUS INS CO	0.9%	0.6%	1,902	1,567	0	521	33.3%		
13.	11976	CENTURION MEDICAL LIABILITY PROTECTIVE RRG, INC.	0.9%	0.8%	1,820	1,753	0	169	9.7%		
14.	14460	PODIATRY INS CO OF AMERICA	0.8%	0.7%	1,623	1,556	968	2,605	167.4%		
15.	22667	ACE AMERICAN INS CO	0.8%	0.7%	1,613	1,573	0	136	8.6%		
16.	37656	ANESTHESIOLOGISTS PROFESSIONAL ASSURANCE CO	0.7%	0.7%	1,426	1,442	515	(710)	(49.2%)		
17.	44121	OMS NATIONAL INS CO, RRG	0.6%	0.6%	1,238	1,209	200	21	1.8%		
18.	12189	OCEANUS INS CO, A RRG	0.5%	0.4%	1,007	923	82	(2)	(0.2%)		
19.	10903	AMERICAN EXCESS INS EXCHANGE	0.5%	0.5%	983	1,040	0	24	2.3%		
20.	12167	CHARITABLE SERVICE PROVIDERS RECIPROCAL RRG	0.4%	0.4%	876	876	1	5	0.6%		
21.	26257	MEDAMERICA MUTUAL RRG, INC.	0.4%	0.7%	761	1,168	0	781	66.9%		
22.	11798	CONTINUING CARE RRG, INC.	0.4%	0.3%	727	727	548	552	75.9%		
23.	12373	CARING COMMUNITIES, A RECIPROCAL RRG	0.3%	0.4%	702	778	207	313	40.3%		
24.	11840	FAIRWAY PHYSICIANS INS CO, A RRG	0.2%	0.1%	485	250	0	55	21.9%		
25.	22810	CHICAGO INS CO	0.2%	0.6%	415	908	717	804	88.5%		
		Current Year Top 25:	97.8%		200,664	205,191	58,560	51,234	25.0%		
		Total for Current Year: 85 Insurers			205,261	209,446	61,359	48,317	23.1%		
		Prior Year: 89 Insurers			210,388	208,550	67,109	90,950	43.6%		

CO = COMPANY CORP = CORPORATION INS = INSURANCE RRG = RISK RETENTION GROUP Company Names:

Note: Due to rounding, numbers may not produce the totals presented. Insurers Reporting may include insurers that did not have any written premiums but may have reported other activity such as Direct Premiums Earned, Dividends Paid, Losses Paid and Losses Incurred.



Total Arizona Premiums for This Line for All Insurers Reporting (\$000 Omitted)

WORKERS' COMPENSATION

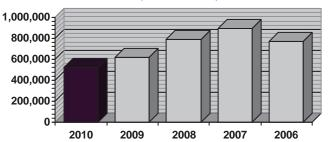
2010 Ranking of Top Twenty-Five Insurers by Premiums Written

(\$000 Omitted)										
	NAIC#		Market	Share	PREMIUMS WRITTEN	PREMIUMS EARNED	LOSSES PAID	LOSSES INCURRED	loss Ratio	
	NAIC#	INSURER NAME	'10	'09	(1)	(2)	(3)	(4)	(4)/(2)	
1.	36714	SCF ARIZONA	17.1%	31.1%	90,134	122,237	219,556	136,288	111.5%	
2.	12741	SCF PREMIER INS CO	5.6%	5.5%	29,726	31,391	13,640	26,686	85.0%	
3.	25674	TRAVELERS PROPERTY CASUALTY CO OF AMERICA	4.0%	4.0%	21,204	21,417	11,328	16,073	75.0%	
4.	13043	SCF GENERAL INS CO	3.7%	0.7%	19,552	14,509	2,751	13,503	93.1%	
5.	13209	SCF WESTERN INS CO	3.1%	1.7%	16,524	15,288	6,047	17,738	116.0%	
6.	23841	NEW HAMPSHIRE INS CO	3.1%	3.3%	16,322	18,278	6,573	12,874	70.4%	
7.	29459	TWIN CITY FIRE INS CO	2.9%	2.6%	15,431	15,215	7,064	14,555	95.7%	
8.	16535	ZURICH AMERICAN INS CO	2.7%	3.3%	14,249	14,382	5,556	7,109	49.4%	
9.	42404	LIBERTY INS CORP	2.6%	2.6%	13,676	13,242	3,710	5,256	39.7%	
10.	25658	TRAVELERS INDEMNITY CO, THE	2.5%	1.1%	12,944	11,553	4,669	3,610	31.2%	
11.	40142	AMERICAN ZURICH INS CO	2.3%	1.2%	12,305	6,627	1,605	7,221	109.0%	
12.	19445	NATIONAL UNION FIRE INS CO OF PITTSBURGH, PA	2.1%	1.9%	10,831	13,937	8,581	17,716	127.1%	
13.	26042	WAUSAU UNDERWRITERS INS CO	2.0%	1.4%	10,459	10,306	4,330	8,143	79.0%	
14.	41785	COLORADO CASUALTY INS CO	1.7%	0.6%	8,829	7,125	1,324	4,684	65.7%	
15.	19070	STANDARD FIRE INS CO, THE	1.6%	0.5%	8,662	6,090	1,552	3,431	56.3%	
16.	13210	SCF CASUALTY INS CO	1.5%	0.3%	7,871	5,906	1,061	4,713	79.8%	
17.	26069	WAUSAU BUSINESS INS CO	1.4%	1.0%	7,647	7,827	3,519	5,336	68.2%	
18.	25887	UNITED STATES FIDELITY AND GUARANTY CO	1.4%	1.4%	7,594	7,609	2,750	7,823	102.8%	
19.	37478	HARTFORD INS CO OF THE MIDWEST	1.4%	1.1%	7,286	7,020	2,600	1,910	27.2%	
20.	22357	HARTFORD ACCIDENT AND INDEMNITY CO	1.2%	0.4%	6,421	4,933	1,092	3,491	70.8%	
21.	19429	INSURANCE CO OF THE STATE OF PENNSYLVANIA, THE	1.2%	2.0%	6,070	6,933	5,097	8,443	121.8%	
22.	23035	LIBERTY MUTUAL FIRE INS CO	1.1%	1.0%	6,010	4,788	6,702	2,819	58.9%	
23.	30104	HARTFORD UNDERWRITERS INS CO	1.1%	0.8%	5,582	5,224	1,980	2,555	48.9%	
24.	18988	AUTO-OWNERS INS CO	1.0%	0.9%	5,328	5,449	2,770	3,689	67.7%	
25.	19410	COMMERCE AND INDUSTRY INS CO	1.0%	0.7%	5,065	4,637	3,386	3,340	72.0%	
Current Year Top 25: 69.3%					365,722	381,922	329,243	339,007	88.8%	
Total for Current Year: 313 Insurers					527,745	543,860	429,893	453,004	83.3%	
Prior Year: 309 Insurers						654,428	416,441	494,335	75.5%	

Company Names: CO = COMPANY CORP = CORPORATION INS = INSURANCE RRG = RISK RETENTION GROUP

Note: Due to rounding, numbers may not produce the totals presented.

Insurers Reporting may include insurers that did not have any written premiums but may have reported other activity such as Direct Premiums Earned, Dividends Paid, Losses Paid and Losses Incurred.



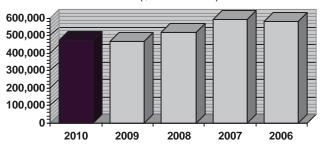
OTHER LIABILITY

2010 Ranking of Top Twenty-Five Insurers by Premiums Written

		(\$000	ted)						
	NAIC#	INSURER NAME	Market	Share	PREMIUMS	PREMIUMS EARNED	LOSSES PAID	LOSSES INCURRED	LOSS RATIO
	NAIC#	INSURER NAME	'10	'09	(1)	(2)	(3)	(4)	(4)/(2)
1.	19445	NATIONAL UNION FIRE INS CO OF PITTSBURGH, PA	10.9%	8.8%	51,543	50,330	37,038	36,494	72.5%
2.	16535	ZURICH AMERICAN INS CO	5.4%	4.7%	25,345	13,444	16,422	(15,100)	(112.3%)
3.	22667	ACE AMERICAN INS CO	4.1%	3.4%	19,495	18,926	4,950	13,126	69.4%
4.	20281	FEDERAL INS CO	4.0%	4.3%	19,144	19,826	6,494	9,455	47.7%
5.	25143	STATE FARM FIRE AND CASUALTY CO	3.8%	3.7%	17,991	17,440	4,108	5,222	29.9%
6.	20443	CONTINENTAL CASUALTY CO	3.0%	3.1%	14,095	14,056	4,531	8,342	59.3%
7.	18058	PHILADELPHIA INDEMNITY INS CO	2.6%	2.3%	12,319	11,472	4,395	6,166	53.7%
8.	10120	EVEREST NATIONAL INS CO	1.6%	0.5%	7,408	5,438	241	3,678	67.6%
9.	21652	FARMERS INS EXCHANGE	1.4%	1.5%	6,693	6,915	5,453	5,036	72.8%
10.	31194	TRAVELERS CASUALTY AND SURETY CO OF AMERICA	1.4%	1.4%	6,614	6,638	5,069	5,832	87.9%
11.	25658	TRAVELERS INDEMNITY CO, THE	1.4%	1.0%	6,564	5,267	1,184	1,585	30.1%
12.	26247	AMERICAN GUARANTEE AND LIABILITY INS CO	1.4%	4.1%	6,533	9,756	5,158	6,254	64.1%
13.	19275	AMERICAN FAMILY MUTUAL INS CO	1.3%	1.4%	5,948	6,156	4,463	1,838	29.8%
14.	25674	TRAVELERS PROPERTY CASUALTY CO OF AMERICA	1.2%	1.1%	5,740	5,719	6,796	1,467	25.7%
15.	10639	ATTORNEYS' LIABILITY ASSURANCE SOCIETY, INC. A RR	1.2%	1.4%	5,712	5,909	4,105	20,122	340.5%
16.	11150	ARCH INS CO	1.2%	0.9%	5,617	5,704	5,558	2,584	45.3%
17.	42307	NAVIGATORS INS CO	1.2%	1.6%	5,455	6,311	4,670	4,808	76.2%
18.	24147	OLD REPUBLIC INS CO	1.1%	1.6%	5,427	5,348	10	1,276	23.9%
19.	16691	GREAT AMERICAN INS CO	1.1%	1.3%	5,231	5,612	3,945	(1,642)	(29.3%)
20.	22322	GREENWICH INS CO	1.1%	1.6%	5,039	6,057	3,170	2,188	36.1%
21.	11991	NATIONAL CASUALTY CO	1.0%	1.1%	4,879	4,886	2,368	2,455	50.3%
22.	21415	EMPLOYERS MUTUAL CASUALTY CO	1.0%	1.1%	4,784	5,035	1,861	1,353	26.9%
23.	19917	LIBERTY INS UNDERWRITERS INC.	1.0%	0.8%	4,751	4,214	657	206	4.9%
24.	18988	AUTO-OWNERS INS CO	1.0%	1.1%	4,659	4,927	296	1,405	28.5%
25.	37885	XL SPECIALTY INS CO	1.0%	1.1%	4,647	4,880	4,748	(379)	(7.8%)
Current Year Top 25: 55.3%						250,264	137,691	123,770	49.5%
Total for Current Year: 485 Insurers						471,878	240,156	221,463	46.9%
Prior Year: 477 Insurers						493,231	248,758	221,115	44.8%

CO = COMPANY CORP = CORPORATION INS = INSURANCE RRG = RISK RETENTION GROUP Company Names:

Note: Due to rounding, numbers may not produce the totals presented. Insurers Reporting may include insurers that did not have any written premiums but may have reported other activity such as Direct Premiums Earned, Dividends Paid, Losses Paid and Losses Incurred.



PRIVATE PASSENGER AUTOMOBILE LIABILITY

2010 Ranking of Top Twenty-Five Insurers by Premiums Written

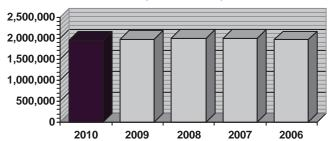
(\$000 Omitted)

		(\$000 Omitted)				DDELWUNG	100050	100050	1.000
	NAIC#	INSURER NAME	Market	Share	WRITTEN	PREMIUMS EARNED	LOSSES PAID	LOSSES INCURRED	LOSS RATIO
	147410#		'10	'09	(1)	(2)	(3)	(4)	(4)/(2)
1.	25178	STATE FARM MUTUAL AUTOMOBILE INS CO	14.5%	14.2%	282,841	282,324	170,677	179,540	63.6%
2.	21598	FARMERS INS CO OF ARIZONA	8.6%	8.6% 8.4%		163,903	81,952	69,166	42.2%
3.	19275	AMERICAN FAMILY MUTUAL INS CO	5.9%	6.1%	114,002	115,315	67,264	48,448	42.0%
4.	11851	PROGRESSIVE ADVANCED INS CO	5.6%	5.6% 5.2%		107,488	53,196	59,195	55.1%
5.	35882	GEICO GENERAL INS CO	4.2%	4.2% 4.1%		81,830	51,094	59,471	72.7%
6.	29688	ALLSTATE FIRE AND CASUALTY INS CO	4.0%	3.9%	78,366	78,448	45,392	51,381	65.5%
7.	37834	PROGRESSIVE PREFERRED INS CO	3.8%	3.3%	74,811	72,431	36,835	41,058	56.7%
8.	25941	UNITED SERVICES AUTOMOBILE ASSOCIATION	2.9%	2.8%	56,959	57,749	32,518	34,083	59.0%
9.	25968	USAA CASUALTY INS CO	2.6%	2.4%	50,465	50,481	32,423	35,906	71.1%
10.	22055	GEICO INDEMNITY CO	2.6%	2.5%	49,899	49,275	27,164	30,452	61.8%
11.	37770	AAA MEMBERS INS CO	2.0%	1.8%	39,798	37,284	23,891	23,003	61.7%
12.	25143	STATE FARM FIRE AND CASUALTY CO	2.0%	2.0%	38,490	39,064	24,547	27,948	71.5%
13.	23035	LIBERTY MUTUAL FIRE INS CO	1.9%	1.8%	36,525	36,300	21,616	22,629	62.3%
14.	25089	COAST NATIONAL INS CO	1.7%	1.4%	32,328	31,548	15,471	19,705	62.5%
15.	27120	TRUMBULL INS CO	1.6%	1.6%	30,843	30,876	17,208	18,917	61.3%
16.	22063	GOVERNMENT EMPLOYEES INS CO	1.5%	1.5%	29,246	29,445	18,575	18,535	62.9%
17.	17230	ALLSTATE PROPERTY AND CASUALTY INS CO	1.4%	1.8%	27,892	29,684	19,759	17,533	59.1%
18.	19232	ALLSTATE INS CO	1.4%	1.7%	27,547	29,015	18,632	14,549	50.1%
19.	40169	METROPOLITAN CASUALTY INS CO	1.0%	1.0%	19,424	19,476	11,108	13,211	67.8%
20.	24740	SAFECO INS CO OF AMERICA	1.0%	0.8%	18,832	15,963	8,230	7,057	44.2%
21.	18139	PEAK PROPERTY AND CASUALTY INS CORP	0.9%	0.6%	17,665	16,477	6,034	7,987	48.5%
22.	12521	SAFEWAY INS CO	0.8%	0.7%	16,284	16,062	7,793	9,713	60.5%
23.	25453	NATIONWIDE INS CO OF AMERICA	0.8%	0.8%	15,454	15,831	9,701	8,961	56.6%
24.	19283	AMERICAN STANDARD INS CO OF WISCONSIN	0.8%	0.9%	14,928	15,946	9,357	6,374	40.0%
25.	30104	HARTFORD UNDERWRITERS INS CO	0.7%	0.9%	14,362	15,736	7,873	9,731	61.8%
		Current Year Top 25:	74.3%		1,445,651	1,437,951	818,310	834,552	58.0%
		Total for Current Year: 303 Insurer	s		1,946,276	1,953,829	1,132,850	1,144,545	58.6%
		Prior Year: 308 Insurer	s		1,976,306	1,984,148	1,146,854	1,128,663	56.9%

Company Names: CO = COMPANY CORP = CORPORATION INS = INSURANCE RRG = RISK RETENTION GROUP

Note: Due to rounding, numbers may not produce the totals presented.

Insurers Reporting may include insurers that did not have any written premiums but may have reported other activity such as Direct Premiums Earned, Dividends Paid, Losses Paid and Losses Incurred.



COMMERCIAL AUTOMOBILE LIABILITY

2010 Ranking of Top Twenty-Five Insurers by Premiums Written

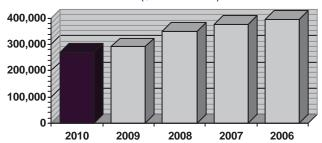
(\$000 Or	mitted)

		(\$0(JU UIIII	'					
	NAIC#	INSURER NAME	Market		PREMIUMS WRITTEN	PREMIUMS EARNED	LOSSES PAID	LOSSES INCURRED	loss Ratio
			'10	'09	(1)	(2)	(3)	(4)	(4)/(2)
1.	13736	RED ROCK RRG, INC.	5.2%	0.0%	14,857	14,857	0	0	0.0%
2.	11770	UNITED FINANCIAL CASUALTY CO	4.6%	5.2%	13,183	13,947	7,127	5,373	38.5%
3.	21326	EMPIRE FIRE AND MARINE INS CO	3.2%	4.1%	9,106	9,649	978	718	7.4%
4.	21415	EMPLOYERS MUTUAL CASUALTY CO	3.0%	3.4%	8,466	9,208	4,373	1,681	18.3%
5.	18333	PEERLESS INDEMNITY INS CO	3.0%	2.3%	8,442	7,583	1,485	2,571	33.9%
6.	18058	PHILADELPHIA INDEMNITY INS CO	2.9%	2.4%	8,363	7,550	2,541	4,864	64.4%
7.	25674	TRAVELERS PROPERTY CASUALTY CO OF AMERICA	2.9%	3.3%	8,132	8,740	5,398	5,325	60.9%
8.	23787	NATIONWIDE MUTUAL INS CO	2.7%	4.9%	7,638	10,677	11,613	8,772	82.2%
9.	32700	OWNERS INS CO	2.4%	2.6%	6,920	7,259	4,403	3,511	48.4%
10.	10677	CINCINNATI INS CO, THE	2.4%	2.7%	6,849	7,324	3,528	1,154	15.8%
11.	16535	ZURICH AMERICAN INS CO	2.1%	2.6%	6,084	6,840	1,788	3,391	49.6%
12.	11371	GREAT WEST CASUALTY CO	2.1%	2.3%	5,983	6,550	3,837	4,614	70.4%
13.	19100	AMCO INS CO	2.1%	0.8%	5,961	4,200	1,306	242	5.8%
14.	19445	NATIONAL UNION FIRE INS CO OF PITTSBURGH, PA	2.0%	0.8%	5,571	5,775	5,537	7,517	130.2%
15.	25615	CHARTER OAK FIRE INS CO	1.9%	1.5%	5,449	4,843	807	1,539	31.8%
16.	24112	WESTFIELD INS CO	1.9%	2.0%	5,267	5,606	4,184	1,835	32.7%
17.	22667	ACE AMERICAN INS CO	1.7%	1.5%	4,849	4,837	334	1,956	40.4%
18.	21687	MID-CENTURY INS CO	1.4%	1.2%	3,885	3,763	1,331	1,296	34.4%
19.	14184	ACUITY, A MUTUAL INS CO	1.4%	1.5%	3,859	4,099	2,356	3,560	86.9%
20.	21709	TRUCK INS EXCHANGE	1.3%	1.6%	3,787	4,300	2,437	2,651	61.6%
21.	19275	AMERICAN FAMILY MUTUAL INS CO	1.3%	1.5%	3,639	3,985	2,042	988	24.8%
22.	18988	AUTO-OWNERS INS CO	1.2%	1.7%	3,479	4,150	3,617	3,121	75.2%
23.	13773	FARM BUREAU PROPERTY & CASUALTY INS CO	1.2%	1.3%	3,448	3,687	906	1,984	53.8%
24.	22543	SECURA INS, A MUTUAL CO	1.1%	0.8%	3,189	2,878	484	845	29.4%
25.	41181	UNIVERSAL UNDERWRITERS INS CO	1.1%	1.0%	3,106	2,776	948	1,776	64.0%
		Current Year Top 25:	56.0%		159,512	165,084	73,359	71,281	43.2%
Total for Current Year: 347 Insurers				284,681	295,571	143,975	128,802	43.6%	
		Prior Year: 345 Insurers			291,042	308,852	194,525	136,496	44.2%

Company Names: CO = COMPANY CORP = CORPORATION INS = INSURANCE RRG = RISK RETENTION GROUP

Note: Due to rounding, numbers may not produce the totals presented.

Insurers Reporting may include insurers that did not have any written premiums but may have reported other activity such as Direct Premiums Earned, Dividends Paid, Losses Paid and Losses Incurred.



PRIVATE PASSENGER AUTOMOBILE PHYSICAL DAMAGE

2010 Ranking of Top Twenty-Five Insurers by Premiums Written

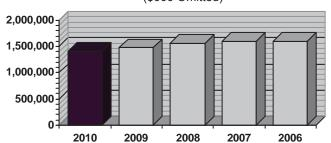
(\$000 Omitted)

		()	\$000 Omit	ted)		DDELWUNG	100050	100050	1.000
	NAIC#	INSURER NAME	Market	Share	WRITTEN	PREMIUMS EARNED	LOSSES PAID	LOSSES INCURRED	LOSS RATIO
	10.00#		'10	'09	(1)	(2)	(3)	(4)	(4)/(2)
1.	25178	STATE FARM MUTUAL AUTOMOBILE INS CO	15.7%	14.8%	220,334	219,574	194,530	195,996	89.3%
2.	21598	FARMERS INS CO OF ARIZONA	8.6%	8.4%	121,084	119,871	71,933	72,991	60.9%
3.	19275	AMERICAN FAMILY MUTUAL INS CO	6.2%	7.0%	86,434	91,505	69,845	73,415	80.2%
4.	29688	ALLSTATE FIRE AND CASUALTY INS CO	5.1%	5.1% 4.8%		71,947	46,228	47,495	66.0%
5.	35882	GEICO GENERAL INS CO	4.9%	4.9% 4.4%		68,587	46,913	49,173	71.7%
6.	11851	PROGRESSIVE ADVANCED INS CO	4.6%	4.5%	65,163	65,719	53,435	55,365	84.2%
7.	37834	PROGRESSIVE PREFERRED INS CO	3.2%	2.9%	44,822	43,932	35,897	37,509	85.4%
8.	25941	UNITED SERVICES AUTOMOBILE ASSOCIATION	3.2%	3.0%	44,388	45,108	32,543	33,687	74.7%
9.	25968	USAA CASUALTY INS CO	2.7%	2.4%	37,557	37,551	29,758	30,592	81.5%
10.	23035	LIBERTY MUTUAL FIRE INS CO	2.4%	2.3%	33,304	34,257	21,010	22,272	65.0%
11.	19232	ALLSTATE INS CO	2.2%	2.6%	31,294	32,884	12,246	12,604	38.3%
12.	22055	GEICO INDEMNITY CO	2.2%	2.2%	30,303	30,524	14,893	15,369	50.4%
13.	37770	AAA MEMBERS INS CO	2.0%	1.8%	27,503	27,287	19,531	20,479	75.1%
14.	25143	STATE FARM FIRE AND CASUALTY CO	2.0%	2.0%	27,464	27,932	25,982	25,898	92.7%
15.	22063	GOVERNMENT EMPLOYEES INS CO	1.9%	1.7%	26,806	26,666	17,533	18,325	68.7%
16.	17230	ALLSTATE PROPERTY AND CASUALTY INS CO	1.9%	2.3%	26,406	27,959	14,465	14,831	53.0%
17.	25089	COAST NATIONAL INS CO	1.4%	1.1%	19,830	19,339	12,022	12,322	63.7%
18.	27120	TRUMBULL INS CO	1.2%	1.3%	17,231	18,130	14,516	15,081	83.2%
19.	40169	METROPOLITAN CASUALTY INS CO	1.1%	1.1%	15,571	15,794	11,052	11,555	73.2%
20.	24740	SAFECO INS CO OF AMERICA	1.0%	0.8%	13,666	11,667	7,813	7,808	66.9%
21.	24260	PROGRESSIVE CASUALTY INS CO	0.8%	0.8%	11,213	11,472	7,224	7,319	63.8%
22.	25453	NATIONWIDE INS CO OF AMERICA	0.8%	0.9%	11,193	11,543	8,426	8,407	72.8%
23.	37478	HARTFORD INS CO OF THE MIDWEST	0.8%	0.9%	10,674	11,860	4,670	4,846	40.9%
24.	21008	COUNTRY PREFERRED INS CO	0.8%	0.8%	10,562	10,756	7,784	7,986	74.2%
25.	13773	FARM BUREAU PROPERTY & CASUALTY INS CO	0.7%	0.7%	10,251	10,350	6,583	7,143	69.0%
		Current Year Top 25:	77.4%		1,084,420	1,092,213	786,833	808,467	74.0%
		Total for Current Year: 286 Insurer	'S		1,401,574	1,423,786	1,005,065	1,031,250	72.4%
		Prior Year: 293 Insure	'S		1,476,245	1,497,748	766,029	747,318	49.9%

Company Names: CO = COMPANY CORP = CORPORATION INS = INSURANCE RRG = RISK RETENTION GROUP

Note: Due to rounding, numbers may not produce the totals presented.

Insurers Reporting may include insurers that did not have any written premiums but may have reported other activity such as Direct Premiums Earned, Dividends Paid, Losses Paid and Losses Incurred.



COMMERCIAL AUTOMOBILE PHYSICAL DAMAGE

2010 Ranking of Top Twenty-Five Insurers by Premiums Written

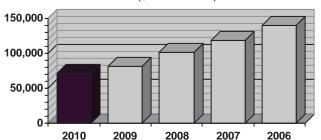
(\$000 Omitted)

		(\$00	,		DDELWING	100050	100050	1.000	
	NAIC#	INSURER NAME	Market		PREMIUMS	PREMIUMS EARNED	LOSSES PAID	LOSSES INCURRED	LOSS RATIO
	147410#		'10	'09	(1)	(2)	(3)	(4)	(4)/(2)
1.	11770	UNITED FINANCIAL CASUALTY CO	4.9%	5.3%	3,515	3,810	2,561	2,617	68.7%
2.	26344	GREAT AMERICAN ASSURANCE CO	4.3%	4.4%	3,045	3,226	1,221	1,371	42.5%
3.	32700	OWNERS INS CO	4.2%	4.3%	3,028	3,256	3,718	3,515	108.0%
4.	21415	EMPLOYERS MUTUAL CASUALTY CO	3.1%	3.3%	2,241	2,460	1,387	1,300	52.9%
5.	18333	PEERLESS INDEMNITY INS CO	2.7%	1.9%	1,954	1,777	1,669	1,644	92.6%
6.	10677	CINCINNATI INS CO, THE	2.6%	2.5%	1,839	1,918	1,128	1,596	83.2%
7.	25674	TRAVELERS PROPERTY CASUALTY CO OF AMERICA	2.3%	2.3%	1,670	1,819	1,345	1,362	74.9%
8.	41181	UNIVERSAL UNDERWRITERS INS CO	2.3%	1.8%	1,665	1,305	1,874	1,823	139.7%
9.	11371	GREAT WEST CASUALTY CO	2.3%	2.3%	1,634	1,787	1,593	1,513	84.6%
10.	18058	PHILADELPHIA INDEMNITY INS CO	2.2%	1.7%	1,556	1,451	1,440	1,510	104.1%
11.	23787	NATIONWIDE MUTUAL INS CO	2.1%	3.7%	1,523	2,176	1,438	1,419	65.2%
12.	18988	AUTO-OWNERS INS CO	2.1%	2.5%	1,515	1,758	826	820	46.6%
13.	25615	CHARTER OAK FIRE INS CO	2.1%	1.4%	1,479	1,367	752	811	59.3%
14.	24112	WESTFIELD INS CO	2.0%	1.9%	1,448	1,522	1,421	1,415	93.0%
15.	19275	AMERICAN FAMILY MUTUAL INS CO	2.0%	2.1%	1,398	1,560	896	899	57.7%
16.	21687	MID-CENTURY INS CO	1.9%	1.3%	1,354	1,258	904	900	71.6%
17.	21709	TRUCK INS EXCHANGE	1.9%	1.9%	1,336	1,438	779	597	41.5%
18.	16535	ZURICH AMERICAN INS CO	1.7%	1.0%	1,209	969	724	742	76.6%
19.	14184	ACUITY, A MUTUAL INS CO	1.5%	1.5%	1,100	1,127	439	482	42.8%
20.	25178	STATE FARM MUTUAL AUTOMOBILE INS CO	1.5%	1.6%	1,085	1,191	617	603	50.6%
21.	19100	AMCO INS CO	1.5%	0.6%	1,055	755	1,441	1,560	206.7%
22.	13773	FARM BUREAU PROPERTY & CASUALTY INS CO	1.4%	1.3%	1,016	1,078	1,005	989	91.8%
23.	25658	TRAVELERS INDEMNITY CO, THE	1.3%	0.8%	958	789	1,477	1,451	183.9%
24.	24015	NORTHLAND INS CO	1.3%	1.2%	945	963	737	789	81.9%
25.	37257	PRAETORIAN INS CO	1.2%	0.1%	885	915	232	135	14.8%
	Current Year Top 25: 56.8%				40,451	41,675	31,624	31,864	76.5%
		Total for Current Year: 309 Insurers			71,259	75,066	59,985	61,870	82.4%
Prior Year: 299 Insurers					81,552	90,079	44,856	42,901	47.6%

Company Names: CO = COMPANY CORP = CORPORATION INS = INSURANCE RRG = RISK RETENTION GROUP

Note: Due to rounding, numbers may not produce the totals presented.

Insurers Reporting may include insurers that did not have any written premiums but may have reported other activity such as Direct Premiums Earned, Dividends Paid, Losses Paid and Losses Incurred.



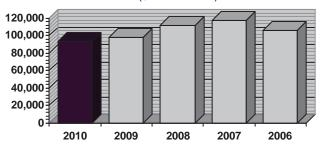
SURETY

2010 Ranking of Top Twenty-Five Insurers by Premiums Written

	(\$000 Omitted)												
						PREMIUMS	LOSSES	LOSSES	LOSS				
	NAIC#	INSURER NAME	'10	Share '09	WRITTEN (1)	EARNED (2)	PAID (3)	INCURRED (4)	RATIO (4)/(2)				
1	31194	TRAVELERS CASUALTY AND SURETY CO OF AMERICA	16.7%	20.3%	15.704	17,645	(1,931)	(1,285)	(7.3%)				
		FIDELITY AND DEPOSIT CO OF MARYLAND	11.3%	7.9%	10,605	8,813	143	(394)	(4.5%)				
		SAFECO INS CO OF AMERICA	6.6%	7.4%	6,222	6,267	(2,510)	(2,029)	(32.4%)				
4.	23043	LIBERTY MUTUAL INS CO	6.1% 4.2%		5,765	3,969	0	54	1.4%				
5.	13188	WESTERN SURETY CO	6.0% 6.0%		5,630	5,616	893	475	8.5%				
6.	14494	MERCHANTS BONDING CO (MUTUAL)	5.3%	4.8%	4,924	4,713	(283)	(327)	(6.9%)				
7.	20281	FEDERAL INS CO	4.9%	5.1%	4,637	4,868	(3)	(168)	(3.5%)				
8.	13056	RLI INS CO	3.6%	3.7%	3,391	3,661	233	(143)	(3.9%)				
9.	19038	TRAVELERS CASUALTY AND SURETY CO	2.5%	1.8%	2,311	1,316	0	102	7.8%				
10.	16691	GREAT AMERICAN INS CO	2.4%	2.3%	2,295	2,375	707	623	26.2%				
11.	29424	HARTFORD CASUALTY INS CO	2.3%	1.2%	2,140	1,655	0	(243)	(14.7%)				
12.	33162	BANKERS INS CO	2.2%	1.9%	2,025	2,030	1,121	1,137	56.0%				
13.	37206	CONTRACTORS BONDING AND INS CO	2.0%	2.1%	1,829	2,056	140	110	5.4%				
14.	19682	HARTFORD FIRE INS CO	1.9%	2.1%	1,760	1,759	415	232	13.2%				
15.	18619	PLATTE RIVER INS CO	1.7%	1.5%	1,600	1,566	188	140	8.9%				
16.	24074	OHIO CASUALTY INS CO, THE	1.7%	1.3%	1,560	1,322	0	(61)	(4.6%)				
17.	10216	AMERICAN CONTRACTORS INDEMNITY CO	1.7%	1.8%	1,558	1,577	0	423	26.8%				
18.	32778	WASHINGTON INTERNATIONAL INS CO	1.2%	1.2%	1,108	1,109	164	36	3.2%				
19.	21415	EMPLOYERS MUTUAL CASUALTY CO	1.1%	0.8%	1,029	767	105	137	17.8%				
20.	40444	OLD REPUBLIC SURETY CO	1.0%	0.7%	932	734	82	212	28.8%				
21.	21121	WESTCHESTER FIRE INS CO	1.0%	2.0%	924	1,074	0	167	15.5%				
22.	27081	BOND SAFEGUARD INS CO	1.0%	1.4%	910	1,147	865	465	40.5%				
23.	11592	INTERNATIONAL FIDELITY INS CO	0.9%	0.9%	883	840	99	81	9.7%				
24.	12718	DEVELOPERS SURETY AND INDEMNITY CO	0.9%	0.9%	842	792	167	162	20.5%				
25.	24112	WESTFIELD INS CO	0.9%	1.0%	799	993	0	(448)	(45.1%)				
		Current Year Top 25:	86.8%		81,384	78,664	594	(543)	(0.7%)				
		Total for Current Year: 184 Insurers		93,759	92,594	3,353	761	0.8%					
		Prior Year: 186 Insurers	98,299	104,397	13,573	15,481	14.8%						

CO = COMPANY CORP = CORPORATION INS = INSURANCE RRG = RISK RETENTION GROUP Company Names:

Note: Due to rounding, numbers may not produce the totals presented. Insurers Reporting may include insurers that did not have any written premiums but may have reported other activity such as Direct Premiums Earned, Dividends Paid, Losses Paid and Losses Incurred.



TOTAL PROPERTY AND CASUALTY

Excludes Accident and Health Insurance business and includes Finance and Service Charges

2010 Ranking of Top Twenty-Five Insurers by Premiums Written

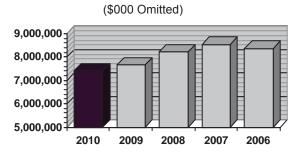
(\$000 Omitted)

		(Φί		(eu)					
	NAIC#	INSURER NAME	Market	Share	PREMIUMS WRITTEN	PREMIUMS EARNED	LOSSES PAID	LOSSES INCURRED	loss Ratio
			'10	'09	(1)	(2)	(3)	(4)	(4)/(2)
1.	25178	STATE FARM MUTUAL AUTOMOBILE INS CO	6.9%	6.6%	510,611	505,888	367,071	376,477	74.4%
2.	21598	FARMERS INS CO OF ARIZONA	5.5%	5.6%	407,917	413,548	242,878	251,106	60.7%
3.	25143	STATE FARM FIRE AND CASUALTY CO	5.1%	4.8%	377,249	372,427	323,942	350,624	94.1%
4.	19275	AMERICAN FAMILY MUTUAL INS CO	4.4%	4.4% 4.6%		331,097	247,943	275,855	83.3%
5.	11851	PROGRESSIVE ADVANCED INS CO	2.4%	2.2%	178,596	174,575	107,157	114,976	65.9%
6.	35882	GEICO GENERAL INS CO	2.1%	1.9%	154,404	150,416	98,008	108,619	72.2%
7.	29688	ALLSTATE FIRE AND CASUALTY INS CO	2.0%	2.0%	151,917	150,395	91,620	98,876	65.7%
8.	25941	UNITED SERVICES AUTOMOBILE ASSOCIATION	2.0%	1.9%	151,693	150,135	111,300	124,936	83.2%
9.	32832	MUTUAL INS CO OF ARIZONA	1.9%	1.9%	138,262	143,221	44,159	29,356	20.5%
10.	25968	USAA CASUALTY INS CO	1.7%	1.5%	122,786	120,504	98,290	114,065	94.7%
11.	37834	PROGRESSIVE PREFERRED INS CO	1.6%	1.4%	122,374	116,366	72,732	78,566	67.5%
12.	17230	ALLSTATE PROPERTY AND CASUALTY INS CO	1.6%	1.7%	120,599	122,673	105,609	203,610	166.0%
13.	23035	LIBERTY MUTUAL FIRE INS CO	1.4%	1.4%	106,115	106,207	66,534	74,216	69.9%
14.	19232	ALLSTATE INS CO	1.4%	1.6%	100,272	105,119	69,509	100,381	95.5%
15.	36714	SCF ARIZONA	1.2%	2.5%	90,134	122,237	219,556	136,288	111.5%
16.	19445	NATIONAL UNION FIRE INS CO OF PITTSBURGH, PA	1.2%	0.9%	88,458	89,063	82,622	154,284	173.2%
17.	19240	ALLSTATE INDEMNITY CO	1.2%	1.2%	87,287	89,157	63,738	119,141	133.6%
18.	22055	GEICO INDEMNITY CO	1.1%	1.1%	82,241	79,799	42,057	45,821	57.4%
19.	37770	AAA MEMBERS INS CO	1.0%	0.9%	71,327	67,571	48,039	49,067	72.6%
20.	21652	FARMERS INS EXCHANGE	1.0%	0.8%	70,656	67,081	47,687	54,230	80.8%
21.	25674	TRAVELERS PROPERTY CASUALTY CO OF AMERICA	0.9%	0.9%	66,292	69,102	38,214	48,186	69.7%
22.	23043	LIBERTY MUTUAL INS CO	0.8%	0.7%	62,252	60,157	36,256	32,530	54.1%
23.	24740	SAFECO INS CO OF AMERICA	0.8%	0.7%	60,802	54,435	28,107	33,268	61.1%
24.	16535	ZURICH AMERICAN INS CO	0.8%	0.8%	59,841	49,479	28,233	7,986	16.1%
25.	20281	FEDERAL INS CO	0.8%	0.8%	59,034	60,529	22,867	30,661	50.7%
		Current Year Top 25:	50.7%		3,765,754	3,771,180	2,704,130	3,013,126	79.9%
	Total for Current Year: 854 Insure				7,425,986	7,450,176	5,706,826	6,387,093	85.7%
		Prior Year: 852 Insurers			7,682,688	7,780,537	4,434,859	4,601,527	59.1%

CO = COMPANY CORP = CORPORATION INS = INSURANCE RRG = RISK RETENTION GROUP Company Names:

Note: Due to rounding, numbers may not produce the totals presented. Insurers Reporting may include insurers that did not have any written premiums but may have reported other activity such as Direct Premiums Earned, Dividends Paid, Losses Paid and Losses Incurred.





TITLE

2010 Ranking of Top Twenty-Five† Insurers by Premiums Written

(\$000 Omitted)

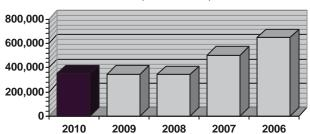
	(**************************************				
NAIC#	INSURER NAME	Market '10	Share <i>'09</i>	PREMIUMS WRITTEN*	
1. 50814	FIRST AMERICAN TITLE INS CO	39.4%	34.5%	137,699	
2. 51586	FIDELITY NATIONAL TITLE INS CO	18.1%	19.9%	63,185	
3. 50520	OLD REPUBLIC NATIONAL TITLE INS CO	11.6%	7.5%	40,528	
4. 50229	CHICAGO TITLE INS CO	10.6%	7.1%	37,080	
5. 50121	STEWART TITLE GUARANTY CO	8.0%	8.2%	28,039	
6. 51020	NATIONAL TITLE INS OF NEW YORK INC.	5.4%	0.6%	18,930	
7. 50083	COMMONWEALTH LAND TITLE INS CO	3.3%	1.6%	11,359	
8. 50016	TITLE RESOURCES GUARANTY CO	1.8%	1.4%	6,158	
9. 50050	WESTCOR LAND TITLE INS CO	0.7%	0.7%	2,526	
10. 12309	ALLIANT NATIONAL TITLE INS CO, INC.	0.6%	0.6%	1,983	
11. 50130	NORTH AMERICAN TITLE INS CO	0.5%	0.6%	1,876	
12. 51152	WFG NATIONAL TITLE INS CO	0.0%	0.0%	98	
13. 51632	ENTITLE INS CO	0.0%	0.0%	21	
	Current Year Top 25: (Only 13 Reported Premium)	100.0%		349,483	
	Total for Current Year: 18 Insurers			349,483	
	Prior Year: 23 Insurers			344,156	

Company Names: CO = COMPANY CORP = CORPORATION INS = INSURANCE

Note: Due to rounding, numbers may not produce the totals presented.

Insurers Reporting may include insurers that did not have any written premiums but may have reported other activity such as Direct Premiums Earned, Dividends Paid, Losses Paid and Losses Incurred.
 * Premiums Written is the sum of Direct Premiums Written through Direct, Non-Affiliated Agency, and Affiliated Agency operations.

† There were only 13 of these Insurers reporting business in Arizona during Calendar Year 2010.



ACCIDENT AND HEALTH *

* Accident and Health Insurance includes, but is not limited to, Health, Limited Benefit, Credit, Long-Term Care, and Disability Income insurance.

2010 Ranking of Top Twenty-Five Insurers by Premiums Written

(\$000 Omitted)

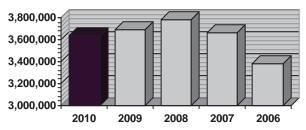
		(\$00	0 Onit	ieu)					
	NAIC#	INSURER NAME	Market	t Share	PREMIUMS WRITTEN	PREMIUMS EARNED	LOSSES PAID	LOSSES INCURRED	loss Ratio
			'10	'09	(1)	(2)	(3)	(4)	(4)/(2)
1.	79413	UNITEDHEALTHCARE INS CO	27.9%	26.5%	1,016,125	1,014,635	846,484	856,286	84.4%
2.	60054	AETNA LIFE INS CO	10.5%	10.0%	383,396	383,627	290,512	286,389	74.7%
3.	73288	HUMANA INS CO	9.7%	9.2%	353,874	351,980	275,175	277,504	78.8%
4.	66141	HEALTH NET LIFE INS CO	5.7%	6.3%	206,761	206,514	161,521	162,936	78.9%
5.	62308	CONNECTICUT GENERAL LIFE INS CO	5.0%	4.6%	182,915	183,305	136,915	142,210	77.6%
6.	65978	METROPOLITAN LIFE INS CO	3.9%	3.5%	142,964	142,796	123,506	135,981	95.2%
7.	62286	GOLDEN RULE INS CO	2.4%	1.7%	88,935	87,804	50,913	50,880	57.9%
8.	70815	HARTFORD LIFE AND ACCIDENT INS CO	1.7%	1.3%	60,458	60,146	43,865	54,581	90.7%
9.	60380	AMERICAN FAMILY LIFE ASSURANCE CO OF COLUMBUS	1.6%	1.6%	57,059	57,381	22,899	23,303	40.6%
10.	61271	PRINCIPAL LIFE INS CO	1.3%	1.3%	47,964	46,806	35,570	33,544	71.7%
11.	69477	TIME INS CO	1.0%	1.0%	37,457	38,036	34,248	36,443	95.8%
12.	70025	GENWORTH LIFE INS CO	1.0%	0.9%	34,971	34,920	17,659	22,757	65.2%
13.	62235	UNUM LIFE INS CO OF AMERICA	0.9%	0.9%	34,006	34,659	31,489	32,088	92.6%
14.	69868	UNITED OF OMAHA LIFE INS CO	0.8%	0.3%	28,371	26,807	20,688	25,813	96.3%
15.	70408	UNION SECURITY INS CO	0.8%	0.7%	27,336	27,186	19,758	20,566	75.7%
16.	68608	SYMETRA LIFE INS CO	0.7%	0.7%	26,998	26,659	20,389	20,350	76.3%
17.	65080	JOHN ALDEN LIFE INS CO	0.7%	0.6%	26,758	27,149	17,768	19,057	70.2%
18.	65838	JOHN HANCOCK LIFE INS CO (U.S.A.)	0.7%	0.7%	26,262	26,293	9,360	16,109	61.3%
19.	71412	MUTUAL OF OMAHA INS CO	0.6%	0.6%	23,025	23,059	16,047	17,634	76.5%
20.	12577	UNIVERSAL HEALTH CARE INS CO, INC.	0.6%	0.5%	22,663	22,619	19,927	18,376	81.2%
21.	68241	PRUDENTIAL INS CO OF AMERICA, THE	0.6%	0.6%	22,309	22,714	18,574	22,527	99.2%
22.	39616	VISION SERVICE PLAN INS CO	0.6%	0.5%	21,215	21,215	17,076	17,128	80.7%
23.	64246	GUARDIAN LIFE INS CO OF AMERICA, THE	0.6%	0.6%	21,203	21,180	18,392	19,818	93.6%
24.	68284	PYRAMID LIFE INS CO, THE	0.6%	0.6%	20,829	20,989	17,509	17,693	84.3%
25.	65676	LINCOLN NATIONAL LIFE INS CO, THE	0.6%	0.5%	20,051	20,115	17,661	19,362	96.3%
		Current Year Top 25:	80.7%		2,933,905	2,928,594	2,283,905	2,349,336	80.2%
Total for Current Year: 420 Insurers					3,635,776	3,631,855	2,839,013	2,891,073	79.6%
		Prior Year: 424 Insurers			3,695,790	3,669,495	2,844,849	2,890,033	78.8%

Company Names: CO = COMPANY CORP = CORPORATION INS = INSURANCE

Note: Due to rounding, numbers may not produce the totals presented. Insurers Reporting may include insurers that did not have any written premiums but may have reported other activity such as Direct Premiums Earned, Dividends Paid, Losses Paid and Losses Incurred.

Total Arizona Premiums for This Line for All Insurers Reporting

(\$000 Omitted)



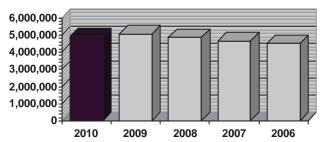
ALL OTHER HEALTH CARE

2010 Ranking of Top Twenty-Five† Insurers by Premiums Written

NAIC#	INSURER NAME	Market		PREMIUMS WRITTEN	ARIZONA MEMBERS	INSURER TYPE
1. 53589	BLUE CROSS AND BLUE SHIELD OF ARIZONA, INC.	'10 30.8%	<i>'09</i> 29.0%	(\$000's Omitted)	Units 1,239,507	SERVICE CORP
2. 95617	PACIFICARE OF ARIZONA, INC.	21.2%	23.0%	1,043,236	106,440	HCSO
3. 95206	B HEALTH NET OF ARIZONA, INC.	14.0%	15.9%	686,299	83,858	HCSO
4. 95125	5 CIGNA HEALTHCARE OF ARIZONA, INC.	11.0%	10.8%	539,089	64,413	HCSO
5. 9510 9	AETNA HEALTH INC.	5.4%	6.5%	264,133	105,663	HCSO
6. 95982	2 BANNER MEDISUN, INC.	4.2%	4.0%	204,966	19,454	HCSO
7. 95885	5 HUMANA HEALTH PLAN, INC.	4.0%	3.7%	194,255	34,436	HCSO
8. 96016	UNITEDHEALTHCARE OF ARIZONA, INC.	2.9%	2.5%	142,721	19,883	HCSO
9. 12279	SCAN HEALTH PLAN ARIZONA	1.8%	0.6%	88,599	8,461	HCSO
10. 53597	DELTA DENTAL OF ARIZONA *	1.7%	1.8%	81,871	190,430	SERVICE CORP
11. 1215	ARCADIAN HEALTH PLAN, INC.	1.0%	0.6%	48,090	5,325	HCSO
12. 10160	ABRAZO ADVANTAGE HEALTH PLAN, INC.	0.7%	0.7%	33,714	2,675	HCSO
13. 1356 2	2 CAREMORE HEALTH PLAN OF ARIZONA, INC.	0.6%	0.0%	30,379	4,146	HCSO
14. 47013	3 CIGNA DENTAL HEALTH PLAN OF ARIZONA, INC.	0.3%	0.3%	13,792	65,726	PREPAID DENTAL
15. 5309 0) EMPLOYERS DENTAL SERVICES, INC.	0.3%	0.3%	12,373	106,065	PREPAID DENTAL
16. 52120	TOTAL DENTAL ADMINISTRATORS HEALTH PLAN, INC.	0.2%	0.1%	7,585	69,235	PREPAID DENTAL
17. 47708	3 UNITED DENTAL CARE OF ARIZONA, INC.	0.1%	0.1%	4,886	43,758	PREPAID DENTAL
18. 47012	2 SIGHTCARE, INC.	0.1%	0.1%	4,803	229,433	SERVICE CORP
19. 95224	PREMIER CHOICE DENTAL, INC.	0.0%	0.0%	936	18,893	PREPAID DENTAL
20. 95366	ALPHA DENTAL OF ARIZONA, INC.	0.0%	0.0%	691	4,640	PREPAID DENTAL
21. 1251 4	EDUCATORS HEALTH PLANS HEALTH, INC.	0.0%	0.0%	28	7	HCSO
	Current Year Top 25:	100.0%		4,916,166	2,422,448	
	Total for Current Year: 21 Insurers			4,916,166	2,422,448	
	Prior Year: 21 Insurers			5,051,162	2,517,182	

Company Names: CO = COMPANY CORP = CORPORATION INS = INSURANCE

Note: Due to rounding, numbers may not produce the totals presented. Insurers Reporting may include insurers that did not have any written premiums but may have reported other activity such as Arizona Members. † There were only 21 of these Insurers reporting business in Arizona during Calendar Year 2010. * DBA (Doing Business As)



Total Arizona Premiums for This Line for All Insurers Reporting

(\$000 Omitted)

2. 67091 NORTHWESTERN MUTUAL LIFE INS CO, THE 4.8% 4.6% 94,984 69,818 2,199 64,841 3. 65538 JOHN HANCOCK LIFE INS CO (U.S.A.) 4.5% 4.9% 88,745 9,047 482 24,674 4. 66915 NEW YORK LIFE INS CO 4.1% 4.0% 79,795 22,730 2,811 60,255 5. 68241 PRUDENTIAL INS CO OF AMERICA, THE 3.6% 3.7% 70,501 24,225 66 89,810 6. 65676 LINCOLN NATIONAL LIFE INS CO 3.1% 3.1% 61,012 10,585 11,176 116,520 8. 66168 MINNESOTA LIFE INS CO 2.5% 2.3% 49,679 1.721 10,948 18,823 9. 67466 PACIFIC LIFE INS CO 2.5% 2.1% 48,845 305 311 5,448 10. 86231 TRANSAMERICA LIFE INS CO 2.3% 24,423 553 1,327 38,166 13. 65935 MASACHUSETTS MUTUAL LIFE INS CO <t< th=""><th></th><th></th><th>2010 Ranking of Top Twenty-Fiv</th><th>e Insure</th><th>rs by</th><th>Premiun</th><th>ns Written</th><th>1</th><th></th></t<>			2010 Ranking of Top Twenty-Fiv	e Insure	rs by	Premiun	ns Written	1	
2 67091 NORTHWESTERN MUTUAL LIFE INS CO, THE 4.8% 4.6% 94,984 69,818 2,199 64,841 3 65838 JOHN HANCOCK LIFE INS CO 4.5% 4.9% 88,745 9,047 482 24,674 4 66915 NEW YORK LIFE INS CO 4.1% 4.0% 79,795 22,730 2,811 60,255 5 68241 PRUDENTIAL INS CO OF AMERICA, THE 3.6% 3.7% 70,501 24,225 66 89,810 6 65676 LINCOLN NATIONAL LIFE INS CO, THE 3.3% 3.3% 64,058 502 1,005 15,636 7. 69108 STATE FARM LIFE INS CO 2.5% 2.3% 49,679 1,721 10,948 18,823 9. 67466 FACIFIC LIFE INS CO 2.5% 2.1% 48,845 305 311 5,448 10. 86231 TRANSAMERICA LIFE INS CO 2.3% 2.4% 44,432 281 4,148 28,290 11. 91596 NEW YORK LIFE INS AND ANNUITY CORP 2.2% 1.7% 43,217 0 467 8,2426 12. 60488 AMERICAN GENERAL LIFE IN		NAIC#	INSURER NAME			WRITTEN	PAID		
3. 65838 JOHN HANCOCK LIFE INS CO (U.S.A.) 4.5% 4.9% 88.745 9.047 4.82 24.674 4. 66915 NEW YORK LIFE INS CO 4.1% 4.0% 79.795 22.730 2.811 60.255 5. 68241 PRUDENTIAL INS CO OF AMERICA, THE 3.6% 3.7% 70.501 24.225 66 89.810 6. 65676 LINCOLN NATIONAL LIFE INS CO, THE 3.3% 3.3% 64.058 502 1.005 15.636 7. 69108 STATE FARM LIFE INS CO 3.1% 3.1% 61.012 10.585 11.176 116.520 8. 66168 MINNESOTA LIFE INS CO 2.5% 2.3% 49,679 1.721 10.948 18.823 9. 67466 PACIFIC LIFE INS CO 2.5% 2.1% 48.845 305 311 5.448 10. 86231 TRANSAMERICA LIFE INS CO 2.3% 2.4% 4.4432 2.81 4.148 28.2900 11. 91596 NEW YORK LIFE INS AND ANNUITY CORP 2.2% 1.7% 43.217 0 467 8.324 12. 60488 AMERICAN GENERAL LIFE INS CO 1.8% 1.8% 34.423 553 1.327 38.166 13. 65935 MASSACHUSETTS MUTUAL LIFE INS CO 1	1.	65978	METROPOLITAN LIFE INS CO	5.3%	5.7%	103,380	14,297	555	70,158
4 66915 NEW YORK LIFE INS CO 4.1% 4.0% 79,795 22,730 2.811 60.255 5 68241 PRUDENTIAL INS CO OF AMERICA, THE 3.6% 3.7% 70,501 24,225 66 89,810 6 65676 LINCOLN NATIONAL LIFE INS CO, THE 3.3% 64,058 502 1,005 15,636 7 69108 STATE FARM LIFE INS CO 3.1% 3.1% 61,012 10,585 11,176 116,520 8 66168 MINNESOTA LIFE INS CO 2.5% 2.3% 49,679 1,721 10,948 18,823 9 67466 PACIFIC LIFE INS CO 2.5% 2.1% 48,845 305 311 5,448 10 86231 TRANSAMERICA LIFE INS CO 2.3% 2.44,432 281 4,148 28,290 11. 91596 NEW YORK LIFE INS AND ANNUITY CORP 2.2% 1.7% 43,217 0 467 8,324 12 60488 AMERICAN GENERAL LIFE INS CO 1.8% 1.8% 34,423 553 1,327 38,166 13 65935	2.	67091	NORTHWESTERN MUTUAL LIFE INS CO, THE	4.8%	4.6%	94,984	69,818	2,199	64,841
5. 68241 PRUDENTIAL INS CO OF AMERICA, THE 3.6% 3.7% 70,501 24,225 6.6 89,810 6. 65676 LINCOLN NATIONAL LIFE INS CO, THE 3.3% 3.3% 64,058 502 1,005 15,636 7. 69108 STATE FARM LIFE INS CO 3.1% 3.1% 61,012 10,585 111,176 116,520 8. 66168 MINNESOTA LIFE INS CO 2.5% 2.3% 49,679 1,721 10,948 18,823 9. 67466 PACIFIC LIFE INS CO 2.5% 2.1% 48,845 305 311 5,448 10. 86231 TRANSAMERICA LIFE INS CO 2.3% 2.3% 44,432 281 4,148 28,290 11. 91596 NEW YORK LIFE INS ADD ANNUITY CORP 2.2% 1.7% 43,217 0 467 8,324 12. 60488 AMERICAN GENERAL LIFE INS CO 1.8% 1.8% 34,336 16,474 596 22,298 14. 63177 FAMERS NEW WORLD LIFE INS CO 1.7% 1.9% 34,297 0 6,360 71,880 <	3.	65838	JOHN HANCOCK LIFE INS CO (U.S.A.)	4.5%	4.9%	88,745	9,047	482	24,674
6. 65676 LINCOLN NATIONAL LIFE INS CO, THE 3.3% 3.3% 64,058 502 1,005 15,636 7. 69108 STATE FARM LIFE INS CO 3.1% 3.1% 61,012 10,585 11,176 116,520 8. 66168 MINNESOTA LIFE INS CO 2.5% 2.3% 49,679 1,721 10,948 18,823 9. 67466 PACIFIC LIFE INS CO 2.5% 2.1% 48,845 305 311 5,448 10. 86231 TRANSAMERICA LIFE INS CO 2.3% 2.3% 44,432 281 4,148 28,290 11. 91596 NEW YORK LIFE INS AND ANNUITY CORP 2.2% 1.7% 43,217 0 467 8,324 12. 60488 AMERICAN GENERAL LIFE INS CO 1.8% 1.8% 34,433 16,474 596 22,298 14. 63177 FARMERS NEW WORLD LIFE INS CO 1.7% 1.9% 34,297 0 6,360 71,880 15. 70815 HARTFORD LIFE AND ACIDENT INS CO 1.6% 1.7% 32,160 0 52 531 17. 71153 HARTFORD LIFE AND ANNUITY INS CO 1.6% 1.7% 30,057	4.	66915	NEW YORK LIFE INS CO	4.1%	4.0%	79,795	22,730	2,811	60,255
7. 69108 STATE FARM LIFE INS CO 3.1% 3.1% 61,012 10,585 11,176 116,520 8. 66168 MINNESOTA LIFE INS CO 2.5% 2.3% 49,679 1,721 10,948 18,823 9. 67466 PACIFIC LIFE INS CO 2.5% 2.1% 48,845 305 311 5,448 10. 86231 TRANSAMERICA LIFE INS CO 2.3% 2.3% 44,432 281 4,148 28,290 11. 91596 NEW YORK LIFE INS CO 2.3% 2.3% 44,432 281 4,148 28,290 12. 60488 AMERICAN GENERAL LIFE INS CO 1.8% 1.8% 34,423 553 1,327 38,166 13. 65935 MASSACHUSETTS MUTUAL LIFE INS CO 1.8% 1.8% 34,336 16,474 596 22,298 14. 63177 FARMERS NEW WORLD LIFE INS CO 1.8% 1.8% 34,297 0 6,360 71,880 15. 70815 HARTFORD LIFE AND ACCIDENT INS CO 1.6% 1.7% 32,075 0 3,951 33,156 17. 71153 HARTFORD LIFE AND ANNUITY INS CO 1.6% 1.5% 30,573 <	5.	68241	PRUDENTIAL INS CO OF AMERICA, THE	3.6%	3.7%	70,501	24,225	66	89,810
8. 66168 MINNESOTA LIFE INS CO 2.5% 2.3% 49,679 1,721 10,948 18,823 9. 67466 PACIFIC LIFE INS CO 2.5% 2.1% 48,845 305 311 5,448 10. 86231 TRANSAMERICA LIFE INS CO 2.3% 2.3% 44,432 281 4,148 28,290 11. 91596 NEW YORK LIFE INS AND ANNUITY CORP 2.2% 1.7% 43,217 0 467 8,324 12. 60488 AMERICAN GENERAL LIFE INS CO 1.8% 1.8% 34,423 553 1,327 38,166 13. 65935 MASSACHUSETTS MUTUAL LIFE INS CO 1.8% 1.8% 34,297 0 6,360 71,880 14. 63177 FARMERS NEW WORLD LIFE INS CO 1.6% 1.7% 32,075 0 3,951 33,156 15. 70815 HARTFORD LIFE AND ANNUITY INS CO 1.6% 1.5% 30,573 0 1,236 10,070 18. 64246 GUARDIAN LIFE INS CO 1.6% 1.5% 30,305 7,760 533 7,933 19. 65595 LINCOLN BENEFIT LIFE CO 1.5% 1.4% 28,968 1	6.	65676	LINCOLN NATIONAL LIFE INS CO, THE	3.3%	3.3%	64,058	502	1,005	15,636
9. 67466 PACIFIC LIFE INS CO 2.5% 2.1% 48,845 305 311 5,448 10. 86231 TRANSAMERICA LIFE INS CO 2.3% 2.3% 44,432 281 4,148 28,290 11. 91596 NEW YORK LIFE INS AND ANNUITY CORP 2.2% 1.7% 43,217 0 467 8,324 12. 60488 AMERICAN GENERAL LIFE INS CO 1.8% 1.8% 34,423 553 1,327 38,166 13. 65935 MASSACHUSETTS MUTUAL LIFE INS CO 1.8% 1.8% 34,336 16,474 596 22,298 14. 63177 FARMERS NEW WORLD LIFE INS CO 1.7% 1.9% 34,297 0 6,360 71,880 15. 70815 HARTFORD LIFE AND ACIDENT INS CO 1.6% 1.2% 32,160 0 52 531 16. 65919 PRIMERICA LIFE INS CO 1.6% 1.7% 30,0573 0 1,236 10,070 18. 64246 GUARDIAN LIFE INS CO 1.6% 1.5% 30,573 0 1,236 10,070 18. 64246 GUARDIAN LIFE INS CO 1.6% 1.5% 1.7% 30,305 <t< td=""><td>7.</td><td>69108</td><td>STATE FARM LIFE INS CO</td><td>3.1%</td><td>3.1%</td><td>61,012</td><td>10,585</td><td>11,176</td><td>116,520</td></t<>	7.	69108	STATE FARM LIFE INS CO	3.1%	3.1%	61,012	10,585	11,176	116,520
10. 86231 TRANSAMERICA LIFE INS CO 2.3% 2.3% 44,432 281 4,148 28,290 11. 91596 NEW YORK LIFE INS AND ANNUITY CORP 2.2% 1.7% 43,217 0 467 8,324 12. 60488 AMERICAN GENERAL LIFE INS CO 1.8% 1.8% 34,423 553 1,327 38,166 13. 65935 MASSACHUSETTS MUTUAL LIFE INS CO 1.8% 1.8% 34,336 16,474 596 22,298 14. 63177 FARMERS NEW WORLD LIFE INS CO 1.7% 1.9% 34,297 0 6,360 71,880 15. 70815 HARTFORD LIFE AND ACCIDENT INS CO 1.6% 1.2% 32,160 0 52 531 16. 65919 PRIMERICA LIFE INS CO 1.6% 1.7% 30,305 7,760 533 7,933 17. 71153 HARTFORD LIFE AND ANNUITY INS CO 1.6% 1.5% 30,305 7,760 533 7,933 19. 65595 LINCOLN BENEFIT LIFE CO 1.5% 1.4% 28,968 1 1,896 21,066 <	8.	66168	MINNESOTA LIFE INS CO	2.5%	2.3%	49,679	1,721	10,948	18,823
11. 91596 NEW YORK LIFE INS AND ANNUITY CORP 2.2% 1.7% 43,217 0 467 8,324 12. 60488 AMERICAN GENERAL LIFE INS CO 1.8% 1.8% 34,423 553 1,327 38,166 13. 65935 MASSACHUSETTS MUTUAL LIFE INS CO 1.8% 1.8% 34,336 16,474 596 22,298 14. 63177 FARMERS NEW WORLD LIFE INS CO 1.8% 1.8% 34,336 16,474 596 22,298 14. 63177 FARMERS NEW WORLD LIFE INS CO 1.6% 1.2% 32,160 0 52 531 15. 70815 HARTFORD LIFE AND ACCIDENT INS CO 1.6% 1.7% 32,075 0 3,951 33,156 17. 71153 HARTFORD LIFE AND ANNUITY INS CO 1.6% 1.7% 30,305 7,760 533 7,933 19. 65595 LINCOLN BENEFIT LIFE CO 1.5% 1.7% 30,305 7,760 533 7,933 21. 69868 UNITED OF OMAHA LIFE INS CO 1.4% 1.5% 28,131 13 476 26,853 22. 62944 AXA EQUITABLE LIFE INS CO 1.4% 1.4% 27,7	9.	67466	PACIFIC LIFE INS CO	2.5%	2.1%	48,845	305	311	5,448
12. 60488 AMERICAN GENERAL LIFE INS CO 1.8% 1.8% 34,423 553 1,327 38,166 13. 65935 MASSACHUSETTS MUTUAL LIFE INS CO 1.8% 1.8% 34,336 16,474 596 22,298 14. 63177 FARMERS NEW WORLD LIFE INS CO 1.7% 1.9% 34,297 0 6,360 71,880 15. 70815 HARTFORD LIFE AND ACCIDENT INS CO 1.6% 1.2% 32,160 0 52 531 16. 65919 PRIMERICA LIFE INS CO 1.6% 1.7% 32,075 0 3,951 33,156 17. 71153 HARTFORD LIFE AND ANNUITY INS CO 1.6% 1.5% 30,573 0 1,236 10,070 18. 64246 GUARDIAN LIFE INS CO OF AMERICA, THE 1.5% 1.7% 30,305 7,760 533 7,933 19. 65595 LINCOLN BENEFIT LIFE CO 1.5% 1.4% 28,968 1 1,896 21,066 20. 68136 PROTECTIVE LIFE INS CO 1.4% 1.5% 28,131 13 476 26,853 21. 69868 UNITED OF OMAHA LIFE INS CO 1.4% 1.4% 27,712	10.	86231	TRANSAMERICA LIFE INS CO	2.3%	2.3%	44,432	281	4,148	28,290
13. 65935 MASSACHUSETTS MUTUAL LIFE INS CO 1.8% 1.8% 34,336 16,474 596 22,298 14. 63177 FARMERS NEW WORLD LIFE INS CO 1.7% 1.9% 34,297 0 6,360 71,880 15. 70815 HARTFORD LIFE AND ACCIDENT INS CO 1.6% 1.2% 32,160 0 52 531 16. 65919 PRIMERICA LIFE INS CO 1.6% 1.7% 32,075 0 3,951 33,156 17. 71153 HARTFORD LIFE AND ANNUITY INS CO 1.6% 1.5% 30,573 0 1,236 10,070 18. 64246 GUARDIAN LIFE INS CO OF AMERICA, THE 1.5% 1.7% 30,305 7,760 533 7,933 19. 65595 LINCOLN BENEFIT LIFE CO 1.5% 1.4% 28,968 1 1,896 21,066 20. 68136 PROTECTIVE LIFE INS CO 1.4% 1.5% 28,131 13 476 26,853 21. 69868 UNITED OF OMAHA LIFE INS CO 1.4% 1.4% 27,712 0 5,009 34,345 22. 62944 AXA EQUITABLE LIFE INS CO 1.4% 1.1% 26,860 <	11.	91596	NEW YORK LIFE INS AND ANNUITY CORP	2.2%	1.7%	43,217	0	467	8,324
14. 63177 FARMERS NEW WORLD LIFE INS CO 1.7% 1.9% 34,297 0 6,360 71,880 15. 70815 HARTFORD LIFE AND ACCIDENT INS CO 1.6% 1.2% 32,160 0 52 531 16. 65919 PRIMERICA LIFE INS CO 1.6% 1.7% 32,075 0 3,951 33,156 17. 71153 HARTFORD LIFE AND ANNUITY INS CO 1.6% 1.5% 30,573 0 1,236 10,070 18. 64246 GUARDIAN LIFE INS CO OF AMERICA, THE 1.5% 1.7% 30,305 7,760 533 7,933 19. 65595 LINCOLN BENEFIT LIFE CO 1.5% 1.4% 28,968 1 1,896 21,066 20. 68136 PROTECTIVE LIFE INS CO 1.4% 1.5% 28,131 13 476 26,853 21. 69868 UNITED OF OMAHA LIFE INS CO 1.4% 1.4% 27,712 0 5,009 34,345 22. 62944 AXA EQUITABLE LIFE INS CO 1.4% 1.3% 26,760 1,476 121 2,929 23. 80802 SUN LIFE ASSURANCE CO OF CANADA 1.4% 1.3% 26,760	12.	60488	AMERICAN GENERAL LIFE INS CO	1.8%	1.8%	34,423	553	1,327	38,166
15. 70815 HARTFORD LIFE AND ACCIDENT INS CO 1.6% 1.2% 32,160 0 52 531 16. 65919 PRIMERICA LIFE INS CO 1.6% 1.7% 32,075 0 3,951 33,156 17. 71153 HARTFORD LIFE AND ANNUITY INS CO 1.6% 1.5% 30,573 0 1,236 10,070 18. 64246 GUARDIAN LIFE INS CO OF AMERICA, THE 1.5% 1.7% 30,305 7,760 533 7,933 19. 65595 LINCOLN BENEFIT LIFE CO 1.5% 1.4% 28,968 1 1,896 21,066 20. 68136 PROTECTIVE LIFE INS CO 1.4% 1.5% 28,131 13 476 26,853 21. 69868 UNITED OF OMAHA LIFE INS CO 1.4% 1.5% 28,131 13 476 26,853 22. 62944 AXA EQUITABLE LIFE INS CO 1.4% 1.4% 27,712 0 5,009 34,345 23. 80802 SUN LIFE ASSURANCE CO OF CANADA 1.4% 1.3% 26,760 1,476 121 2,929 24. 67105 RELIASTAR LIFE INS CO 1.3% 1.4% 25,896 285	13.	65935	MASSACHUSETTS MUTUAL LIFE INS CO	1.8%	1.8%	34,336	16,474	596	22,298
16. 65919 PRIMERICA LIFE INS CO 1.6% 1.7% 32,075 0 3,951 33,156 17. 71153 HARTFORD LIFE AND ANNUITY INS CO 1.6% 1.5% 30,573 0 1,236 10,070 18. 64246 GUARDIAN LIFE INS CO OF AMERICA, THE 1.5% 1.7% 30,305 7,760 533 7,933 19. 65595 LINCOLN BENEFIT LIFE CO 1.5% 1.4% 28,968 1 1,896 21,066 20. 68136 PROTECTIVE LIFE INS CO 1.4% 1.5% 28,131 13 476 26,853 21. 69868 UNITED OF OMAHA LIFE INS CO 1.4% 1.4% 27,712 0 5,009 34,345 22. 62944 AXA EQUITABLE LIFE INS CO 1.4% 1.1% 26,890 3,888 535 11,705 23. 80802 SUN LIFE ASSURANCE CO OF CANADA 1.4% 1.3% 26,760 1,476 121 2,929 24. 67105 RELIASTAR LIFE INS CO 1.3% 1.4% 23,982 0 1,439 16,198 2	14.	63177	FARMERS NEW WORLD LIFE INS CO	1.7%	1.9%	34,297	0	6,360	71,880
17. 71153 HARTFORD LIFE AND ANNUITY INS CO 1.6% 1.5% 30,573 0 1,236 10,070 18. 64246 GUARDIAN LIFE INS CO OF AMERICA, THE 1.5% 1.7% 30,305 7,760 533 7,933 19. 65595 LINCOLN BENEFIT LIFE CO 1.5% 1.4% 28,968 1 1,896 21,066 20. 68136 PROTECTIVE LIFE INS CO 1.4% 1.5% 28,131 13 476 26,853 21. 69868 UNITED OF OMAHA LIFE INS CO 1.4% 1.4% 27,712 0 5,009 34,345 22. 62944 AXA EQUITABLE LIFE INS CO 1.4% 1.1% 26,890 3,888 535 11,705 23. 80802 SUN LIFE ASSURANCE CO OF CANADA 1.4% 1.3% 26,760 1,476 121 2,929 24. 67105 RELIASTAR LIFE INS CO 1.3% 1.4% 23,982 0 1,439 16,198 Current Year Top 25: 59.4% 1,165,153 183,960 60,364 819,033	15.	70815	HARTFORD LIFE AND ACCIDENT INS CO	1.6%	1.2%	32,160	0	52	531
18. 64246 GUARDIAN LIFE INS CO OF AMERICA, THE 1.5% 1.7% 30,305 7,760 533 7,933 19. 65595 LINCOLN BENEFIT LIFE CO 1.5% 1.4% 28,968 1 1,896 21,066 20. 68136 PROTECTIVE LIFE INS CO 1.4% 1.5% 28,131 13 476 26,853 21. 69868 UNITED OF OMAHA LIFE INS CO 1.4% 1.4% 27,712 0 5,009 34,345 22. 62944 AXA EQUITABLE LIFE INS CO 1.4% 1.1% 26,890 3,888 535 11,705 23. 80802 SUN LIFE ASSURANCE CO OF CANADA 1.4% 1.3% 26,760 1,476 121 2,929 24. 67105 RELIASTAR LIFE INS CO 1.3% 1.4% 23,982 0 1,439 16,198 25. 79227 PRUCO LIFE INS CO 1.2% 1.3% 23,982 0 1,439 16,198 Current Year Top 25: 59.4% 1,165,153 183,960 60,364 819,033	16.	65919	PRIMERICA LIFE INS CO	1.6%	1.7%	32,075	0	3,951	33,156
19. 65595 LINCOLN BENEFIT LIFE CO 1.5% 1.4% 28,968 1 1,896 21,066 20. 68136 PROTECTIVE LIFE INS CO 1.4% 1.5% 28,131 13 476 26,853 21. 69868 UNITED OF OMAHA LIFE INS CO 1.4% 1.4% 27,712 0 5,009 34,345 22. 62944 AXA EQUITABLE LIFE INS CO 1.4% 1.1% 26,890 3,888 535 11,705 23. 80802 SUN LIFE ASSURANCE CO OF CANADA 1.4% 1.3% 26,760 1,476 121 2,929 24. 67105 RELIASTAR LIFE INS CO 1.3% 1.4% 23,982 0 1,439 16,198 25. 79227 PRUCO LIFE INS CO 1.2% 1.3% 23,982 0 1,439 16,198 Current Year Top 25:	17.	71153	HARTFORD LIFE AND ANNUITY INS CO	1.6%	1.5%	30,573	0	1,236	10,070
20. 68136 PROTECTIVE LIFE INS CO 1.4% 1.5% 28,131 13 476 26,853 21. 69868 UNITED OF OMAHA LIFE INS CO 1.4% 1.4% 27,712 0 5,009 34,345 22. 62944 AXA EQUITABLE LIFE INS CO 1.4% 1.1% 26,890 3,888 535 11,705 23. 80802 SUN LIFE ASSURANCE CO OF CANADA 1.4% 1.3% 26,760 1,476 121 2,929 24. 67105 RELIASTAR LIFE INS CO 1.3% 1.4% 23,986 285 2,665 19,124 25. 79227 PRUCO LIFE INS CO 1.2% 1.3% 23,982 0 1,439 16,198 Current Year Top 25:	18.	64246	GUARDIAN LIFE INS CO OF AMERICA, THE	1.5%	1.7%	30,305	7,760	533	7,933
21. 69868 UNITED OF OMAHA LIFE INS CO 1.4% 1.4% 27,712 0 5,009 34,345 22. 62944 AXA EQUITABLE LIFE INS CO 1.4% 1.1% 26,890 3,888 535 11,705 23. 80802 SUN LIFE ASSURANCE CO OF CANADA 1.4% 1.3% 26,760 1,476 121 2,929 24. 67105 RELIASTAR LIFE INS CO 1.3% 1.4% 25,896 285 2,665 19,124 25. 79227 PRUCO LIFE INS CO 1.2% 1.3% 23,982 0 1,439 16,198 Current Year Top 25:	19.	65595	LINCOLN BENEFIT LIFE CO	1.5%	1.4%	28,968	1	1,896	21,066
22. 62944 AXA EQUITABLE LIFE INS CO 1.4% 1.1% 26,890 3,888 535 11,705 23. 80802 SUN LIFE ASSURANCE CO OF CANADA 1.4% 1.3% 26,760 1,476 121 2,929 24. 67105 RELIASTAR LIFE INS CO 1.3% 1.4% 25,896 285 2,665 19,124 25. 79227 PRUCO LIFE INS CO 1.2% 1.3% 23,982 0 1,439 16,198 Current Year Top 25:	20.	68136	PROTECTIVE LIFE INS CO	1.4%	1.5%	28,131	13	476	26,853
23. 80802 SUN LIFE ASSURANCE CO OF CANADA 1.4% 1.3% 26,760 1,476 121 2,929 24. 67105 RELIASTAR LIFE INS CO 1.3% 1.4% 25,896 285 2,665 19,124 25. 79227 PRUCO LIFE INS CO 1.2% 1.3% 23,982 0 1,439 16,198 Current Year Top 25:	21.	69868	UNITED OF OMAHA LIFE INS CO	1.4%	1.4%	27,712	0	5,009	34,345
24. 67105 RELIASTAR LIFE INS CO 1.3% 1.4% 25,896 285 2,665 19,124 25. 79227 PRUCO LIFE INS CO 1.2% 1.3% 23,982 0 1,439 16,198 Current Year Top 25:	22.	62944	AXA EQUITABLE LIFE INS CO	1.4%	1.1%	26,890	3,888	535	11,705
25. 79227 PRUCO LIFE INS CO 1.2% 1.3% 23,982 0 1,439 16,198 Current Year Top 25: 59.4% 1,165,153 183,960 60,364 819,033	23.	80802	SUN LIFE ASSURANCE CO OF CANADA	1.4%	1.3%	26,760	1,476	121	2,929
Current Year Top 25: 59.4% 1,165,153 183,960 60,364 819,033	24.	67105	RELIASTAR LIFE INS CO	1.3%	1.4%	25,896	285	2,665	19,124
	25.	79227	PRUCO LIFE INS CO	1.2%	1.3%	23,982	0	1,439	16,198
Total for Current Year: 426 Insurers 1,960,323 225,822 178,746 2,148,539			Current Year Top 25:	59.4%		1,165,153	183,960	60,364	819,033
			Total for Current Year: 426 Insurers			1,960,323	225,822	178,746	2,148,539

LIFE

Excludes Annuity Considerations, Deposit-Type Funds and Other Considerations

2040 Bardina (Tara Tara (Eira karana ka Braniana Muliu

CO = COMPANY CORP = CORPORATION INS = INSURANCE Company Names:

Note: Due to rounding, numbers may not produce the totals presented. Insurers Reporting may include insurers that did not have any written premiums but may have reported other activity such as Dividends Paid, Policies Issued and Number of Policies.

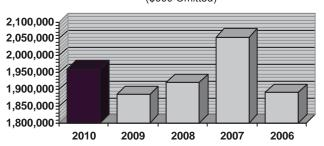
Prior Year: 429 Insurers



1,885,269

231,684

179,715 2,166,914



INSURERS THAT CEASED ARIZONA BUSINESS ACTIVITY

REVOCATIONS

INSURERS THAT HAD THEIR ARIZONA CERTIFICATE OF AUTHORITY REVOKED BY ORDER OF THE DIRECTOR DURING 2010

Insurer Name		NAIC #	Business Type	Date of Order
1. SOUTHWEST RISK ASSURANCE CO, INC.	AZ		CP	06/01/10

MERGERS

INSURERS THAT MERGED INTO AN INSURER AUTHORIZED IN ARIZONA DURING 2010

Name of Insurer that merged Merger Survivor Name	Domicile	NAIC #	Business Type	Effective Date
1. AVOMARK INS CO	IN	10792	PC	02/23/10
WEST AMERICAN INS CO	IN	44393		
2. CAPITAL MARKETS ASSURANCE CORP	NY	20877	CI	09/30/10
MBIA INS CORP	NY	12041		
3. CATHOLIC FAMILY LIFE INS	WI	56022	FB	04/01/10
CATHOLIC FINANCIAL LIFE	WI	56030		
4. CITIZEN'S ACCIDENT & HEALTH INS CO	AZ	85960	LR	07/01/10
PROTECTIVE LIFE INS CO	TN	68136		
5. COLOGNE REINSURANCE CO OF AMERICA	СТ	33197	PC	12/31/10
GENERAL REINSURANCE CORP	DE	22039		
6. CONSECO HEALTH INS CO	AZ	78174	LD	10/06/10
WASHINGTON NATIONAL INS CO	IN	70319		
7. CONSECO INS CO	IL	60682	LD	10/01/10
WASHINGTON NATIONAL INS CO	IN	70319	LD	10/01/10
8. EASTERN LIFE AND HEALTH INS CO	PA	62804	LD	06/21/10
SECURITY LIFE INS CO OF AMERICA	MN	68721	LD	00/21/10
9. LAWYERS TITLE INS CORP	NE	50024	TI	06/30/10
FIDELITY NATIONAL TITLE INS CO	CA	51586		00,00,10
10. NATIONWIDE LIFE AND ANNUITY CO OF AMERICA	DE	70750	LD	12/31/09
NATIONWIDE LIFE AND ANNUITY INS CO	OH	92657		
11. NATIONWIDE LIFE INS CO OF AMERICA	PA	68225	LD	12/31/09
NATIONWIDE LIFE INS CO	OH	66869		
12. NORTH STAR REINSURANCE CORP	DE	22047	PC	12/31/10
GENERAL REINSURANCE CORP	DE	22039		
13. REDLAND INS CO	PA	37303	PC	03/31/10
PRAETORIAN INS CO	PA	37257		
14. SECURITY UNION TITLE INS CO	CA	50857	ТІ	06/30/10
CHICAGO TITLE INS CO	NE	50229		
15. TICOR TITLE INS CO	CA	50067	TI	06/30/10
CHICAGO TITLE INS CO	NE	50229		
16. TICOR TITLE INS CO OF FLORIDA	NE	51535	TI	05/31/10
CHICAGO TITLE INS CO	NE	50229		
17. UNITED CAPITAL TITLE INS CO	CA	50041	TI	06/30/10
FIDELITY NATIONAL TITLE INS CO	CA	51586		00.00/10

WITHDRAWALS

INSURERS THAT VOLUNTARILY WITHDREW FROM ARIZONA AND INSURERS THAT MERGED INTO AN INSURER NOT AUTHORIZED IN ARIZONA DURING 2010

Insurer N	lame				Domicile	NAIC #	Business Type	Effective Date
1. 84 INDE	MNITY CO				AZ		CP	05/24/10
Company Names:	CO = COMPANY	CORP = CORPORATION	INS = INSURANCE	RRG = RISK RETENTION GROUP				

CUE = CUMPANY CORP = CORPORATION INS = INSURANCE RRG = RISK RETENTION GROUP CI = CASUALTY INSURER CP = CAPTIVE INSURER DI = DISABILITY INSURER P = FRATERNAL BENEFIT SOCIETY HC = HEALTH CARE SERVICE ORGANIZATION LD = LIFE AND DISABILITY INSURER LI = LIFE INSURER LIFE AND DISABILITY REINSURER MR = MECHANICAL REIMBURSEMENT REINSURER PC = PROPERTY AND CASUALTY INSURER PI = PROPERTY INSURER RG = RISK RETENTION GROUP TI = TITLE INSURER UR = UNAFFILIATED CREDIT LIFE AND DISABILITY REINSURER Business Types:

WITHDRAWALS DURING 2010 - (continued)

Insurer Name	Domicile	NAIC #	Business Type	Effective Date
2. AMERICAN PROFESSIONALS INS CO	IN	12084	PC	11/22/10
3. AMERICAN PROPERTY & LIABILITY INS CO	AZ		CP	08/30/10
4. AMHERST LIFE INS CO	AZ		UR	12/07/10
5. ARIZONA PROFESSIONAL INS CO.	AZ		CP	10/18/10
6. AUTO CLUB PROPERTY-CASUALTY INS CO	IA	11983	DI	12/09/10
7. BANKERS CAPITAL LIFE INS CO	AZ		UR	06/30/08
8. CAPTIVA ASSURANCE CO, INC.	AZ		CP	08/27/10
9. CST INS CO	AZ		CP	10/07/10
10. EDUCATORS LIFE INS CO OF AMERICA	AZ	75892	LR	09/20/10
11. ELDERCARE MUTUAL INS CO RRG	AZ	11816	RG	02/16/10
12. FARMERS ALLIANCE MUTUAL INS CO	KS	19194	PC	02/02/10
13. FINANCIAL ADVISORS ASSURANCE SELECT RRG	NV	12836	RG	04/21/10
14. FIRST AUTOMOTIVE INS RRG, INC.	HI	10619	RG	11/04/10
15. FIRST NATIONAL LIFE INS CO OF AMERICA	AL	63525	LD	03/11/04
16. GLOBAL SURETY & INS CO	NE	11304	PC	12/20/10
17. HEALTHY ALLIANCE LIFE INS CO	МО	78972	LD	03/24/10
18. HEARTLAND LLOYDS INS CO	TX	10590	PC	12/29/10
19. HERITAGE WARRANTY INS RRG, INC.	SC	11097	RG	12/29/10
20. KEY BANK LIFE INS, LTD.	AZ	85324	LR	12/20/10
21. LUMBER MUTUAL INS CO	MA	14435	PC	07/20/10
22. MAMSI LIFE AND HEALTH INS CO	MD	60321	LD	09/01/10
23. MEMBERSELECT INS CO	MI	21229	PC	12/09/10
24. MIDWEST INS GROUP, INC., A RRG	AZ	11999	RG	08/24/10
25. NATIONAL HEALTHCARE REINSURANCE CO	AZ	60080	LR	07/29/10
26. NETPROGEN INS CO, INC., A RRG	KY	13015	RG	01/20/10
27. PREFERRED CARE LIFE INS CO	AZ	60072	LR	05/07/10
28. PROVIDENT INS CO OF IDAHO, INC.	AZ		СР	12/15/10
29. SOUTHEAST FAMILY LIFE INS CO	AZ	89281	LR	12/28/10
30. TAPESTRY INS CORP	AZ		CP	05/11/10
31. WACHOVIA LIFE INS CO	AZ	72559	LR	12/20/10

RECEIVERSHIPS

INSURERS ORDERED TO LIQUIDATE DURING 2010

Insurer Name	Domicile	NAIC #	Business Type	Date of Order
1. IMERICA LIFE AND HEALTH INS CO	AR	63533	LD	05/03/10
2. IMPERIAL CASUALTY AND INDEMNITY CO	OK	11487	PC	05/12/10
3. INSURANCE CORP OF NEW YORK, THE	NY	18341	PC	03/04/10
4. NATIONAL STATES INS CO	MO	60593	LD	11/15/10
5. PEGASUS INS CO, INC.	OK	38474	PC	08/12/10

Company Names: Business Types:

CO = COMPANY CORP = CORPORATION INS = INSURANCE RRG = RISK RETENTION GROUP CI = CASUALTY INSURER CP = CAPTIVE INSURER DI = DISABILITY INSURER FB = FRATERNAL BENEFIT SOCIETY HC = HEALTH CARE SERVICE ORGANIZATION LD = LIFE AND DISABILITY INSURER LI = LIFE INSURER LR = LIFE AND DISABILITY REINSURER MR = MECHANICAL REIMBURSEMENT REINSURER PC = PROPERTY AND CASUALTY INSURER PI = PROPERTY INSURER RG = RISK RETENTION GROUP TI = TITLE INSURER UR = UNAFFILIATED CREDIT LIFE AND DISABILITY REINSURER

RECEIVERSHIP ACTIVITY

2010 RECEIVERSHIP ACTIVITY

ARIZONA COMPANIES IN LIQUIDATION AS OF DECEMBER 31, 2010

COMPANY NAME	DATE OF RECEIVERSHIP	NAIC #
PREMIER HEALTHCARE OF ARIZONA, INC.	11/16/1999	95053
TRANSURANCE RISK RETENTION GROUP, INC.	1/9/2009	11815
THUREUS INSURANCE GROUP, INC.	12/30/2009	3273
ASTRAEA RISK RETENTION GROUP, INC.	12/30/2009	10137

FOREIGN COMPANIES IN ANCILLARY RECEIVERSHIP AS OF DECEMBER 31, 2010

COMPANY NAME	DATE OF RECEIVERSHIP	NAIC #
RELIANCE INSURANCE COMPANY	3/14/02	24457

QUALIFIED SURPLUS LINES INSURERS

QUALIFIED SURPLUS LINES INSURERS

AS OF DECEMBER 31, 2010

Listed below are those non-admitted insurers for which a sponsoring Surplus Lines Broker has filed documents required to qualify the insurer to transact surplus lines insurance in Arizona as of December 31, 2010. The Director of the Arizona Department of Insurance is not required to determine the actual financial condition or claims practices of non-admitted insurers. A Surplus Lines Broker shall not place business with an insurer that is not on this list. Surplus lines insurers may provide only coverages that are recognized surplus lines pursuant to A.R.S. § 20-409 or those that cannot be procured on the admitted market after diligent effort. Insurers are added to and removed from the list during the year. For a current listing, please visit the Department's Web Site at http://www.azinsurance.gov/.

	NAME OF UNAUTHORIZED INSURER	ARIZONA PREMIUMS	
1.	ACCEPTANCE INDEMNITY INS CO	2,239,999	
2.	ACE EUROPEAN GROUP LIMITED	150,588	
3.	ACE SEGUROS, S.A.	0	
4.	ADMIRAL INS CO	6,667,627	
5.	ADRIATIC INS CO	(32,761)	
6.	AIX SPECIALTY INS CO	317,754	
7.	ALLIANZ GLOBAL CORPORATE & SPECIALTY (FRANCE)	(2,074)	
8.	ALLIANZ GLOBAL CORPORATE & SPECIALTY AG	76,190	
9.	ALLIED WORLD ASSURANCE CO (U.S.) INC.	1,538,968	
10.	ALTERRA EXCESS & SURPLUS INS CO	1,491,957	
11.	AMERICAN EMPIRE SURPLUS LINES INS CO	172,691	
12.	AMERICAN MODERN SURPLUS LINES INS CO	971,751	
13.	AMERICAN SAFETY INDEMNITY CO	2,108,560	
14.	AMERICAN WESTERN HOME INS CO	260,612	
15.	AMTRUST INTERNATIONAL UNDERWRITERS, LTD.	0	
16.	APPALACHIAN INS CO	0	
17.	ARCH EXCESS & SURPLUS INS CO	455	
18.	ARCH SPECIALTY INS CO	3,219,555	
19.	ARIEL REINSURANCE CO, LTD.	37,512	
20.	ASPEN INS UK LIMITED	1,435,208	
21.	ASPEN SPECIALTY INS CO	3,140,200	
22.	ASSOCIATED ELECTRIC & GAS INS SERVICES, LIMITED (AEGIS)	5,527,898	
23.	ASSOCIATED INTERNATIONAL INS CO	(5,638,047)	
24.	ATLANTIC CASUALTY INS CO	361,629	
25.	AVIVA INTERNATIONAL INS LIMITED	350	
26.	AXA CORPORATE SOLUTIONS ASSURANCE	169,347	
27.	AXIS SPECIALTY EUROPE LIMITED	194,637	
28.	AXIS SURPLUS INS CO	4,216,809	
29.	BERKLEY REGIONAL SPECIALTY INS CO	77,925	
30.	BERKSHIRE HATHAWAY INTERNATIONAL INS LIMITED	106,327	
31.	BRITISH AVIATION INS CO LIMITED, THE	0	
32.	BURLINGTON INS CO, THE	2,019,903	
33.	CANAL INDEMNITY CO	650	
34.	CAPITOL SPECIALTY INS CORP.	518,737	
35.	CATLIN INS CO (UK) LIMITED	54,980	

	NAME OF UNAUTHORIZED INSURER	ARIZONA PREMIUMS
36.	CATLIN SPECIALTY INS CO	3,504,209
37.	CHARTIS SELECT INS CO	83,071
38.	CHARTIS SPECIALTY INS CO	5,122,128
39.	CHUBB CUSTOM INS CO	4,476,704
40.	CINCINNATI SPECIALTY UNDERWRITERS INS CO., THE	737,125
41.	COLONY INS CO	5,694,991
42.	COLONY NATIONAL INS CO	413,633
43.	COLUMBIA CASUALTY CO	8,099,791
44.	COMMONWEALTH INS CO	379,512
45.	COMPANION SPECIALTY INS CO	1,794,258
46.	DARWIN SELECT INS CO	7,752,654
47.	DISCOVER SPECIALTY INS CO	0
48.	EMPIRE INDEMNITY INS CO	855,316
49.	ENDURANCE AMERICAN SPECIALTY INS CO	2,371,127
50.	ENDURANCE SPECIALTY INS LTD	0
51.	ENERGY INS MUTUAL LIMTED	1,160,634
52.	ESSEX INS CO	2,976,783
53.	EVANSTON INS CO	5,714,700
54.	EVEREST INDEMNITY INS CO	1,732,122
55.	EXECUTIVE RISK SPECIALTY INS CO	21,590
56.	FIREMAN'S FUND INS CO OF OHIO	855,008
57.	FIRST MERCURY INS CO	9,811,556
58.	FIRST SPECIALTY INS CORP	1,646,927
59.	GARD MARINE & ENERGY LIMITED	0
60.	GEMINI INS CO	2,702,270
61.	GENERAL STAR INDEMNITY CO	2,013,955
62.	GENERALI, ASSICURAZIONI GENERALI, S.P.A.	0
63.	GENESIS INDEMNITY INS CO	114
64.	GEOVERA SPECIALTY INS CO	3,460
65.	GLENCOE INS LTD.	0
66.	GOTHAM INS CO	436,437
67.	GREAT AMERICAN E&S INS CO	1,815,869
68.	GREAT AMERICAN FIDELITY INS CO	15,320
69.	GREAT AMERICAN PROTECTION INS CO	13,400
70.	GREAT DIVIDE INS CO	2,256,852
71.	GREAT LAKES REINSURANCE (UK) PLC	3,685,994
72.	GUILFORD INS CO	0
73.	GULF UNDERWRITERS INS CO	0
74.	HCC SPECIALTY INS CO	93,909
75.	HEALTH CARE INDEMNITY, INC.	0
76.	HEDDINGTON INS (UK) LIMITED	0
77.	HISCOX SPECIALTY INS CO INC.	26,890

	NAME OF UNAUTHORIZED INSURER	ARIZONA PREMIUMS
78.	HOMELAND INS CO OF NEW YORK	2,395,983
79.	HOUSTON CASUALTY CO	2,536,460
80.	HUDSON SPECIALTY INS CO	2,042,396
81.	ILLINOIS EMCASCO INS CO	52,698
82.	ILLINOIS UNION INS CO	2,090,247
83.	INDIAN HARBOR INS CO	4,172,439
84.	INFRASSURE LTD.	408,518
85.	INTERNATIONAL INS CO OF HANNOVER LIMITED	520,490
86.	INTERSTATE FIRE & CASUALTY CO	3,740,843
87.	IRONSHORE INDEMNITY INC.	5,110,137
88.	JAMES RIVER INS CO	2,756,279
89.	KINSALE INS CO	315,734
90.	LANCASHIRE INS CO (UK) LIMITED	133,783
91.	LANCASHIRE INS CO LIMITED	(1,072,846)
92.	LANDMARK AMERICAN INS CO	4,570,647
93.	LANTANA INS LTD.	745,439
94.	LEXINGTON INS CO	79,181,832
95.	LIBERTY MUTUAL INS EUROPE LIMITED	299,103
96.	LIBERTY SURPLUS INS CORP	2,419,699
97.	LLOYD'S OF LONDON SYNDICATES *	52,366,057
98.	LONDON & EDINBURGH INS CO LIMITED	0
99.	MAIDEN SPECIALTY INS CO	893,092
100.	MAPFRE GLOBAL RISKS, COMPAÑIA INTERNACIONAL DE SEGUROS Y REASEGUROS, S.A.	37,055
101.	MARINE INS CO LIMITED, THE	12,558
102.	MARKEL INTERNATIONAL INS CO LIMITED	280,273
103.	MAXUM INDEMNITY CO	941,346
104.	MITSUI SUMITOMO INS CO (EUROPE) LTD.	55,763
105.	MONTPELIER US INS CO	589,276
106.	MOUNT VERNON FIRE INS CO	1,495,117
107.	MT. HAWLEY INS CO	962,678
108.	NATIONAL FIRE & MARINE INS CO	2,552,592
109.	NAVIGATORS SPECIALTY INS CO	1,745,228
110.	NAXOS INS CO	187,730
111.	NEVADA CAPITAL INS CO	141,033
112.	NOETIC SPECIALTY INS CO	164,916
113.	NORTH AMERICAN CAPACITY INS CO	988,769
114.	NORTH LIGHT SPECIALTY INS CO	1,844
115.	NORTH POINTE CASUALTY INS CO	0
116.	NORTHFIELD INS CO	446,169
117.	NUTMEG INS CO	2,060
118.	OCEAN MARINE INS CO LIMITED, THE	0
119.	OLD REPUBLIC UNION INS CO	0

120	OMEGA US INS, INC.	ARIZONA PREMIUMS 56,172
_	PACIFIC INS CO, LTD.	55,148
	PARTNERRE IRELAND INS LIMITED	0
	PENN-STAR INS CO	239,692
_	PHILADELPHIA INS CO	1,002,830
	PHYSICIANS INS A MUTUAL CO	107,717
	PRIME INS CO	419,155
	PRINCETON EXCESS AND SURPLUS LINES INS CO, THE	1,668,331
	PROASSURANCE SPECIALTY INS CO, INC.	500,967
	PROFESSIONAL UNDERWRITERS LIABILITY INS CO.	823,112
130.	PROTECTIVE SPECIALTY INS CO	8,706
131.	QBE INS (EUROPE) LIMITED	1,818,832
	QBE SPECIALTY INS CO	2,386,963
	SAFECO SURPLUS LINES INS CO	36,861
134.	SAVERS PROPERTY AND CASUALTY INS CO.	770,412
135.	SCOR UK CO LIMITED	0
	SCOTTSDALE INDEMNITY CO	13,600,989
137.	SIRIUS INTERNATIONAL INS CORP	51,495
138.	SOUTHERN VANGUARD INS CO	11,155
139.	ST. PAUL SURPLUS LINES INS CO	151,106
140.	STARR SURPLUS LINES INS CO	677,867
141.	STEADFAST INS CO	12,748,106
142.	SUNDERLAND MARINE MUTUAL INS CO, LTD.	0
143.	SWISS RE INTERNATIONAL SE	4,119,078
144.	SWISS RE SPECIALTY INS (UK) LIMITED	77,360
145.	TOKIO MARINE EUROPE INS LIMITED	103,180
146.	TORUS INS (UK) LIMITED	26,450
147.	TORUS SPECIALTY INS CO	579,415
148.	TRAVELERS EXCESS AND SURPLUS LINES CO	390,545
149.	TT CLUB MUTUAL INS LIMITED	531
150.	TUDOR INS CO	802,290
151.	UNITED NATIONAL INS CO	1,354,418
152.	UNITED SPECIALTY INS CO	2,917,509
153.	USF INS CO	2,171,664
154.	VALIANT SPECIALTY INS CO	77,243
155.	WESTCHESTER SURPLUS LINES INS CO	3,661,937
156.	WESTERN WORLD INS CO	829,824
157.	WIND RIVER REINSURANCE CO, LTD.	0
158.	XL SELECT INS CO	1,237,459

NAME OF UNAUTHORIZED INSURER

ARIZONA PREMIUMS

* FOOTNOTES: Item 97. Lloyd's of London Syndicates

Syndicate Numbers: 33, 318, 382, 435, 457, 510, 557 (5), 566 [Incidental to #2999] (3), 570, 609, 623, 727, 780, 807, 958, 1007 [2006 year only] (2), 1036 [Incidental to #2999] (3), 1084, 1110, 1176, 1183, 1200, 1206, 1209, 1218, 1221, 1225, 1243 [2004 year only] (1), 1274, 1301, 1318, 1400, 1414, 1458 (4), 1861, 1880, 1882 added eff. 07/01/10, 1886 [Incidental to #2999] (3), 1910, 1919, 1955, 1967 (4), 1969, 2000 [Incidental to #2999] (3), 2001, 2003, 2007, 2010, 2012, 2112 (5), 2121, 2232 added eff. 10/01/10, 2243, 2468, 2488, 2623, 2791, 2987, 3000, 3010, 3210, 3334 added eff. 10/01/10, 3623, 3624, 4000, 4020, 4040 (5), 4141, 4242, 4444, 4472, 4711, 5000, 5151, 5555 [Incidental to #2999] (3), 5820. Footnotes:

(1)These syndicates are listed for their 2004 underwriting year of account only. The NAIC understands that binding authorities may be extended into 2010 for the 2004 year of account. The NAIC further understands that the U.S. Situs Trust Deeds - Surplus Lines for these 2004 syndicates will continue to protect any such business written for the account of the 2004 syndicates.

(2)These Lloyd's Syndicates are listed for their 2006 underwriting year of account only. The NAIC understands that binding authorities may have been issued by the 2006 syndicates during 2006, and that under the terms of such binding authorities, U.S. business may continue to be written during part of 2010 for the account of the 2006 syndicates. The NAIC further understands that the U.S. Situs Trust Deeds - Surplus Lines for these 2006 syndicates will continue to protect any such business written for the account of the 2006 syndicates.

(3)Incidental syndicates have the same constitution as a parent syndicate. These syndicates maintain trust funds in their own right.

(4) These Lloyd's syndicates are admitted to the Listing for business incepting on June 1, 2009.

(5) These Lloyd's syndicates are admitted to the Listing for business incepting on Julie 1, 2009.
(5) These Lloyd's Syndicates are listed for their 2009 underwriting year of account only. The NAIC understands that binding authorities may have been issued by the 2009 syndicates during 2009, and that under the terms of such binding authorities, U.S. business may continue to be written during part of 2010 for the account of the 2009 syndicates. The NAIC further understands that the U.S. Situs Trust Deeds - Surplus Lines for these 2009 syndicates will continue to protect any such business written for the account of the 2009 syndicates.

SUMMARY OF SURPLUS LINES BUSINESS

2010 Premiums Written

(\$000 Omitted)

SURPLUS LINES BUSINESS DESCRIPTION	PREMIUMS WRITTEN
1. GENERAL LIABILITY (GL)	154,733
2. PROFESSIONAL LIABILITY/MALPRACTICE (PL)	81,557
3. FIRE AND ALLIED LINES (FA)	88,440
4. AUTOMOBILE PHYSICAL DAMAGE (AP)	3,201
5. AUTOMOBILE LIABILITY (AL)	(4,578)
6. PRODUCTS (PROD)	5,498
7. INLAND MARINE (IM)	3,303
8. ACCIDENT & HEALTH (AH)	(292)
9. MISCELLANEOUS AND SPECIALTY LINES (MS)	2,729
10. AVIATION LIABILITY (AVL)	10,499
11. AIRCRAFT PHYSICAL DAMAGE (AVPD)	187
Current Year Total:	345,277

Note: Due to rounding, numbers may not produce the totals presented.